100 ADMIRAL		СОМ		COL / COMBO FABRIC		OVERALL DIMENSIONS		
	FRAME FINISH	PRICE \$	YDS	PRICE \$	SF		IN	CM
XOX				2.25 \$830 40.5		HEIGHT	40	102
	Any Standard Wood Finish	\$770	2.25		DEPTH	23	58	
CUD of	Ariy Standard Wood Firiish	\$770	2.23		40.5	WIDTH	18	46
						WEIGHT	28 lbs	
1 1		Note:	-L			PACK	1	

101 CARTER		CC	M	COL/COM	BO FABRIC	OVERA	LL DIMENSIO	NS
	FRAME FINISH	PRICE \$	YDS	PRICE \$	SF		IN	CM
				25 \$830 40.5		HEIGHT	38.5	98
No. of Contract of	Any Standard Wood Finish	\$770	2.25		DEPTH	25.5	65	
	Ally Standard Wood Fillish	\$770	2.23	φοσο	40.5	DEPTH 25.5 WIDTH 18	46	
rr						WEIGHT	28 lbs	
' 1	Note:					PACK	1	

106 WINDSOR LOU	NGE	CC	M	COL / COM	BO FABRIC	OVERA	LL DIMENSIO	NS
	FRAME FINISH	PRICE \$	YDS	PRICE \$	SF		IN	CM
						HEIGHT	28	71
	Any Standard Wood Finish	0000	2.5	¢1,000	62	DEPTH WIDTH ARM	26.5	67
	Any Standard Wood Finish \$990 3.5 \$1,090 63	WIDTH	27	69				
		ļ				ARM		64
		Note:				WEIGHT	45 lbs	
						PACK	1	

109 VIVA STACK			OVERA	LL DIMENSIO	NS
	SHELL FINISH	PRICE \$		IN	CM
	P01 Natural	\$490	HEIGHT	10 31.5 19 18 15 lbs 3 6	80
10.3	FOINAtural	φ 490	DEPTH		48
	Any Standard Wood Finish	\$550	WIDTH	IN 7 31.5 1 19 1 18 T 15 lbs 3	46
	Any Standard Wood Fillish	\$330 	WEIGHT	15 lbs	
	Note:		PACK	1N 31.5 19 18 15 lbs 3	
1	Metal: P77 Polished Custom laminate & veneer shells avai		STACKS	6	
*	See #1109 for match				

110 WASHINGTON	LOUNGE	CC	M	COL / COMBO FABRIC OVERALL DIME			LL DIMENSIO	NS
	FRAME FINISH	PRICE \$	YDS	PRICE \$	SF		IN	CM
						HEIGHT	33	84
	Any Standard Wood Finish	¢1 220	2	¢1 320	54	DEPTH	29	74
	Ariy Standard Wood Firiisii	Any Standard Wood Finish \$1,230 3 \$1,320 54 WIDTH	WIDTH	26	66			
						ARM	27	69
		Note:				WEIGHT	45 lbs	
						PACK	1	

111 NOVA LOUNGE		CC	OM COL / COMBO FABRIC		BO FABRIC	OVERA	LL DIMENSIC	NS
	FRAME FINISH	PRICE \$	YDS	PRICE \$	SF		IN	CM
						HEIGHT	31.5	80
	Any Standard Wood Finish	\$1,390	4.5	\$1,540	81	DEPTH	28	71
	Any Standard Wood Finish	ψ1,390	4.5	ψ1,540	01	WIDTH	31.5	62
						ARM		65
1 1	1	Note:				WEIGHT	45 lbs	
•						PACK	1	

113G GRAMERCY GRAND		СОМ		COL / COMBO FABRIC		OVERALL DIMENSIONS		NS
	BACK OPTIONS	PRICE \$	YDS	PRICE \$	SF		IN	CM
				\$920 45		HEIGHT	33	84
	113G-UB	\$820	2.5		45	DEPTH	25	64
	(upholstered inside & outside back)	φοΖυ	2.5		WIDTH	23	58	
		WEIGHT	30 lbs					
ГШ		Note:				PACK	1	
, , ,		Vood: Any standard wood finish.						
•	•	See #1114 for match	ning stool.					

114 GRAMERCY		CC	OM	COL / COM	BO FABRIC	OVERA	LL DIMENSIO	NS
	BACK OPTIONS	PRICE \$	YDS	PRICE \$	SF		IN	CM
						HEIGHT	30	76
	114-UB	\$820	2 \$920	36	DEPTH	23	58	
	(upholstered inside & outside back)	φο20	2	2 \$920	30	WIDTH	20	51
						WEIGHT	30 lbs	
		Note:				PACK	1	
		ood: Any standard						
		See #1114 for matcl	ning stool.					

115G GRAMERCY	ARM GRAND	CC	DM	COL / COMBO FABRIC		OVERA	LL DIMENSIO	NS
	FRAME FINISH	PRICE \$	YDS	PRICE \$	SF		IN	CM
						HEIGHT	32	81
	Any Standard Wood Finish	\$890	2.5	\$990	45	DEPTH	25	64
	Any Standard Wood Finish	φοθο	2.5	φθθΟ	45	WIDTH	23.5	60
						ARM	25.5	65
		Note:				WEIGHT	35 lbs	
	See	#1114 for matching	armless stool.			PACK	1	

118 KENSINGTON		CC	COM COL / COMBO FABRIC		BO FABRIC	OVERALL DIMENSIONS		
	FRAME FINISH	PRICE \$	YDS	PRICE \$	SF		IN	CM
						HEIGHT	34.5	88
	Any Standard Wood Finish	\$630	2	\$690 36	DEPTH	21	53	
	Any Standard Wood Finish	φ030			30	WIDTH	18	46
						WEIGHT	22 lbs	
' \		Note:				PACK	2	
. 1		See #1118 for match	ning stool.			STACKS	4	

121 BALLROOM ST	ACK	CC	M	C	OL	OVERA	LL DIMENSIO	NS
1	FRAME FINISH	PRICE \$	YDS	PRICE \$	SF		IN	CM
						HEIGHT	36.5	93
	Any Standard Powder Coat Finish	\$290	0.75(2)	\$310 13.5(2)	DEPTH	18.5	47	
Munuma	Any Standard Fowder Coat Finish	φ290	0.75(2)		13.3(2)	WIDTH	18	46
HAH						WEIGHT	36.5 18.5	
		Note:			PACK	2		
•			an under-seat ganging device. r dolly available, price upon request.				5	

124 JOJO		CC	OM	COL / COM	BO FABRIC	OVERA	LL DIMENSIC	NS
	DESCRIPTION	PRICE \$	YDS	PRICE \$	SF		IN	CM
						HEIGHT	18	46
	Fully Upholstered	\$410	2	\$440 36	DEPTH	16	41	
	Fully Opholstered	Φ410	2	Φ440	30	WIDTH	16	41
						WEIGHT	25 lbs	
	Add \$100 for	Note: casters (increases	overall beight by 1.5		PACK	2		
		sizes available; pric)). 				

125 LUCA		CC	M	COL/COM	BO FABRIC	OVERALL DIMENSIONS		
	DESCRIPTION	PRICE \$	YDS	PRICE \$	SF		IN	CM
						HEIGHT	19	48
	Fully I Inholatored	\$650	2	\$690	36	DEPTH	16	41
	Fully Upholstered	Φ030	2	2090	30	WIDTH	16	41
						WEIGHT	19 16	
-		Note: Base finish: P60 Sat		+		PACK	1	
0.775		sizes available; pric						

140 INDIGO		CC	M	COL/COM	BO FABRIC	OVERA	NS	
	FRAME FINISH	PRICE \$	YDS	PRICE \$	SF		IN	CM
						HEIGHT	34.5	88
	Any Standard Wood Finish	\$620	1.5	\$690	27	DEPTH	34.5 21 18	53
	Any Standard Wood Finish	φ020	1.5	\$090	21	WIDTH		46
7						WEIGHT	24 lbs	
1 1		Note:				PACK	2	
' '		See #1140 for match	ning stool.			STACKS	5	

144 DALLAS STACI	K	CC	OM	COL / COM	BO FABRIC	OVERA	LL DIMENSIO	NS			
	FRAME FINISH	PRICE \$	YDS	PRICE \$	SF		IN	CM			
				į					HEIGHT	33	84
	Any Standard Wood Finish	\$500	2	\$640	36	DEPTH	20	51			
	Ally Standard Wood Fillish	Standard Wood Finish \$590 2 \$640 36	19	48							
						WEIGHT	26 lbs				
1 1		Note:				PACK	2				
ı						STACKS	5				

145 VIENNA		WOOD SEAT (WS)	COM SEAT	PAD (USP)	OVERAL	L DIMENSIC	DNS
	FRAME FINISH	PRICE \$	PRICE \$	YDS		IN (
	*Pre-Finished: P41	\$370	\$400	0.75/2)	HEIGHT	31	79
	Fie-Fillistied, F41	\$370	Φ400	0.75(2)	HEIGHT DEPTH WIDTH	20	51
	Any Ctandard Wood Finish	\$430	\$450	0.75(2) HEIGHT 31 DEPTH 20	44		
1441	Any Standard Wood Finish	\$430	\$450	0.75(2)	IN		
1 1 1	*D-	Note:	+		PACK		
'		e-Finished options: P41 Autumn. /S) pictured. See #1145 for matching st	ool.				

147 RENDEZVOUS		CC	OM	COL / COME	BO FABRIC	OVERA	LL DIMENSIC	NS
	FRAME FINISH	PRICE \$	YDS	PRICE \$	SF		IN	CM
	Any Standard Powder Coat Finish	\$970	2.5	\$1,070	45	HEIGHT	18	46
	Any Standard Fowder Coat Finish	φ970	2.5	\$1,070	43	DEPTH	36	91
	P77 Polished Chrome	\$980	2.5	\$1,080	45	WIDTH	36	91
	F// Folished Chlome	φ900	2.5	\$1,000	45	WEIGHT	45 lbs	
	P60 Satin Chrome	\$990	2.5	\$1,090	45	PACK	1	
	Foo Sauli Chiome	φ990	2.5	\$1,090	45			
		Note:						
	Custom	sizes available; pric	ing upon request.					

148 ARMADA		CC	DM	COL/COM	BO FABRIC	OVERALL DIMENSIONS		
	FRAME FINISH	PRICE \$	YDS	PRICE \$	SF		IN	CM
						HEIGHT	18	46
Any Standard Wood Finish \$990 3 \$1,120 54 DEPTH WIDTH	Any Standard Wood Finish	0002	2	¢1 120	54	DEPTH	36	91
	36	91						
						WEIGHT	45 lbs	
		Note:				PACK	1	
	Custom	sizes available; pric	ing upon request.					

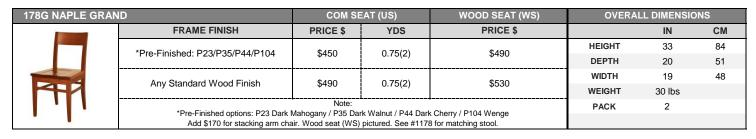
153 ROBERTO		CC	OM .	COL / COM	BO FABRIC	O FABRIC OVERALL DIMEN		
	FRAME FINISH	PRICE \$	YDS	PRICE \$	SF		IN	CM
						HEIGHT	41	104
	Any Standard Wood Finish	\$870	2	\$950	36	DEPTH	23	58
M	Any Standard Wood Finish	φο/ 0	2	\$950	30	WIDTH	20.5	52
						WEIGHT	26 lbs	
1 1 1	1	Note:				PACK 1		
	Add \$50 for U	-Brace (recommend	ed for commercial u	se).				

154 ROBERTO ARM	Л	CC	OM .	COL / COMBO FABRIC		OVERA	OVERALL DIMENSIONS		
	FRAME FINISH	PRICE \$	YDS	PRICE \$	SF		IN	CM	
						HEIGHT	41.5	105	
	Any Standard Wood Finish	\$1.030	2	\$1.110	36	DEPTH	24.5	62	
	Any Standard Wood Finish	ψ1,030	2	Ψί,τιο	30	WIDTH	24.5 23.5 27	60	
						ARM		69	
1 11	111	Note:				WEIGHT	32 lbs		
•	Add \$50 for U	-Brace (recommend	ed for commercial u	se).		PACK	1		

161 ROBIE STACK		Co	MC	COL / COME	BO FABRIC	OVERA	LL DIMENSIC	NS
	SEAT & BACK OPTIONS	PRICE \$	YDS	PRICE \$	SF		IN	CM
	161-VS / VB	\$450				HEIGHT	33	84
11111	(veneer seat / veneer back)	Ψ-50	i i	İ		DEPTH	33 21 18 20 lbs 2 6	53
2000	161-UPH	\$500	1	\$520	18	WIDTH	18	46
· · · · ·	(fully upholstered)	Ψ300	<u> </u>	Ψ320	10	WEIGHT	## 18	
	161-USP / VB	\$500	0.75(2)	\$520	13.5(2)	PACK	2	
	(uph seat pad / veneer back)	Ψ500	0.75(2)	ΨΟΖΟ	10.0(2)	STACKS	6	
1 1	161-USP / UBP (uph seat pad / uph back pad)	\$550	0.5	\$570	9		33 21 18 20 lbs 2 6 nish options: Add Add Add	
					A	dditional metal fin	33 21 18 20 lbs 2 6 nish options: Add Add	
		Note:		Ī	P77 Polish	ned Chrome	HEIGHT 33 84 DEPTH 21 53 WIDTH 18 46 WEIGHT 20 lbs PACK 2 STACKS 6 Onal metal finish options: hrome	
	Wood: Any standard wood finish Custom laminate & veneer shells available; pricing up				P60 Sati	n Chrome	Add	\$40
	#1161 for			,,,,,,,,,,,,,,,,,,,,,,,,,,,,,,,,,,,,,,,	P70 Sa	tin Brass	Add	\$60
				Ī	P75 Anti	que Brass	IN 33 21 18 20 lbs 2 6 inish options: Add 3 Add 3	\$90

173 VOODOO LOU	NGE	CO	М	COL / COME	BO FABRIC	OVERA	RALL DIMENSIONS	
	BACK OPTIONS	PRICE \$	YDS	PRICE \$	SF		IN	CM
	173-UB	\$1.190	3	\$1.340	54	HEIGHT	29.5	75
	(upholstered inside & outside back)	ψ1,190		ψ1,540	54	DEPTH	25	64
	173-OVM	\$1.350	2.25	\$1.500	40.5		29	74
	(maple veneer outside back)	ψ1,550	2.23	ψ1,500	40.5	ARM	27	69
	173-OVS	\$1.490	2.25	\$1.640	40.5	WEIGHT	45 lbs	
, ,	(safari veneer outside back)	Ψ1,490	2.23	\$1,040	40.5	PACK	25 29 27	
•	Standard with woo	Note: d legs (WLG). Wood	· Any standard wo	nd finish				
	Custom vene	er options available; ed inside & outside b	pricing upon reque	est.				

174 VOODOO LOUI	NGE	CC	OM	COL / COM	BO FABRIC	OVERA	RALL DIMENSIONS		
	BACK OPTIONS	PRICE \$	YDS	PRICE \$	SF		IN	CM	
	174-UB	\$1.690	2	\$1.840	54	HEIGHT	29.5	75	
	(upholstered inside & outside back)	\$1,090	3	φ1,040	54	DEPTH	IN	64	
	174-OVM	\$1.690	2.25	\$1.840	40.5	WIDTH	29.5 25 29 27	74	
	(maple veneer outside back)	Ψ1,090	2.20	Ψ1,040	40.5	ARM	27	69	
	174-OVS	\$1.790	2.25	\$1.940	40.5	WEIGHT	25 29 27		
	(safari veneer outside back)	, ,	2.20	ψ1,940	40.5	PACK	1		
			vood finish. n Chrome. Add \$70		ed.				



182 MIKADO		CC	OM	COL / COMI	BO FABRIC	RIC OVERALL DIMENSI		
	FRAME FINISH	PRICE \$	YDS	PRICE \$	SF		IN	CM
	P77 Polished Chrome	\$960	2.5	\$1,060	45	HEIGHT	18	46
	P60 Satin Chrome	\$970	2.5	\$1,070	45	DEPTH	25.5	65
	P70 Satin Brass	\$990	2.5	\$1,090	45	WIDTH	49.5	126
	P75 Antique Brass	\$1,020	2.5	\$1,120	45	WEIGHT	45 lbs	
		Note:				PACK	1	
	Custom	Custom sizes available; pricing upon request.						

194 UTOPIA LOUNG	GE .		FRAME FINISH		COM	OVERALL DIMENSIONS		
	BASE OPTIONS	WOOD	POWDER	P77	YDS		IN	CM
	194-TMLG		\$970	\$990	2.5	HEIGHT	29.5	75
	(tapered metal legs)		φ970	φοου	2.5	DEPTH	24.5	62
	194-TWLG	\$1.090	2.5	WIDTH	27	69		
	(tapered wood legs)	* /	Ĭ -		2.5	SEAT	16.5	42
	Standard with double	stitching upholstery	. Zia zaa stitch is sp	ecial order.		ARM	25	64
	Add \$150 for ferrules, eligible strictly	Add \$150 for ferrules, eligible strictly on tapered wood legs(TWLG), available in P70 satin brass only.						
17		required for appro ered wood leas (TW	val prior to produc /LG) pictured.	PACK	1			

195 UTOPIA ARM			FRAME FINISH		COM	OVERA	LL DIMENSIO	NS
	BASE OPTIONS	WOOD	POWDER	P77	YDS		IN	CM
	195-SMLG (straight metal legs)		\$750	\$780	2	HEIGHT	HEIGHT 30.5 DEPTH 22 WIDTH 24 ARM 24 HEIGHT-DKB 28.5-32.5 DEPTH-DKB 27 WIDTH-DKB 27 ARM-DKB 24.5-28.5 SEAT-DKB 18.5-22.5 IEIGHT-ADKB 31-38 DEPTH-ADKB 27 WIDTH-ADKB 27 ARM-ADKB 27 ARM-ADKB 27 ARM-ADKB 27	77
	195-TMLG (tapered metal legs)		\$770	\$800	2	DEPTH	22	56
	195-TWLG (tapered wood legs)	\$890			2	WIDTH	24	61
	195-SB (sled base)		\$810	\$840	2	ARM	24	61
	195-PED (pedestal base)			\$960	2	HEIGHT-DKB	28.5-32.5	72-83
	195-PLGB (beech plywood legs)	\$890			2	DEPTH-DKB	27	69
	195-PLGW (walnut plywood legs)	\$930			2	WIDTH-DKB	27	69
	195-DKB (desk base)			\$850	2	ARM-DKB	24.5-28.5	62-72
	195-ADKB (adjustable desk base)			\$950	2	SEAT-DKB	18.5-22.5	47-57
	195-QTW (quatre wood base)	\$1,040			2	HEIGHT-ADKB	31-38	79-97
						DEPTH-ADKB	27	69
	Wood: Any standard w	Note:	Any standard powdor	coat finish		WIDTH-ADKB	27	69
	Additional frame finish options: Add \$40 for Po		, ,		Antique Brass.	ARM-ADKB	27-34	69-86
	Standard with double Add \$150 for ferrules, eligible strictly				only	SEAT-ADKB	21.5-28.5	55-72
			rd with swivel; no retu		Offig.	WEIGHT	27 lbs	
	Desk base (DKB) is P77 Polished Chrome			0 0	echanism.	PACK	1	
			oval prior to product See #1195 for matchi					
				-				

196 PORTO LOUNG	BE	CC	M	COL/COM	BO FABRIC	OVERA	NS	
	FRAME FINISH	PRICE \$	YDS	PRICE \$	SF		IN	CM
						HEIGHT DEPTH WIDTH	34	86
	Any Standard Wood Finish	\$880	2	\$970	54	DEPTH	26.5	67
	Any Standard Wood Finish	φοου	3	\$970	54	WIDTH	26	66
						WEIGHT	35 lbs	
		Note:				PACK	1	

201 TAVERN ARM		WOOD SEAT (WS)	COM SEAT	PAD (USP)	OVERAI	L DIMENSIC	ONS
	FRAME FINISH	PRICE \$	PRICE \$	YDS		IN	CM
	*Pre-Finished: P41	\$480	\$530	0.75(2)	HEIGHT	30.5	75
	FIE-I IIISHEU. F41	φ 4 ου		0.73(2)	DEPTH	19	48
	Any Standard Wood Finish	\$540	\$590	0.75(2)	WIDTH	21.5	54
1 N/ \	Any Standard Wood Finish	φ340 	φ390	0.73(2)	ARM	28	69
1 1 1	*D:	Note: re-Finished options: P41 Autumn			WEIGHT	9 lbs	
. 1	[Wood seat (WS) pictured.			PACK	1	

205 TAVERN		WOOD SEAT (WS)	COM SEAT	PAD (USP)	OVERAI	RALL DIMENSIONS	
	FRAME FINISH	PRICE \$	PRICE \$	YDS		IN	CM
	*Pre-Finished: P41	\$400	\$450	0.75(2)	HEIGHT	30.5	75
	Fre-i illistied. F41		Ψ430	0.75(2)	DEPTH	19	48
CAN	Any Standard Wood Finish	\$460	\$510	0.75(2)	WIDTH	21.5	54
1111	Any Standard Wood Finish	\$400	φ310	0.73(2)	WEIGHT	8 lbs	
1 ' \	*D	Note:			PACK	1	
- 1 L		re-Finished options: P41 Autumn Wood seat (WS) pictured.					

206 MONET LOUNG	BE .	CC	OM	COL/COM	BO FABRIC	OVERA	LL DIMENSIO	NS
	FRAME FINISH	PRICE \$	YDS	PRICE \$	SF		IN	CM
						HEIGHT	33	84
	Any Standard Wood Finish	\$1,020	4	\$1,140	72	DEPTH	27	69
	Ally Standard Wood Fillish	\$1,020	4	\$1,140	72	WIDTH	27	69
						ARM	26	66
1 1.		Note:				WEIGHT	40 lbs	
						PACK	1	

207 AMARETTO LO	UNGE	CC	M	COL/COM	BO FABRIC	OVERA	LL DIMENSIO	NS
	FRAME FINISH	PRICE \$	YDS	PRICE \$	SF		IN	CM
				HEIGHT	33	84		
	Any Standard Wood Finish	\$1,020	4	\$1.140	72	DEPTH	27	69
	Any Standard Wood Finish	\$1,020	4	\$1,140	12	WIDTH	27	69
						ARM	26	66
1 '		Note:		*	·	WEIGHT	40 lbs	
						PACK	1	

208 TERRAGON LO	UNGE	CC	OM	COL/COM	BO FABRIC	OVERA	LL DIMENSIC	NS
	FRAME FINISH	PRICE \$	YDS	PRICE \$	SF		IN	CM
					HEIGHT	33	84	
	Any Standard Wood Finish	\$990	4	\$1,110	72	DEPTH	27	69
	Any Standard Wood Finish	φ990	4	\$1,110	72	WIDTH	27	69
						ARM	26	66
		Note:		WEIGHT	40 lbs			
						PACK	1	

209 GUSTAV		CC	M	COL / COM	BO FABRIC	OVERA	LL DIMENSIC	NS
	FRAME FINISH	PRICE \$	YDS	PRICE \$	SF		IN	CM
	209-WS / WB	\$570				HEIGHT	32	81
	(wood seat / wood back)					DEPTH	21.5	55
	209-WS / UBP	\$650	0.75(4)	\$670	13.5(4)	WIDTH	19.5	50
	(wood seat / uph back pad)	φοσο	0.75(4)	φονο	13.5(4)	WEIGHT	12 lbs	
	209-USP / WB (uph seat pad / wood back)	\$650	0.75(2)	\$670	13.5(2)	PACK	1	
1 1	209-USP / UBP (uph seat pad / uph back pad)	\$730	0.75	\$770	13.5			
	Upholstered seat pad (USP) &	Note: Wood: Any standard v upholstered back pac seat (WS) & wood bar	d (UBP) comes star	ndard in stack version	า.			

210 WASABI		CO	М	COL / COMBO FABRIC		OVERALL DIMENSIONS		NS
	FRAME FINISH	PRICE \$	YDS	PRICE \$	SF		IN	СМ
	Any Standard Powder Coat Finish	\$510	1.75	\$560	31.5	HEIGHT	32.5	83
	P77 Polished Chrome	\$540	1.75	\$590	31.5	DEPTH	21.5	55
	P60 Satin Chrome	\$550	1.75	\$600	31.5	WIDTH	18.5	47
	P70 Satin Brass	\$570	1.75	\$620	31.5	WEIGHT	30 lbs	
	P75 Antique Brass	\$600	1.75	\$650	31.5	PACK	1	
		Note: See #1210 for match	ing stool.					

212 GUSTAV ARM		CC	OM	COL / COM	BO FABRIC	OVERA	LL DIMENSIC	NS
	FRAME FINISH	PRICE \$	YDS	PRICE \$	SF		IN	CM
1000	212-WS / WB (wood seat / wood back)	\$670				HEIGHT DEPTH	32 21.5	81 55
	212-WS / UBP (wood seat / uph back pad)	\$750	0.75(4)	\$770	13.5(4)	WIDTH	23 26	58 66
	212-USP / WB (uph seat pad / wood back)	\$750	0.75(2)	\$770	13.5(2)	WEIGHT	14 lbs	
1 1	212-USP / UBP (uph seat pad / uph back pad)	\$830	0.75	\$870	13.5			
		Note: Wood: Any standard v seat (WS) & wood ba						

217 JAZZ LOUNGE		COM COL / COMBO FABRIC		OVERA	RALL DIMENSIONS			
	FRAME FINISH	PRICE \$	YDS	PRICE \$	SF		IN	CM
						HEIGHT	31.5	80
	Any Standard Wood Finish	\$1,490	4.5	\$1,590	81	DEPTH	26.5	67
	Ally Standard Wood Fillish	\$1,490	4.5	\$1,590	01	WIDTH	27.5	70
						ARM	26.5	67
1 1 1		Note:				WEIGHT	45 lbs	
						PACK	1	

219 PORCINI		СОМ		COL / COMBO FABRIC		OVERALL DIMENSIONS		NS
	FRAME FINISH	PRICE \$	YDS	PRICE \$	SF		IN	CM
	Any Standard Wood Finish			\$750		HEIGHT	38.5	98
		\$670	2.5		45	DEPTH	23	58
			2.5		45	DEPTH WIDTH	18	46
						WEIGHT	24 lbs	
		Note:				PACK	1	

220 PORCINI ARM		COM		COL / COMBO FABRIC		OVERALL DIMENSIONS		
	FRAME FINISH	PRICE \$	YDS	PRICE \$	SF		IN	CM
	Any Standard Wood Finish					HEIGHT	38.5	98
		\$790	2.5	\$870	45	DEPTH	23	58
		\$790		\$670	40	WIDTH ARM	23	58
							23.5	60
1		Note:				WEIGHT	30 lbs	
. 1						PACK	1	

226 CHARLESTON	226 CHARLESTON		СОМ		OL	OVERALL DIMENSIONS		
	SEAT OPTIONS	PRICE \$	YDS	PRICE \$	SF		IN	CM
	226-UPOS (uph pullover seat)	\$580	0.75(2)	\$600	13.5(2)	HEIGHT	32	81
	226-UWRS (uph wrapped seat)	\$620	1.5	\$650	27	DEPTH	21	53
	226-USP (upholstered seat pad)	\$700	0.75(2)	\$720	13.5(2)	WIDTH	18.5	47
H	226-WS (wood seat)	\$660				WEIGHT	26 lbs	
		Note: lood: Any standard				PACK	2	
,	Uphols							
	· ·							

228 VIVALDI		CC	COM		COL		OVERALL DIMENSIONS		
	FRAME FINISH	PRICE \$	YDS	PRICE \$	SF		IN	CM	
\bowtie	Any Standard Wood Finish					HEIGHT	36	91	
\bowtie		\$720	1	\$760	18	DEPTH	23	58	
				Ψίου	10	WIDTH	20	51	
						WEIGHT	25 lbs		
1 '1	Note:						1		

230 FELINI		COM		COL / COMBO FABRIC		OVERALL DIMENSIONS		NS
	FRAME FINISH	PRICE \$	YDS	PRICE \$	SF		IN	CM
						HEIGHT	36	91
	Any Standard Wood Finish	\$770	1.5	\$850	27	DEPTH	23	58
				φουυ	21	WIDTH	20	51
						WEIGHT	25 lbs	
1 1 1	Other desired	PACK	1					
'	Standard with exposed wood detail on outside back. Add \$70 for COM outside upholstered back pad (UBP); COM remains the same for both options.							

238 PUMA STACK			FRAME FINISH		COM	OVERA	LL DIMENSIC	NS
	SHELL OPTIONS	POWDER	P77	P60	YDS		IN	CM
	238-VMP (maple)	\$490	\$520	\$530		HEIGHT	32.5	83
	238-USP (upholstered seat pad)	Add \$80 t	o applicable vene	DEPTH	19	48		
	*238-ISHPR (inside shell pad w/rib)	Add \$200	Add \$200 to applicable veneer shell above/ 0.75 yds				20	51
	*238-UPHR (fully uph w/rib)	\$590	\$620	\$630	1.5	WEIGHT	18 lbs	
	238-UPH (fully upholstered)	\$770	\$800	\$810	1	PACK	3	
						STACKS	6	
	Mapl	Note: le Shell: Any standa	rd wood finish.					
	Additional frame finish options:				S.			
	*Ribbed detail images at www.havaseat.c	& veneer shells avai com. Safari veneer s						
	-		. , ,		-			

249 CURVI		VENEER SEAT (VS)	COM SEAT	PAD (USP)	OVERA	LL DIMENSIC	NS
	FRAME FINISH	PRICE \$	PRICE \$	YDS		IN	CM
A 18	Any Standard Powder Coat Finish	\$490	\$510	0.75(2)	HEIGHT	33	84
maria de la compansión de	P77 Polished Chrome	\$520	\$540	0.75(2)	DEPTH	21	53
	P60 Satin Chrome	\$530	\$550	0.75(2)	WIDTH	15.5	39
	P70 Satin Brass	\$550	\$570	0.75(2)	WEIGHT	24 lbs	
, /	P75 Antique Brass	\$580	\$600	0.75(2)	PACK	2	
	W Custom laminate						

250 ADDISON		WOOD SEAT (WS)	OVERALL DIMENSIONS		
	BACK OPTIONS	PRICE \$		IN	CM
	250-LB	\$650	HEIGHT-LB	33.5	85
111111111111111111111111111111111111111	(low back)		HEIGHT-HB	39	99
1	250-HB \$650		DEPTH	21	53
ILH	(high back)	φ030	WIDTH	22	56
	10.	WEIGHT	14 lbs		
. '	Wood: Any standard wood finish. High back (HB) & wood seat (WS) pictured.			1	

251 CENTER		VENEER SEAT (VS)	COM SEAT	PAD (USP)	OVERA	LL DIMENSIC	ONS
	FRAME FINISH	PRICE \$	PRICE \$	YDS		IN	CM
1. 70	Any Standard Powder Coat Finish	\$490	\$530	0.75(2)	HEIGHT	33.5	85
The second second	P77 Polished Chrome	\$520	\$560	0.75(2)	DEPTH	20.5	52
HA	P60 Satin Chrome	\$530	\$570	0.75(2)	WIDTH	16	41
	P70 Satin Brass	\$550	\$590	0.75(2)	WEIGHT	15 lbs	
1 1	P75 Antique Brass	\$580	\$620	0.75(2)	PACK	2	
	W Custom laminate Veneer seat (

254 TETRA LOUNG	E	COM		COL / COMBO FABRIC		OVERALL DIMENSIONS		NS
	FRAME FINISH	PRICE \$	YDS	PRICE \$	SF		IN	CM
						HEIGHT	32	81
	Any Standard Wood Finish	\$1,300	2	\$1,360	36	DEPTH	26	66
			_	φ1,300	30	WIDTH	22.5	57
						WEIGHT	30 lbs	
		Note:				PACK	1	

268 COSMO DESK		COM		COL / COMBO FABRIC		OVERALL DIMENSIONS		
	BACK OPTIONS	PRICE \$	YDS	PRICE \$	SF		IN	CM
	268-HB	\$800	1.5	\$900	27	HEIGHT-HB	40	102
	(high back)	φουυ	1.5	φθου	21	HEIGHT-LB	38	97
	268-LB	\$830	1.5	\$930	27	DEPTH	24.5	62
	(low back)	1.5	φ930	-	WIDTH	21	53	
,		Note:				SEAT	17.5-21	44-53
	P77 Polished Chrome five prong base with casters, swivel, locking tilt & gas lift mechanism. Memo sample required for approval prior to production.					WEIGHT	38 lbs	
	High back (HB) pictured.					PACK	1	

269 COSMO ARM D	ESK	CC	OM	COL/COM	BO FABRIC	OVERALL DIMENSIONS		ONS
	BACK OPTIONS	PRICE \$	YDS	PRICE \$	SF		IN	CM
	269-HB	\$890	1.5	\$990	27	HEIGHT-HB	40	102
	(high back)	Ψοσο	1.5			HEIGHT-LB	38	97
	269-LB	\$920	1.5	\$1.020	27	DEPTH	24.5	62
	(low back) \$920	1.5	\$1,020	21	WIDTH	21	53	
4 '		Note:				SEAT	17.5-21	44-53
	P77 Polished Chrome five pron		, swivel, locking tilt &	& gas lift mechanism		WEIGHT	44 lbs	
	Memo sample	le required for approval prior to production. Low back (LB) pictured.				PACK	1	
		LOW DACK (LB) PI	ciurea.					

273 TRILLIUM		CC	M	COL/COM	BO FABRIC	OVERA	LL DIMENSIO	NS
PROPERTY.	FRAME FINISH	PRICE \$	YDS	PRICE \$	SF		IN	CM
						HEIGHT	32	81
	Any Standard Wood Einigh	\$680	1.5	\$730	27	DEPTH	22	56
	Any Standard Wood Finish	φυου	1.5	Φ130	21	WIDTH	20.5	52
						WEIGHT	22 lbs	
		Note:				PACK	2	

276 PIERRE		CC	OM	COL / COM	BO FABRIC	OVERA	LL DIMENSIO	NS
	FRAME FINISH	PRICE \$	YDS	PRICE \$	SF		IN	CM
						HEIGHT	32	81
	Any Standard Wood Finish	\$650	1.5	\$700	27	DEPTH	22	56
	Any Standard Wood Finish	φοσο	1.5	\$700	21	WIDTH	20.5	52
нн						WEIGHT	22 lbs	
		Note:				PACK	2	
1 .								

278 UPTOWN		CC	OM	COL / COM	BO FABRIC	OVERA	LL DIMENSIO	NS
	FRAME FINISH	PRICE \$	YDS	PRICE \$	SF		IN	CM
						HEIGHT	32	81
	Any Standard Wood Finish	\$650	1.5	\$700	27	DEPTH	22	56
	Arry Standard Wood Finish	φοσο	1.5	\$700	21	WIDTH	20.5	52
нн						WEIGHT	22 lbs	
		Note:				PACK	2	
1 , 1 ,								

280 MIA	280 MIA		OM	Co	OL	OVERA	LL DIMENSIC	NS
	FRAME FINISH	PRICE \$	YDS	PRICE \$	SF		IN	CM
-						HEIGHT	32	81
	Any Standard Wood Finish	\$600	1(2)	\$630	19/2)	DEPTH	22	56
	Any Standard Wood Finish	\$600	1(2)	\$630	18(2)	WIDTH	20.5	52
HH						WEIGHT	22 lbs	
יויו		Note:		PACK	2			
. 1								

283 TROY		CC	OM	COL/COM	BO FABRIC	OVERA	LL DIMENSIO	NS
	FRAME FINISH	PRICE \$	YDS	PRICE \$	SF		IN	CM
						HEIGHT	34	86
A	Any Standard Wood Finish	\$770	1.75	\$850	31.5	DEPTH	23	58
	Any Standard Wood Finish \$770 1.75 \$850	31.5	WIDTH	18	46			
						WEIGHT	24 lbs	
		Note:				PACK	2	
		See #1283 for match	ning stool.					

284 LASLO			OM	COL / COM	BO FABRIC	OVERA	LL DIMENSIO	NS
	FRAME FINISH	PRICE \$	YDS	PRICE \$	SF		IN	CM
						HEIGHT	38	97
	Any Standard Wood Finish	\$740	2	\$820	26	DEPTH	24	61
	Any Standard Wood Finish	Φ74U	2	Φ020	36	WIDTH	20	51
						WEIGHT	22 lbs	
		Note:				PACK	1	
'	;	See #1284 for match	ning stool.					

285 DUNCAN	11 1 1		OM .	COL / COME	BO FABRIC	OVERA	LL DIMENSIC	NS
	FRAME FINISH	PRICE \$	YDS	PRICE \$	SF		IN	СМ
	Any Standard Powder Coat Finish	\$1,190	2.5	\$1,290	45	HEIGHT	18	46
	P77 Polished Chrome	\$1,220	2.5	\$1,320	45	DEPTH	20	51
	P60 Satin Chrome	\$1,230	2.5	\$1,330	45	WIDTH	40	102
V						WEIGHT	40 lbs	
and the same of th	Custom	Note: sizes available; pric	ing upon request			4		
	Gusto	oizos avallable, prio	g apon roquosi.					

291 ZARA	291 ZARA		M	COL / COMB	O FABRIC	OVERA	LL DIMENSIC	NS
	FRAME FINISH	PRICE \$	YDS	PRICE \$	SF		IN	CM
	Any Standard Powder Coat Finish	\$1,310	3	\$1,430	54	HEIGHT	18	46
	P77 Polished Chrome	\$1,330	3	\$1,450	54	DEPTH	20	51
	P60 Satin Chrome	\$1,350	3	\$1,470	54	WIDTH	40	102
		<u> </u>		±		WEIGHT	45 lbs	
	Note: Custom sizes available; pricing upon request.					PACK	1	
	Gustom	oizeo avallable, prior	ng apon request.					

292 REUBEN		CC	OM .	COL / COME	BO FABRIC	OVERA	LL DIMENSIC	ONS
	FRAME FINISH	PRICE \$	YDS	PRICE \$	SF		IN	CM
	Any Standard Powder Coat Finish	\$1,290	2.5	\$1,390	45	HEIGHT	18	46
	P77 Polished Chrome	\$1,330	2.5	\$1,430	45	DEPTH	20	51
	P60 Satin Chrome	\$1,340	2.5	\$1,440	45	WIDTH	40	102
	P70 Satin Brass	\$1,380	2.5	\$1,480	45	WEIGHT	45 lbs	
	P75 Antique Brass	\$1,420	2.5	\$1,520	45	PACK	1	
	Custom	Note: sizes available; pric	ing upon request.	•				

294 PALOMA		CO	М	COL / COMB	30 FABRIC	OVERA	LL DIMENSIC	NS
	FRAME FINISH	PRICE \$	YDS	PRICE \$	SF		IN	CM
	Any Standard Powder Coat Finish	\$1,230	3.5	\$1,330	63	HEIGHT	18	46
	P77 Polished Chrome	\$1,260	3.5	\$1,360	63	DEPTH	20	51
	P60 Satin Chrome	\$1,270	3.5	\$1,370	63	WIDTH	40	102
1	P70 Satin Brass	\$1,290	3.5	\$1,390	63	WEIGHT	45 lbs	
	P75 Antique Brass	\$1,320	3.5	\$1,420	63	PACK	1	
	Custom	Note: sizes available; prici	ng upon request.					

302 MAGNOLIA			OM	COL / COM	BO FABRIC	OVERA	LL DIMENSIC	NS
The same of the sa	FRAME FINISH	PRICE \$	YDS	PRICE \$	SF		IN	CM
						HEIGHT	38.5	98
	Any Standard Wood Finish	\$630	1.5	\$700	27	DEPTH	22	56
	Any Standard Wood Fillish	φοσο	1.5	\$700	21	WIDTH	20	51
						WEIGHT	24 lbs	
1 1 1		Note:		±		PACK	1	
,	Add \$50 for U	-Brace (recommend	ed for commercial u	se).				

303 MAGNOLIA AR	М	CC	OM	COL/COM	BO FABRIC	OVERA	OVERALL DIMENSION		
	FRAME FINISH	PRICE \$	YDS	PRICE \$	SF		IN	CM	
						HEIGHT	38.5	98	
	Any Standard Wood Finish	\$690	1.5	\$760	27	DEPTH	23	58	
	Any Standard Wood Fillish	\$690	1.5	\$760	21	WIDTH	22.5	57	
						ARM	26.5	67	
۱۱ ن (Note:				WEIGHT	28 lbs		
	Add \$50 for U	-Brace (recommend	ed for commercial u	se).		PACK	1		

306 ZODIAC STACI	K		OVERALI	L DIMENSIO	NS
2	BASE OPTIONS	PRICE \$		IN	CM
	306-SMLG \$290				80
	(straight metal legs) \$290				
	306-SB	\$330	WIDTH-SMLG	18	46
	(sled base)	Ψ330	WIDTH-SB	22.5	57
	Note:	WEIGHT	18 lbs		
, /	Polypropylene shell; view shell colours on product page at www.havaseat.com. Metal: P77 Polished Chrome.				
OR	Straight metal legs (SMLG) pictured. See #1306 for matching stool.			5	

309 CHARLIE		COM		COL / COMBO FABRIC		OVERA	NS	
	FRAME FINISH	PRICE \$	YDS	PRICE \$	SF		IN	CM
				\$590		HEIGHT	34.5	88
	Any Standard Wood Finish	\$530	1.5		27	DEPTH	21	53
				φ590	21	WIDTH	18	46
						WEIGHT	22 lbs	
' \		Note:				PACK	2	
. 1	:	See #1309 for match	ning stool.			STACKS	4	

310 JERSEY		CC	СОМ		COL / COMBO FABRIC		OVERALL DIMENSIONS	
Salar and	FRAME FINISH	PRICE \$	YDS	PRICE \$	SF		IN	СМ
, and the second se				\$570		HEIGHT	34.5	88
An	Any Standard Wood Finish	\$520	1.5		27	DEPTH	21	53
	Any standard wood i misn				21	DEPTH WIDTH	18	46
						WEIGHT	22 lbs	
		Note:				PACK	2	
		See #1310 for match	ning stool.			STACKS	4	

317 MORI ARM		COM		COL / COMBO FABRIC		OVERALL DIMENSIONS		
	FRAME FINISH	PRICE \$	YDS	PRICE \$	SF		IN	CM
	Any Standard Wood Finish					HEIGHT	33	84
		\$640	Finish \$640 1.25 \$700 22.5	1.25	\$700	DEPTH	24	61
			1.23	\$700	22.5	WIDTH	23	58
						ARM	25	64
1 '1 '		Note:				WEIGHT	33 lbs	
'						PACK	1	

327 LUBLIN		WOOD SEAT (WS)	COM SEAT	PAD (USP)	OVERALL DIMENSIONS		
	FRAME FINISH	PRICE \$	PRICE \$	YDS		IN	CM
()					HEIGHT	35	89
1 1 1	Any Standard Wood Finish	\$470	\$520	0.75(2)	DEPTH	20.5	52
				0.75(2)	WIDTH	17	43
M					SEAT	18	46
1 1,		Note:			WEIGHT	61 lbs	
Į.	1				PACK	1	

332 SPARTAN		WOOD SEAT (WS)	COM SEAT PAD (USP)		OVERALL DIMENSIONS		
	FRAME FINISH	PRICE \$	PRICE \$	YDS		IN	CM
					HEIGHT	31.5	80
J.W.	Any Standard Wood Finish	\$420	\$470	0.75 (2)	DEPTH	17	43
				0.75 (2)	WIDTH	18	46
1 N/1					WEIGHT	9 lbs	
1 1		Note:			PACK	1	
1		Wood seat (WS) pictured. See #1332 for matching stool.					

333 LULA		WOOD SEAT (WS)	COM SEAT	PAD (USP)	OVERALL DIMENSIONS		
	FRAME FINISH	PRICE \$ PRICE \$		YDS		IN	CM
					HEIGHT	33.5	85
	Any Standard Wood Finish	\$450	\$500	0.75 (2)	DEPTH	16.5	42
	Arry Standard Wood Finish		φ300	0.73 (2)	WIDTH	17	43
					WEIGHT	9 lbs	
1 1		PACK	1				
" !	Wood seat (WS) pictured. See #1333 for matching stool.						

334 ALTO		WOOD SEAT (WS)	COM SEAT	PAD (USP)	OVERALL DIMENSIONS		
	FRAME FINISH	PRICE \$ PRICE \$		YDS		IN	CM
TW					HEIGHT	31	79
I W	Any Standard Wood Finish	\$450	\$500	0.75 (2)	DEPTH	16	41
			\$500	0.75 (2)	WIDTH	18	46
1 1/1/1					WEIGHT	10 lbs	
1 1.	Note:				PACK	1	
	Upholstered seat pad (USP) pictured. See #1334 for matching stool.						

336 MARTINI		COM		COL / COMBO FABRIC		OVERALL DIMENSIONS		
P	FRAME FINISH	PRICE \$	YDS	PRICE \$	SF		IN	CM
	Any Standard Wood Finish					HEIGHT	33	84
		\$620	1.5	\$690	27	DEPTH	22.5	57
				φοσο	21	WIDTH	22.5	57
						WEIGHT	22 lbs	
1 1		Note:	<u> </u>			PACK	2	
		See #1336 for match	ning stool.					

338 HERMOSA		WOOD SEAT (WS)	COM SEAT	PAD (USP)	OVERALL DIMENSIONS		
	FRAME FINISH	PRICE \$	PRICE \$	YDS		IN	CM
TITLE					HEIGHT	31.5	80
	Any Standard Wood Finish	\$420	\$470	0.75 (2)	DEPTH	18	46
	Any Standard Wood Finish			0.73 (2)	WIDTH	18	46
N/					SEAT	18	46
1 1,		Note: Wood seat (WS) pictured.			WEIGHT	81 lbs	
					PACK	1	

339G GODIVA GRAND		CC	COM		COL / COMBO FABRIC		OVERALL DIMENSIONS		
	FRAME FINISH	PRICE \$	YDS	PRICE \$	SF		IN	CM	
FILE	Any Standard Wood Finish					HEIGHT	33	84	
		\$870	2.5	\$970	45	DEPTH	25	64	
				φ970	45	WIDTH	23	58	
						WEIGHT	28 lbs		
'		Note:	ion stool			PACK	1		
•		See #1339 for match	iing stooi.						

341G ESPRESSO GRAND		COM		COL / COMBO FABRIC		OVERALL DIMENSIONS		
	FRAME FINISH	PRICE \$	YDS	PRICE \$	SF		IN	CM
	*Pre-Finished: P23/P35/P44	\$590	1.5	\$650	27	HEIGHT	33	84
	F16-1 IIIISHEG. F23/F33/F44	φυθυ	1.5	φ030	21	DEPTH	20	51
	Any Standard Wood Finish	\$620	\$620 1.5	\$680	27	WIDTH	19	48
MA	Ally Standard Wood Fillish	φ020	1.5	φ000	21	WEIGHT	20 lbs	
1 11 1		Note:			PACK	2		
	*Pre-Finished options: P23 Dark Mahogany / P35 Dark Walnut / P44 Dark Cherry							

342 NICO ARM		WOOD SEAT (WS)	COM SEAT	PAD (USP)	OVERA	LL DIMENSIO	NS
	FRAME FINISH	PRICE \$	PRICE \$	YDS		IN	
					HEIGHT	31	79
λW	Any Standard Wood Finish	¢490	\$ E20	0.75 (2)	DEPTH	16	41
	Any Standard Wood Finish	ood Finish \$480 \$530 0.75 (2)	0.75 (2)	WIDTH	21.5	55	
I NI					ARM	28.5	72
1 1 1		Note:			WEIGHT	10 lbs	
	:	Wood seat (WS) pictured. See #1342 for matching stool.			PACK	1	

343 ZORY		WOOD SEAT (WS)	COM SEAT	PAD (USP)	OVERA	LL DIMENSIO	NS	
	FRAME FINISH	PRICE \$	PRICE \$	YDS	IN		CM	
					HEIGHT	35.5	90	
Any Standard Wood F	Any Standard Wood Finish	\$480	\$530	0.75(2)	DEPTH	21	53	
	Arry Standard Wood Finish	\$400	φ550	0.73(2)	WIDTH	17	43	
I WI					SEAT	18	46	
1 1,		Note:			WEIGHT	HEIGHT 35.5 90 DEPTH 21 53 WIDTH 17 43 SEAT 18 46		
1	Uph	olstered seat pad (USP) pictured.			PACK	1		

348 LAVA		CC	M	COL/COM	BO FABRIC	OVERA	LL DIMENSIO	NS
	DESCRIPTION	PRICE \$	YDS	PRICE \$	SF		IN	CM
Commence of the Commence of th						HEIGHT	18	46
	Fully Unhalatored	\$490	2	\$530	36	DEPTH	19	48
	Fully Upholstered	\$490	2	\$530	30	WIDTH	19	48
						WEIGHT 16 lbs	16 lbs	
		Note:				PACK	1	

349 COCCO ARM		CC	DM	C	OL	OVERA	LL DIMENSIO	NS
	FRAME FINISH	PRICE \$	YDS	PRICE \$	SF		IN	CM
						HEIGHT	32.5	83
	Any Standard Wood Finish	\$720	1	\$760	18	DEPTH	24	61
	Ally Standard Wood Fillish	Ψ120	'	\$700	10	WIDTH	23	58
					i ! !	ARM	26.5	67
1 1		Note:				WEIGHT	30 lbs	
L						PACK	1	

350 COCCO		CC	M	C	OL	OVERALL DIMENSION		NS
	FRAME FINISH	PRICE \$	YDS	PRICE \$	SF		IN	СМ
						HEIGHT	32.5	83
	Any Standard Wood Finish	\$660	1	\$700	18	DEPTH	24	61
The state of the s	Arry Standard Wood Fillish	φοσο	'	\$700	10	WIDTH	20.5	52
MM	1					WEIGHT 24 lbs	24 lbs	
1 1 1		Note:				PACK	1	
' '								

351 MERLOT ARM		CC	OM	COL / COM	BO FABRIC	OVERALL DIMENSIONS		
	FRAME FINISH	PRICE \$	YDS	PRICE \$	SF		IN	CM
						HEIGHT	32.5	83
	Any Standard Wood Finish	\$740	1.5	\$810	27	DEPTH	24	61
	Any Standard Wood Finish	Φ74U	1.5	φοιυ	21	WIDTH	23	58
						ARM	27	69
1 1		Note:				WEIGHT	30 lbs	
						PACK	1	

352 MERLOT		CC	OM .	COL/COM	BO FABRIC	OVERA	NS	
	FRAME FINISH	PRICE \$	YDS	PRICE \$	SF		IN	CM
						HEIGHT	32.5	83
	Any Standard Wood Finish	\$660	1.5	\$730	27	DEPTH	24	61
	Any Standard Wood Finish	φοσο	1.5	φ/30	21	WIDTH	20.5	52
4						WEIGHT	24 lbs	
1 . 1		Note:				PACK	1	

354 CIRQUE ARM		CC	OM	COL/COM	BO FABRIC	OVERALL DIMENSIONS		
	FRAME FINISH	PRICE \$	YDS	PRICE \$	SF		IN	CM
						HEIGHT	32.5	83
	Any Standard Wood Finish	\$940	2.5	\$1,040	45	DEPTH	24	61
	Any Standard Wood Fillish	Φ940	2.5	\$1,040	45	WIDTH	23	58
						ARM	27	69
		Note:				WEIGHT	33 lbs	
						PACK	1	

355 CAMBRIA		CC	DM	COL / COM	BO FABRIC	OVERALL DIMENSIONS		
	FRAME FINISH	PRICE \$	YDS	PRICE \$	SF		IN	CM
						HEIGHT	33.5 24.5 20.5 24 lbs	85
	Any Standard Wood Einigh	\$690	2	\$760	36	DEPTH	24.5	62
	Any Standard Wood Finish	\$090	2	\$760	30	WIDTH	20.5	52
4						WEIGHT	24 lbs	
1 1, 1		Note:	L	.	·	PACK	1	

356 CAMBRIA ARM		CC	OM	COL / COMBO FABRIC OVERALL I			LL DIMENSIO	. DIMENSIONS	
	FRAME FINISH	PRICE \$	YDS	PRICE \$	SF		IN	CM	
						HEIGHT	33.5	85	
	Any Standard Wood Einigh	\$820	2	\$910	36	DEPTH	24.5	62	
	Any Standard Wood Finish	φο20	2	\$910	30	WIDTH	23.5	60	
						ARM	27	69	
1 ,1 ,		Note:			,	WEIGHT	32 lbs		
'						PACK	1		

358 LEXINGTON		CC	M	Co	OL	OVERA	LL DIMENSIO	NS
	FRAME FINISH	PRICE \$	YDS	PRICE \$	SF		IN	CM
						HEIGHT	34	86
PP	Any Standard Wood Finish	\$670	4	\$710	18	DEPTH	23	58
	Any Standard Wood Finish	\$670	ı	\$710	10	WIDTH	21	53
						WEIGHT	25 lbs	
		Note:			,	PACK	1	
		See #1358 for match	ning stool.					

361 DECO		CC	M	COL / COM	BO FABRIC	OVERALL DIMENSIONS		
	FRAME FINISH	PRICE \$	YDS	PRICE \$	SF		IN	CM
						HEIGHT	33	84
	Any Standard Wood Finish	\$1,050	2.5	\$1,150	45	DEPTH	23.5	60
	Any Standard Wood Finish	\$1,050	2.5	\$1,150	45	WIDTH	23	58
						WEIGHT	24 lbs	
. ,		Note:				PACK	1	
	:	See #1361 for match	ning stool.					

362 DECO ARM		СОМ		COL / COM	BO FABRIC	OVERALL DIMENSIONS		
	FRAME FINISH	PRICE \$	YDS	PRICE \$	SF		IN	CM
						HEIGHT	32.5	83
	Any Standard Wood Finish	\$1.250	2.5	\$1,350	45	DEPTH	23	58
		ψ1,200	2.5	ψ1,550	45	WIDTH	24	61
P						ARM	26.5	67
. ,		Note:				WEIGHT	30 lbs	
	See	#1361 for matching	armless stool.			PACK	1	

365 MONIQUE		CC	OM	COL / COM	BO FABRIC	OVERALL DIMENSIONS		
	BACK OPTIONS	PRICE \$	YDS	PRICE \$	SF		IN	CM
	365-VB	\$1,880	2	\$2,080	36	HEIGHT	38	97
	(veneer back)	Ψ1,000		Ψ2,000	<u> </u>	DEPTH	26	66
	365-WBB	\$1.780	3	\$1,980	54	WIDTH	24	61
	(wood band back)	Ψ1,700	<u> </u>		J	WEIGHT	28 lbs	
	365-UB	\$1.290	3.5	3.5 \$1,490	63	PACK	1	
1 11 \	(fully upholstered back)	Ψ1,230	0.0	Ψ1,430	<u> </u>			
		Note:						
			ood: Any standard wood finish. Veneer back (VB) pictured.					

370 RITZ STACK		СОМ		C	OL	OVERALL DIMENSIONS		NS
	FRAME FINISH	PRICE \$	YDS	PRICE \$	SF		IN	CM
			1(2)			HEIGHT	33	84
	Any Standard Wood Finish	\$670		\$690	18(2)	DEPTH	21	53
	Ally Standard Wood Fillish	\$670		\$090	10(2)	WIDTH	20	51
						WEIGHT	22 lbs	
		Note:						
		See #1370 for matcl	ning stool.			STACKS	5	

371 RITZ ARM STA	СК	CC	COM		DL	OVERALL DIMENSIONS		
	FRAME FINISH	PRICE \$	YDS	PRICE \$	SF		IN	CM
			1(2) \$8			HEIGHT	33	84
	Any Standard Wood Finish \$	\$850		\$870 18(19/2)	DEPTH	21	53
		φουυ	1(2)		10(2)	WIDTH	24	61
						ARM	26	66
			·b				19 lbs	
	Sec	Note: #1370 for matching	armless stool			PACK	1	
		o m ror o ror matering	a			STACKS	4	

374 CAMELOT LOU	JNGE	COM		COL / COMBO FABRIC		OVERALL DIMENSIONS		
	FRAME FINISH	PRICE \$	YDS	PRICE \$	SF		IN	CM
			\$890 2.5			HEIGHT	31	79
	Any Standard Wood Finish	0002		\$990	45	DEPTH	27	69
	Any Standard Wood Finish	\$090		Φ990		WIDTH	23	58
						WEIGHT		
' '		Note:				PACK	1	
•								

375 MARQUIS STA	CK	CC	COM		OL	OVERALL DIMENSIONS		
	FRAME FINISH	PRICE \$	YDS	PRICE \$	SF		IN	CM
						HEIGHT	33	84
	Any Standard Wood Finish	\$670	1(2)	\$690 18(2)	DEPTH	21	53	
The second second	Any Standard Wood Finish	\$670	1(2)	Φ090	10(2)	WIDTH	20	51
						WEIGHT	22 lbs	
						PACK	2	
		See #1375 for match	ning stool.			STACKS	5	

376 MARQUIS ARM	STACK	CC	OM	C	DL	OVERALL DIMENSIONS		NS
	FRAME FINISH	PRICE \$	YDS	PRICE \$	SF		IN	CM
THUMAN !				¢970		HEIGHT	33	84
	Any Standard Wood Finish	\$850	350 1(2) \$870		18(2)	DEPTH WIDTH	21	53
	Arry Standard Wood Finish	φου		10(2)	WIDTH	24	61	
						WIDTH ARM	26	66
		Note: See #1375 for matching armless stool.						
	See							

378 HUDSON STAC	CK	CC	COM		COL / COMBO FABRIC		OVERALL DIMENSIONS		
100	FRAME FINISH	PRICE \$	YDS	PRICE \$	SF		IN	CM	
						HEIGHT	33	84	
	Any Standard Wood Finish	\$630	1.5	\$680	27	DEPTH	21	53	
	Any Standard Wood Finish	φ 0 30	1.5		21	WIDTH	20	51	
			į			WEIGHT	22 lbs		
		Note:				PACK	2		
		See #1378 for match	ning stool.			STACK	5		

379 HUDSON ARM	STACK	CC	СОМ		COL / COMBO FABRIC		OVERALL DIMENSIONS		
	FRAME FINISH	PRICE \$	YDS	PRICE \$	SF		IN	СМ	
			\$810 1.5 \$860			HEIGHT	33	84	
	Any Standard Wood Finish	¢940		07	DEPTH	21	53		
	Any Standard Wood Finish	φοιυ		27	WIDTH	24	61		
						ARM	26	66	
						WEIGHT	26 lbs		
	Se	Note: e #1378 for matching:	armless stool			PACK	1		
		oo. o .o. matoring				STACK	4		

381 DOMINO		ALUMINUM POWDER	P77 POLISHED CHROME	OVERALL DIMENSIONS		NS
	BASE OPTIONS	PRICE \$	PRICE \$		IN	CM
	204 CTIC / CMIL C			HEIGHT	32.5	83
	381-STK / SMLG (stack / straight metal legs)	\$530	\$570	DEPTH	20.5	52
	(Stack / Straight Motal logs)			WIDTH	19	48
		Note:				
		opylene shell colours on product page a 0 Satin Chrome frame; pricing upon req		PACK	4	
1	Available III 1	Suitable for outdoor use.	dest.	STACK	5	
1	:	See #1381 for matching stool.				

382 DOMINO ARM		ALUMINUM POWDER	P77 POLISHED CHROME	OVERA	LL DIMENSIO	NS
)	BASE OPTIONS	PRICE \$	PRICE \$		IN	CM
	OOO OTIV / ON II O			HEIGHT	32.5	83
	382-STK / SMLG (stack / straight metal legs)	\$650	\$690	DEPTH	20.5	52
	(Stack / Straight metal regs)		WIDTH	23	58	
		Note:				
		opylene shell colours on product page a	WEIGHT	18 lbs		
1 ,	Available III F 0	Available in P60 Satin Chrome frame; pricing upon request. Suitable for outdoor use.				
	•	See #1381 for matching stool.		STACK	4	

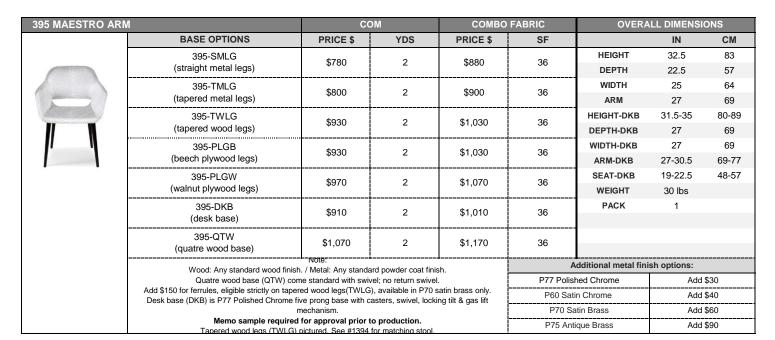
386 LINDEN		COM		COL / COMBO FABRIC		OVERALL DIMENSIONS		
	FRAME FINISH	PRICE \$	YDS	PRICE \$	SF		IN	CM
						HEIGHT	34	86
	Any Standard Wood Finish	\$570	2	\$620	36	DEPTH	20	51
	Any Standard Wood Finish	φ570	2	Φ020	30	WIDTH	18.5	47
MP						WEIGHT	25 lbs	
1 1. /		Note:				PACK	2	
	See #1386 for matching barstool.							

388G CLIFTON GR	AND	CC	OM	COL/COM	BO FABRIC	OVER#	ALL DIMENSI	ONS
	FRAME FINISH	PRICE \$	YDS	PRICE \$	SF		IN	CM
	*Pre-Finished:	\$490	1	\$530	18	HEIGHT	33	84
	P23/P35/P44/P104	φ43U I	Ψ550		DEPTH	20	51	
	Any Standard Wood Finish	\$530	1	\$570	18	WIDTH	19	48
	Any Standard Wood Finish	ψ330	'	Ψονο	10	WEIGHT	22 lbs	
1 , 1 ,	*Pre-Finished options: P23 Dark	Note:	sk Walnut / B44 Dar	Chorn / B104 Wor		PACK	2	
' 1		stacking arm. See #			ige			

391 VALENCIA			OM	COL / COM	BO FABRIC	OVERA	LL DIMENSIO	NS	
THE REAL PROPERTY.	FRAME FINISH	PRICE \$	YDS	PRICE \$	SF		IN	CM	
							HEIGHT	37.5	95
	Any Standard Wood Finish	\$690	2.25	\$770	40.5	DEPTH	23.5	60	
Ministra and	Any Standard Wood Finish	\$690	2.25	\$770	40.5	WIDTH	18	46	
						WEIGHT	24 lbs		
,		Note:				PACK	1		
		Note:							

392 PLATINUM		CC	DM	COL / COM	BO FABRIC	OVERA	LL DIMENSIO	NS
	FRAME FINISH	PRICE \$	YDS	PRICE \$	SF		IN	CM
						HEIGHT	37.5	95
	Any Standard Wood Finish	\$690	1.5	\$770	27	DEPTH	23.5	60
	Any Standard Wood Finish	\$690	1.5	\$770	21	WIDTH	18	46
771	1					WEIGHT	24 lbs	
1		Note:				PACK	1	
	See #1392 for matching stool.							

394G MAESTRO G	RAND	CC	DM	СОМВО	FABRIC	OVERA	LL DIMENSI	IONS
	BASE OPTIONS	PRICE \$	YDS	PRICE \$	SF		IN	CM
	394G-SMLG	\$650	1.75	\$730	31.5	HEIGHT	33.5	85
	(straight metal legs)	φ030	1.75	φ/30	31.3	DEPTH	23.5	60
	394G-TMLG	\$670	1.75	\$750	31.5	WIDTH	22	56
	(tapered metal legs)	φονο		Ψ/ 30		HEIGHT-DKB	32.5-34	83-86
	394G-TWLG	\$790	1.75	\$870	31.5	DEPTH-DKB	27	69
	(tapered wood legs)	Ψ, σσ		Ψ07-0		WIDTH-DKB	27	69
	394G-PLGB	\$790	1.75	\$870	31.5	SEAT-DKB	19-22.5	48-57
	(beech plywood legs)	ψ. σσ		Ψ0. 0		HEIGHT-ADKB	35-42	89-107
	394G-PLGW	\$830	1.75	\$910	31.5	DEPTH-ADKB	27	69
	(walnut plywood legs)					WIDTH-ADKB	27	69
	394G-DKB	\$770	1.75	\$850	31.5	SEAT-ADKB	20-27	51-69
	(desk base)	ψ		4000		WEIGHT	28 lbs	
	394G-ADKB	\$850	1.75	\$930	31.5	PACK	1	
	(adjustable desk base)							
	Wood: Any standard wood fin	Note:	ard nowder coat fin	ieh		Additional metal fini	sh options:	
	Add \$150 for ferrules, eligible strictly on tap				P77 Polis	shed Chrome	Add	\$30
	Desk base (DKB) is P77 Polished Chrome five p	e five prong base with c mechanism.	asters, swivel, locl	king tilt & gas lift	P60 Sa	tin Chrome	Add	I \$40
		Memo sample required for approval prior to production.				atin Brass	Add \$60	
		G) pictured. See #1394	for matching stool		P75 An	tique Brass	Add	1\$90



396-LB MAESTRO I	LOUNGE (LOW BACK)	CC	DM	СОМВО	FABRIC	OVER/	ALL DIMENSI	ONS			
	BASE OPTIONS	PRICE \$	YDS	PRICE \$	SF		IN	CM			
	OOC TAIL O					HEIGHT	32	81			
	396-TMLG (tapered metal legs)	\$1,160	2.25	\$1,260	40.5	DEPTH	27	69			
	(1440.04		i 			WIDTH	28	71			
	396-TWLG	\$1,290				ARM 27		69			
/ 1 \	****	\$1,290	2.25 \$1,390 40.5 WEIGHT	22 lbs							
	(tapered wood legs)			<u> </u>		PACK	1				
					A	dditional metal fin	ish options:				
	Wood: Any standard wood finis	Note: h. / Metal: Any standa	ard powder coat finis	sh.	P77 Polish	ned Chrome	Add	\$30			
	Add \$150 for ferrules, eligible strictly on tape	• •	, .	atin brass only.	P60 Sati	n Chrome	22 lbs				
	Memo sample required Tapered woo		•		P70 Sa	itin Brass	Add	\$60			
		3 (· · = 0 / p. · · · ·			P75 Anti	que Brass	Add	\$90			

397-HB MAESTRO	LOUNGE (HIGH BACK)	CC	DM	СОМВО	FABRIC	OVER	ALL DIMENSI	ONS
40000	BASE OPTIONS	PRICE \$	YDS	PRICE \$	SF		IN	CM
	207 TML C					HEIGHT		102
	*** ****	\$1,260	2.5	\$1,360	45	DEPTH	28	71
	(aporou motariogo)					WIDTH	IN	71
397-TMLG (tapered metal legs) \$1,260 2.5 \$1,360 45 DEPTI WIDTI ARM (tapered wood legs) \$1,390 2.5 \$1,490 45 WEIGH PACK	ARM	27	69					
		\$1,390	2.5	\$1,490	45	WEIGHT	28 lbs	
	(PACK	1	
					А	dditional metal fin	ish options:	
	Wood: Any standard wood finish		ard powder coat finis	sh.	P77 Polisl	ned Chrome	Add	\$30
						n Chrome	Add	\$40
	Memo sample required Tapered wood	for approval prior t d legs (TWLG) pictur			P70 Sa	itin Brass	Add	\$60
					P75 Anti	que Brass	Add	\$90

398 MAESTRO TRE	END ARM	CC	OM .	СОМВО	FABRIC	OVERALL DIMENSIONS		ONS
	BASE OPTIONS	PRICE \$	YDS	PRICE \$	SF		IN	CM
	398-SMLG	\$790	2	\$890	36	HEIGHT	32.5	83
	(straight metal legs)	Ψ190		ψοσο		DEPTH	23.5	60
	398-TMLG	\$810	2	\$910	36	WIDTH	24.5	62
	(tapered metal legs)	φοιο		ΨΟΙΟ		ARM	24.5	62
	398-TWLG	\$930	2	\$1,030	36	HEIGHT-DKB	32.5 23.5 24.5 24.5 3 31.5-35 27 27 22.5-26.5 19-22.5 21 lbs 1 finish options: Add Add Add	80-89
	(tapered wood legs)	Ψοσο		ψ1,000		DEPTH-DKB	27	69
	398-PLGB	\$930	2	\$1,030	36	WIDTH-DKB	27	69
	(beech plywood legs)	4000	_	ψ.,σσσ		ARM-DKB	22.5-26.5	59-67
	398-PLGW	\$970	2	\$1,070	36	SEAT-DKB WEIGHT	19-22.5	48-57
'\	(walnut plywood legs)	4 0.0		4 1,01 0	30	WEIGHT	21 lbs	
1 1	398-DKB (desk base)	\$910	2	\$1,010	36	PACK	1	
	398-QTW (quatre wood base)	\$1,080	2	\$1,180	36			
	Wood: Any standard wood finish	Note: . / Metal: Anv standa	ard powder coat finis	sh.	Α	dditional metal fin	ish options:	
	Quatre wood base (QTW) com				P77 Polisi	hed Chrome	Add	\$30
	Add \$150 for ferrules, eligible strictly on taper Desk base (DKB) is P77 Polished Chrome fix				P60 Sati	in Chrome	Add	\$40
	n	nechanism.			P70 Sa	itin Brass	Add	\$60
	Memo sample required Straight metal legs (SMLG) o				P75 Ant	ique Brass	Add	\$90

400 LONSDALE	400 LONSDALE		OM	COL/COM	BO FABRIC	OVERA	LL DIMENSIO	NS	
	FRAME FINISH	PRICE \$	YDS	PRICE \$	SF		IN	CM	
							HEIGHT	38.5	98
	Any Standard Wood Finish	\$690	2	¢770	26	DEPTH	23	58	
	Any Standard Wood Finish \$680 2 \$770 36	WIDTH	18	46					
						WEIGHT	24 lbs		
		Note:				PACK	1		
		See #1400 for match	ning stool.						

406 BOUTIQUE	11 11 11		OM .	COL / COM	BO FABRIC	OVERA	LL DIMENSIO	NS
	FRAME FINISH	PRICE \$	YDS	PRICE \$	SF		IN	CM
						HEIGHT	18	46
	Any Standard Wood Finish	\$430	2	\$470	36	DEPTH	17	43
	Arry Standard Wood Finish	φ430	2	φ470	36	WIDTH	17	43
						WEIGHT	16 lbs	
		Note:				PACK	2	
	Custom	sizes available; pric	ing upon request.					

407 TULSA STACK	407 TULSA STACK		M	COL/COM	BO FABRIC	OVERA	LL DIMENSIO	NS
	FRAME FINISH	PRICE \$	YDS	PRICE \$	SF		IN	CM
						HEIGHT	34	86
MM _	Any Standard Wood Finish	\$590	1.75	\$660	31.5	DEPTH	21	53
	Any Standard Wood Finish	φ590	1.73	φοσο	31.5	WIDTH	20.5	52
						WEIGHT	28 lbs	
		Note:				PACK	2	
						STACKS	5	

408 TULSA ARM ST	ACK	CC	COM		BO FABRIC	OVERA	LL DIMENSIC	NS
	FRAME FINISH	PRICE \$	YDS	PRICE \$	SF		IN	CM
						HEIGHT	34	86
	Any Standard Wood Finish	\$690	1.75	\$760	31.5	DEPTH	21	53
	Any Standard Wood Finish	\$690	1.75	\$760	31.5	WIDTH	24	61
K						ARM	26.5	67
1		Note:				WEIGHT	28 lbs	
1						PACK	1	
						STACKS	4	

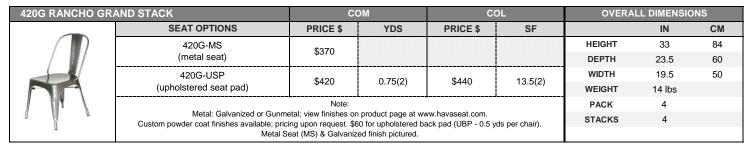
413 BRONX		CC	OM	C	OL	OVERA	LL DIMENSIO	NS
	SEAT OPTIONS	PRICE \$	YDS	PRICE \$	SF		IN	CM
	413-UPOS (uph pullover seat)	\$600	0.75(2)	\$620	13.5(2)	HEIGHT	30.5	77
	413-USP (upholstered seat pad)	\$720	0.75(2)	\$740	13.5(2)	DEPTH	19.5	50
	413-WS (wood seat)	\$680				WIDTH	24	61
		Note:				WEIGHT	24 lbs	
1 1		ood: Any standard v head trim on uphols		(USP).		PACK	1	
		ad (USP) pictured. S						

415 BUFFALO		CC	M	Co	OL	OVERA	LL DIMENSIO	NS
	SEAT OPTIONS	PRICE \$	YDS	PRICE \$	SF		IN	CM
	415-UPOS (uph pullover seat)	\$680	0.75(2)	\$700	13.5(2)	HEIGHT	30.5	77
	415-USP (upholstered seat pad)	\$800	0.75(2)	\$820	13.5(2)	DEPTH	19.5	50
	415-WS (wood seat)	\$760				WIDTH	24.5	62
111111		Note:		<u> </u>		WEIGHT	24 lbs	
וין ו		lood: Any standard v		(USP)		PACK	1	
,	Add \$120 for nail head trim on upholstered seat pad only (USP). Wood seat (WS) pictured. See #1415 for matching stool.							

416 FRESNO		WOOD B.	ACK (WB)	UPH BACK	PAD (UBP)	OVERA	LL DIMENSIC	NS
_	SEAT OPTIONS	PRICE \$	YDS	PRICE \$	YDS		IN	CM
	416-UPOS (uph pullover seat)	\$580	0.75(2)	\$650	0.75	HEIGHT	33	84
	416-UWRS (uph wrapped seat)	\$620	2(2)	\$690	2.75(2)	DEPTH	19.5	50
	416-USP (upholstered seat pad)	\$700	0.75(2)	\$770	0.75	WIDTH	20	51
	416-WS (wood seat)	\$660				WEIGHT	22 lbs	
M	W Add \$120 for nail Wood seat (WS) & woo			PACK	2			

417 RAMA		CC	DM	COL / COM	BO FABRIC	OVERA	LL DIMENSIO	NS
	FRAME FINISH	PRICE \$	YDS	PRICE \$	SF		IN	CM
						HEIGHT	31	79
	Any Standard Douglar Coat Finish	\$690	1.75	\$840	31.5	DEPTH	23	58
	Any Standard Powder Coat Finish	2030	1.75	φο40	31.5	WIDTH	20	51
						WEIGHT	40 lbs	
		Note:				PACK	1	
	:	See #1417 for match	ning stool.					

420 RANCHO STAC	K	CC	M	CO	L	OVERA	LL DIMENSIC	NS
	SEAT OPTIONS	PRICE \$	YDS	PRICE \$	SF		IN	CM
	420-MS	\$340				HEIGHT	33	84
	(metal seat)	φ340		j		DEPTH	21	53
	420-USP	\$390	0.5(2)	(2) \$400 9(2)	WIDTH	17.5	44	
AA	(upholstered seat pad)	nolstered seat pad)	0.5(2)	\$400	9(2)	WEIGHT	11 lbs	
/ ///		Note:				PACK	4	
	Metal: Galvanized or Gun	metal; view finishes on er coat finishes availal				STACKS	4	
		ipholstered back pad (
	Upholstered seat pad (USF	P) & Gunmetal finish pi	ctured. See #1420	for matching stool.				



425 BERGSON	425 BERGSON		OM	COL / COM	BO FABRIC	OVERA	LL DIMENSIO	NS
	SEAT OPTIONS	PRICE \$	YDS	PRICE \$	SF		IN	CM
	425-UPOS	\$640	1.5	\$680	27	HEIGHT	33 19.5 20 23 lbs	84
	(upholstered pullover seat)	Ψ040	1.5	Ψοσο		DEPTH	19.5	50
	425-UWRS	\$640 \$690	2	\$710	36	WIDTH	20	51
I III	(upholstered wrapped seat)		2	\$710	30	WEIGHT	23 lbs	
\	Wood: Any standar	Note: d wood finish. Standa	ard with fully upholet	arad back		PACK	2	
ı	Upholstered wrapped							

426 TUSCANY		C	OM	COL/COM	BO FABRIC	OVERA	LL DIMENSIC	NS
	SEAT & BACK OPTIONS	PRICE \$	YDS	PRICE \$	SF		IN	CM
	426-US / UB (upholstered seat & uph back)	\$420	1	\$480	18	HEIGHT DEPTH	34 19.5	86 50
	426-US / WBM (upholstered seat & maple wood back)	\$490	0.75(2)	\$550	13.5(2)	WIDTH	18.5 32 lbs	47
PP	426-WSM / WBM (maple wood seat & maple wood back)	\$550				PACK	2	
1 1, 1	426-WSW / WBW (walnut wood seat & walnut wood back)	\$650						
	Wood: Any standard w For live edge se Wood seat (WS) & woo	at & back, \$790 for	maple & \$890 for v	alnut.				

429 SCHOLAR		CC	OM	COL/COM	BO FABRIC	OVERA	LL DIMENSIO	NS
	SEAT & BACK OPTIONS	PRICE \$	YDS	PRICE \$	SF		IN	CM
	429-WS / WB (wood seat & wood back)	\$500				HEIGHT	32.5 19.5	83 50
	429-UPOS / WB (uph pullover seat & wood back)	\$500	0.75(2)	\$520	13.5(2)	WIDTH	20 20 lbs	51
	429-USP / WB (uph seat pad & wood back)	\$570	0.75(2)	\$590	13.5(2)	PACK	2	
	429-USP / UBP (uph seat pad & uph back pad)	\$640	0.75	\$680	13.5			
		<u></u>			A	dditional metal fin	ish options:	
		Note:			P77 Polish	ned Chrome	Add	\$40
	Wood: Any standard wood finish		0.75(2) \$520 13.5(2) WEIGHT 20 lbs 0.75(2) \$590 13.5(2) 0.75 \$680 13.5 Additional metal finish options: P77 Polished Chrome Add				\$50	
	Wood seat (WS) & wood back (V	VB) pictured. See #1	429 for matching st	ool.	P70 Sa	tin Brass	Add	\$90
					P75 Anti	que Brass	Add \$	\$130

438 SPRINT		C	OM	COL / COM	BO FABRIC	OVERA	LL DIMENSIO	NS
	SEAT & BACK OPTIONS	PRICE \$	YDS	PRICE \$	SF		IN	CM
	438-WS / WB	\$500				HEIGHT	32	81
	(wood seat & wood back)	ΨΟΟΟ				DEPTH	19	48
	438-UPOS / WB	\$500	0.75(2)	\$520	13.5(2)	WIDTH	17.5	44
	(uph pullover seat & wood back)	Ψ500	0.73(2)	Ψ320	13.3(2)	WEIGHT	20 lbs	
HE	438-USP / WB	\$570	0.75(2)	\$590	13.5(2)	PACK	1 19 1 17.5 T 20 lbs	
	(uph seat pad & wood back)	φο, σ	0.70(2)	φοσσ	10.0(2)			
' \	438-USP / UBP (uph seat pad & uph back pad)	\$640	1	\$680	18			
		L	L	1	A	dditional metal fin	ish options:	
		Note:			P77 Polish	ed Chrome	Add	\$40
	Wood: Any standard wood finish Wood seat (WS)	. / Metal: Any standa & wood back (WB) r		sh.	P60 Satir	n Chrome	Add	\$50
	` ,	B for matching stool.			P70 Sa	tin Brass	Add	\$90
					P75 Antio	que Brass	Add \$	\$130

440 BLAKE		CC	DM	COL/COM	BO FABRIC	OVERA	LL DIMENSIO	NS
	FRAME FINISH	PRICE \$	YDS	PRICE \$	SF		IN	CM
						HEIGHT	33	84
PP.	Any Standard Wood Finish	\$890	1.75	\$940	31.5	DEPTH	22	56
	Any Standard Wood Finish	φοσο	1.73	Φ940	31.5	WIDTH	22	56
						WEIGHT	23 lbs	
		Note:				PACK	1	
		See #1440 for match	ning stool.					

441 BLAKE ARM		CC	M	COL / COM	BO FABRIC	OVERA	LL DIMENSIO	NS
	FRAME FINISH	PRICE \$	YDS	PRICE \$	SF		IN	CM
						HEIGHT	33	84
	Any Standard Wood Finish	\$980	2.5	\$1,030	4E	DEPTH	22	56
	Any Standard Wood Finish	Φ900	2.5	\$1,030	45	WIDTH	22	56
						ARM	26	66
1 .1 1		Note:				WEIGHT	25 lbs	
	:	See #1441 for match	ning stool.			PACK	1	

443 OSLO	443 OSLO		ACK (WB)	UPH BACK	PAD (UBP)	OVERA	LL DIMENSIO	NS
	DESCRIPTION	PRICE \$	YDS	PRICE \$	YDS		IN	CM
	443-STK	\$530	0.75(2)	0.75(2) \$590	0.75	HEIGHT	31.5	80
	(stack)	ψοσο	0.73(2)		0.75	DEPTH 21 WIDTH 19	21	53
	443-NSTK	\$ E20	0.75(2)	\$590	0.75	WIDTH	19	48
	(non-stack)	\$530	0.75(2) \$590	\$590	0.75	WEIGHT	13 lbs	
11, /	10.	Note: Wood: Any standard wood finish.						
	Non-stack (NSTK) & wo			natching stool.		STACKS	5	

444 OSLO ARM		WOOD B	ACK (WB)	UPH BACK	PAD (UBP)	OVERA	LL DIMENSIC	NS
	DESCRIPTION	PRICE \$	YDS	PRICE \$	YDS		IN	CM
	444-STK	\$630	1(2)	\$690	1	HEIGHT	31.5	80
	(stack)	1(2) \$656	φοσο	<u>'</u>	DEPTH	22.5	57	
	444-NSTK	\$630	1(2)	\$690	1	WIDTH	22	56
	(non-stack)	φοσο	1(2)	φυσυ	<u> </u>	ARM	25.5	65
1 11 1		Note:				WEIGHT	16 lbs	
'		ood: Any standard				PACK	1	
	Non-stack (NSTK) & wood b	ack (WB) pictured.	See #1443 for match	ning armless stool.		STACK	3	

445 MOSCATO		CC	OM	COL/COM	BO FABRIC	OVERA	OVERALL DIMENSIONS		
	FRAME FINISH	PRICE \$	YDS	PRICE \$	SF		IN	CM	
						HEIGHT	32	84	
	Any Standard Wood Einigh	\$890	1.75	\$940	31.5	DEPTH	21.5	55	
	Any Standard Wood Finish \$890 1.75 \$940 31.5	WIDTH	22	56					
rna						WEIGHT	21 lbs		
1 ' 1 1		Note:				PACK	1		
· I		See #1445 for match	ning stool.						

446 MOSCATO ARM	Л	CC	OM	COL / COM	BO FABRIC	OVERA	LL DIMENSIO	NS
	FRAME FINISH	PRICE \$	YDS	PRICE \$	SF		IN	CM
						HEIGHT	32	84
	Any Standard Wood Finish	\$980	2.5	\$1,030	45	DEPTH	21.5	58
	Ally Standard Wood Fillish	φθου	2.5	\$1,030	45	WIDTH	22	53
						ARM	26.5	66
1 1 11		Note:				WEIGHT	24 lbs	
	:	See #1446 for match	ning stool.			PACK	1	

447 IBIZA		CC	OM .	COL/COM	BO FABRIC	OVERA	LL DIMENSIO	NS
	FRAME FINISH	PRICE \$	YDS	PRICE \$	SF		IN	CM
						HEIGHT	33.5	85
	Any Standard Wood Finish	\$890	2.25	\$940	40.5	DEPTH	23	58
	Ariy Standard Wood Firiisii	\$090	2.25	Φ940		WIDTH	22.5	57
						WEIGHT	21 lbs	
1 1, 1		Note:		PACK	1			
	:	See #1447 for match	ning stool.					

451 AMALFI ARM		CC	OM	COL / COME	BO FABRIC	OVERA	LL DIMENSIO	ONS
	SEAT & BACK OPTIONS	PRICE \$	YDS	PRICE \$	SF		IN	CM
	451-WS / WB (wood seat & wood back)	\$970				HEIGHT	31	79
	´					DEPTH	21	53
A	451-UPOS / WB (uph pullover seat & wood back)	\$1,000	0.5(2)	\$1,050	9(2)	WIDTH	21.4 ? lbs	54
	451-USP / WB (uph seat pad & wood back)	\$1,060	0.5(2)	\$1,210	9(2)	PACK	?	
1 . 1	451-UBP / WS (uph back pad & wood seat)	\$1,140	0.5(2)	\$1,290	9(2)			
-	451-USP / UBP (uph seat pad & uph back pad)	\$1,250	1	\$1,330	18			
		Note: Vood: Any standard v ad (USP) & upholster		P) pictured.				

452 NEWTON STAC	CK	C	OM	COL/COM	COL / COMBO FABRIC OVERALL DIM			DNS
	FRAME FINISH	PRICE \$	YDS	PRICE \$	YDS		IN	CM
						HEIGHT	33	84
	Any standard powder coat finish.	\$460	2	\$510	36	DEPTH	21.5	55
	Any standard powder coat linish.	Ψ+00	2	Ψ510	30	WIDTH	18	46
						WEIGHT	20 lbs	
		Note:				PACK	2	
1 1 ,		nder-seat ganging d chair dolly available		t.		STACKS	5	
•	11 1		71 1 1					

454 PYRAMID		CC	OM .	COL/COM	BO FABRIC	OVERA	LL DIMENSIO	NS
	FRAME FINISH	PRICE \$	YDS	PRICE \$	SF		IN	CM
1						HEIGHT	34	86
	Any Standard Wood Finish	\$700	2	\$780	36	DEPTH	23	58
	Any Standard Wood Finish	\$700	2	\$760	30	WIDTH	18	46
МИ						WEIGHT		
1 1		Note:				PACK	2	
		See #1454 for match	ning stool.					

457 VERSAILLES			M	COL / COM	BO FABRIC	OVERA	LL DIMENSIO	NS
	FRAME FINISH	PRICE \$	YDS	PRICE \$	SF		IN	CM
						HEIGHT	34	86
M	Any Standard Wood Finish	\$670	1.5	\$740	27	DEPTH	23	58
	Any Standard Wood Finish	φ670	1.5	Φ740	27	WIDTH	19	48
						WEIGHT	12 lbs	
1 r \		Note:	PACK 1					
		See #1457 for match	ning stool.					

458 VERSAILLES A	RM	CC	OM	COL/COM	BO FABRIC	OVERA	LL DIMENSIO	ONS
	FRAME FINISH	PRICE \$	YDS	PRICE \$	SF		IN	CM
				HEIGHT	35	89		
	Any Standard Wood Finish	\$870	1.75	\$940	31.5	DEPTH	23.5	60
	Any Standard Wood Finish	φο/υ	1.75	ψ 34 0	31.5	WIDTH	24	61
						ARM (H)	26.5	67
	F					SEAT (H)	18.5	47
. /	See	Note: #1457 for matching	armless stool.			WEIGHT	15 lbs	
•		g				PACK	1	

459 VERSAILLES L	OUNGE	CC	OM	COL/COM	BO FABRIC	OVERAI	LL DIMENSIO	NS
	FRAME FINISH	PRICE \$	YDS	PRICE \$	SF		IN	CM
						HEIGHT	32	81
	Any Standard Wood Finish	\$990	2	\$1,060	36	DEPTH	25	64
	Any Standard Wood Finish	\$990	2	\$1,060	30	WIDTH	27.5	70
						ARM (H)	24	61
וידו		Note:				SEAT (H)	17	43
,						WEIGHT	17 lbs	
•						PACK	1	

460 ZEN STACK	460 ZEN STACK		M	Co	OL	OVERA	LL DIMENSIO	NS
	FRAME FINISH	PRICE \$	YDS	PRICE \$	SF		IN	CM
						HEIGHT	30	76
	Any Standard Wood Finish	¢1 200	0.75(2)	¢1 210	13 5/3\	DEPTH	21	53
	Ariy Standard Wood Firiish	Standard Wood Finish \$1,290 0.75(2) \$1,310 13.5(2)	WIDTH	23.5	60			
1 \ 1 \	\					WEIGHT	23.5 14 lbs	
1 1 1		Note:				PACK	1	
	:	See #1460 for match	ning stool.			STACK	4	

461 ZEN ARM STAC	CK	CC	M	C	DL	OVERA	OVERALL DIMENSIONS			
	FRAME FINISH	PRICE \$	YDS	PRICE \$	SF		IN	CM		
6								HEIGHT	30	76
	Any Standard Wood Finish	\$1,430	1(2)	\$1,450	18(2)	DEPTH	21	53		
	Any Standard Wood Finish	ψ1,400	1(2)	Ψ1,400	10(2)	WIDTH	24	61		
						ARM (H)	26.5			
' \						WEIGHT	15 lbs			
	See	Note: #1460 for matching	armless stool.			PACK	1			
,						STACK	3			

462 ZEN LOUNGE		CC	OM	C	OL	OVERA	LL DIMENSIC	ONS
	FRAME FINISH	PRICE \$	YDS	PRICE \$	SF		IN	CM
						HEIGHT	29	74
	Any Standard Wood Finish	\$1,830	1.5	\$1,860	27	DEPTH	23.5	60
	Arry Standard Wood Firinsii	φ1,630	1.5	\$1,000	21	WIDTH	27.5	70
						ARM (H)	25	64
1, 1,		Note:				SEAT (H)	17	43
						WEIGHT	24 lbs	
~						PACK	1	

466 VERONA ARM		CC	DM	OVERALL DIMENSIONS		
	FRAME FINISH	PRICE \$	YDS		IN	CM
				HEIGHT	33.5	85
		\$1,160		DEPTH	23	58
	Any Standard Wood Finish		1.75	WIDTH	23.5	60
			1.73	SEAT H	19	48
1 '1				ARM H	27	69
,				WEIGHT	22 lbs	
l	Momo samplo	Note: required for approval prior to produc	PACK	1		
	wiemo sampie	required for approval prior to produc	aion.			

467 LONDON		COM		COL / COMBO FABRIC		OVERALL DIMENSIONS		
	BACK OPTIONS	PRICE \$	YDS	PRICE \$	SF		IN	CM
	467-OVB (outside veneer back)					HEIGHT	33	84
		\$910	1	\$980	18	DEPTH	22	56
			'	ψ900	WIDTH	20.5	52	
						WEIGHT	25 lbs	
1 . 1 .		Note:				PACK	1	
. 1	Wood: Any standard wood finish.							

468 FONTANA		Co	OM	OVER	ALL DIMENSION	ONS		
	BASE OPTIONS	PRICE \$	YDS		IN	CM		
	468-STLG (slim tapered metal legs)	\$490	1.5	HEIGHT DEPTH	33 22	84 56		
PI	468-WLG (wood legs)	\$730	1.5	WIDTH	19 16 lbs	48		
	468-LBWG (low back wood legs)	\$730	1.5	PACK	1			
				Additional bases/met	al finish options	s:		
		Note:		STLG (slim tapere	STLG (slim tapered metal legs)			
	Wood: Any standard wood finish.	. / Metal: Any standard powder coat finis	ih. P	77 Polished Chrome	\$5	40		
		B for matching stool. gs (WLG) pictured.		P60 Satin Chrome	\$5	50		
	vvood le	33 (WEO) pictured.		P70 Satin Brass	\$5	90		
				P75 Antique Brass	\$6	40		

469 FONTANA ARM		CC	DM	OVERALL DIMENSIONS			
	FRAME FINISH	PRICE \$	YDS		IN	CM	
		\$970		HEIGHT	33	84	
Anv				DEPTH	23	58	
	Any Standard Wood Finish		1.5	WIDTH	22	56	
			1.5	SEAT H	19	48	
				ARM H	26	66	
,				WEIGHT	20 lbs		
870	Note:						
	See #1468 for matching armless stool.						

470 SAMMY		COM		COL / COMBO FABRIC		OVERALL DIMENSIONS		
	FRAME FINISH	PRICE \$	YDS	PRICE \$	SF		IN	CM
						HEIGHT	33	84
	Any Standard Wood Finish	\$750	1.5	\$810	27	DEPTH 27	21.5	55
			1.5	φοιυ	21	WIDTH	19	48
riri						WEIGHT	16 lbs	
1 1 1		Note:				PACK	1	
'	;	See #1470 for matching stool.						

472 MADRID STAC	K	COM		COL / COMBO FABRIC		OVERALL DIMENSIONS		NS
	BACK OPTIONS	PRICE \$	YDS	PRICE \$	SF		IN	CM
						HEIGHT	32	81
All the management of the second	472-WB	\$590	0.75(2)	\$610	13.5(2)	12 5(2) DEPTH	22	56
2	(wood back)		0.75(2)	0.73(2) \$610	φοιο	13.3(2)	WIDTH	19
						WEIGHT	14 lbs	
1 1 .		Note:				PACK	1	
		See #1472 for matching stool.					4	

473 OLA STACK		C	ОМ	COL / COM	BO FABRIC	OVERALL DIMENSIONS		NS
	BACK OPTIONS	PRICE \$	YDS	PRICE \$	SF		IN	CM
	470 WO					HEIGHT	32.5	83
	473-WS (wood seat)	\$700				DEPTH	21	53
						WIDTH	18.5	47
	470 HOD					WEIGHT	18 lbs	
	473-USP (upholstered seat pad)	\$740	0.75(2)	\$760	13.5(2)	PACK	1	
1111	(apriorstored seat pad)							
		Note:						
	See #1473 for matching stool. Wood seat (WS) pictured.							

475 ELIAS		COM		COL / COMBO FABRIC		OVERALL DIMENSIONS		NS
	FRAME FINISH	PRICE \$	YDS	PRICE \$	SF		IN	CM
Any Standa			1 000			HEIGHT	31	79
	Any Standard Wood Finish	\$1,090		\$1,140	\$1.140 18	DEPTH	21	53
	Arry Standard Wood Fillish	ψ1,090	'	ψ1,140	10	WIDTH	21.5	55
HH						WEIGHT	16 lbs	
		Note:		±		PACK	1	

477 STEFANIA		СОМ		COL / COMBO FABRIC		OVERALL DIMENSIONS		
	BACK OPTIONS	PRICE \$	YDS	PRICE \$	SF		IN	СМ
	477-WB	\$750	0.75(2)	\$780	13.5(2)	HEIGHT	31.5	80
	(wood back)	\$750 0.75(2)	Ψ100	10.0(2)	DEPTH	20	51	
	477-UBP	\$850	1	\$880	18	WIDTH	20.5	52
	(upholstered back pad)	φου	'	φοου	10	WEIGHT	17 lbs	
\		Note:	ad finiah			PACK	1	
ı	Upholstered back p	ood: Any standard v ad (UBP) pictured. S		ing stool.				

478 PRIMA STACK		COM		COL / COMBO FABRIC		OVERALL DIMENSIONS		
	BACK OPTIONS	PRICE \$	YDS	PRICE \$	SF		IN	CM
	478-WB	\$780	2(2)	\$800	36(2)	HEIGHT	30.7	78
	(wood back)		2(2)	2(2) \$600	φουυ 30(2)	DEPTH	22.4	57
	478-UB	\$780	2	\$800	36	WIDTH	21.3	54
1 11 1	(upholstered back)	Ψ/00	2	φουυ	30	WEIGHT	17.5 lbs	
1 1 1	10.	Note: 'ood: Any standard v	wood finish			PACK	1	
		k (UB) pictured. See		y stool.		STACK	3	

479 MONTAUK		CC	OM .	COL		OVERALL DIMENSIONS		
	FRAME FINISH	PRICE \$	YDS	PRICE \$	SF		IN	CM
						HEIGHT	32	81
	Any Standard Wood Finish	\$900	1.75 (3)	\$980	31.5 (3)	DEPTH	17	43
		\$900			31.3 (3)	WIDTH	18	46
						WEIGHT	19 lbs	
1 '11						PACK	1	
' '	Meta	Note: I: Any standard pow	der coat finish.					
		, p						

487 PARADISO ARI	VI	COM		COL		OVERALL DIMENSIONS		
	FRAME FINISH	PRICE \$	YDS	PRICE \$	SF		IN	CM
		\$990				HEIGHT	34	86
						DEPTH	21	53
	Any Standard Wood Finish		1.5	N/A 27	WIDTH	23	58	
			İ		ARM	ARM	27	69
						WEIGHT	21 lbs	
		Note:		•		PACK	1	
•								

490-80 VEGA STAC	K	COM		Co	OL	OVERALL DIMENSI		NS
	FRAME FINISH	PRICE \$	YDS	PRICE \$	SF		IN	CM
						HEIGHT	33.5	85
(SILLIA)	Any Standard Wood Finish	\$590	1(2)	\$620	18(2)	DEPTH	20.5	52
	Any Standard Wood Finish	\$590	1(2)	\$620	10(2)	WIDTH	19	48
						WEIGHT	19 24 lbs	
1 1 1		Note:		PACK	2			
	S	ee #1490-80 for mat	ching stool.			STACKS	5	

490-81 AVENTURA	STACK	CC	M	COL/COM	BO FABRIC	OVERA	LL DIMENSIO	NS
	FRAME FINISH	PRICE \$	YDS	PRICE \$	SF		IN	CM
						HEIGHT	33.5	85
A	Any Standard Wood Finish	\$610	1.5	\$650	27	DEPTH	20.5	52
	Any Standard Wood Finish	φοιο	1.5	ψοσο	21	WIDTH	19	48
						WEIGHT	24 lbs	
	" 1	Note:				PACK	2	
	Si	ee #1490-81 for mat	ching stool.			STACKS	5	

490-82 SUKI STACK	490-82 SUKI STACK		OM	Co	OL	OVERA	LL DIMENSIO	NS
	FRAME FINISH	PRICE \$	YDS	PRICE \$	SF		IN	CM
						HEIGHT	33.5	85
	Any Standard Wood Finish	\$580	1/2\	\$610	18(2)	DEPTH	20.5	52
	Any Standard Wood Finish	φ500	1(2)	\$610	10(2)	WIDTH	19	48
	2					WEIGHT	24 lbs	
1 1		Note:		*	'	PACK	2	
		See #1490-82 for mat	ching stool.			STACKS	5	

490-83 ARAMIS ST	ACK	CC	OM	COL/COM	BO FABRIC	OVERA	LL DIMENSIO	NS
	FRAME FINISH	PRICE \$ YDS PRICE \$ SF		SF		IN	CM	
						HEIGHT	33.5	85
	Any Standard Wood Finish	\$620	1.5	\$660	27	DEPTH	20.5	52
	Any Standard Wood Fillish	Ψ020	1.5	φ000	21	WIDTH	19	48
						WEIGHT	24 lbs	
1 1 1		Note:		-		PACK	2	
	S	ee #1490-83 for mat	ching stool.			STACKS	5	

490-84 ESSEX STA	СК	CC	M	COL / COM	BO FABRIC	OVERA	OVERALL DIMENSIONS		
	FRAME FINISH	PRICE \$	YDS	PRICE \$	SF		IN	CM	
					İ	HEIGHT	33.5	85	
	Any Standard Wood Finish	\$630	1.25	\$670	22 F	DEPTH	20.5	52	
	Any Standard Wood Finish	φοσο	1.25	φ0/0	22.5	WIDTH	19	48	
						WEIGHT	24 lbs		
		Note:				PACK	2		
	Se	ee #1490-84 for mat	ching stool.			STACKS	5		

490-85 HAVANA ST	ACK	CC	OM .	C	OL	OVERA	LL DIMENSIO	NS
	FRAME FINISH	PRICE \$	YDS	PRICE \$	SF		IN	CM
						HEIGHT	33.5	85
	Any Standard Wood Finish	\$620	1(2)	\$650	18(2)	DEPTH	20.5	52
	Any Standard Wood Finish	ψ020	1(2)	φ030	10(2)	WIDTH	19	48
						WEIGHT	24 lbs	
		Note:				PACK	2	
	Si	ee #1490-85 for mat	ching stool.			STACKS	5	

490-86 SOHO STAC	K	CC	OM .	C	OL	OVERA	LL DIMENSIO	NS
	FRAME FINISH	PRICE \$	YDS	PRICE \$	SF		IN	CM
						HEIGHT	33.5	85
	Any Standard Wood Finish	\$620	1(2)	\$650	19(2)	DEPTH	20.5	52
	Ally Standard Wood Fillish	φ020	1(2)	φ030	18(2)	WIDTH	19	48
						WEIGHT	24 lbs	
		Note:				PACK	2	
	S	ee #1490-86 for mat	ching stool.			STACKS	5	

490-87 TOGO STAC	CK	CC	OM	C	OL	OVERA	LL DIMENSIC	NS
	FRAME FINISH	PRICE \$	YDS	PRICE \$	SF		IN	СМ
					18(2)	HEIGHT	33.5	85
	Any Standard Wood Finish	\$570	1(2)	\$600		DEPTH	20.5	52
	Ally Standard Wood Fillish	φ570	1(2)	\$600	10(2)	WIDTH	19	48
					ļ	WEIGHT	24 lbs	
		Note:	<u> </u>			PACK	2	
	5	See #1490-87 for mat	ching stool.			STACKS	5	

490-88 TRIBECA ST	TACK	CC	DM	C	OL	OVERA	LL DIMENSIO	NS
Marine Control	FRAME FINISH	PRICE \$	YDS	PRICE \$	SF		IN	CM
						HEIGHT	33.5	85
	Any Standard Wood Finish	\$620	1(2)	\$650	19/2)	DEPTH	20.5	52
	Any Standard Wood Finish	\$020	1(2)	φ050	18(2)	WIDTH	19	48
7						WEIGHT	24 lbs	
		Note:			,	PACK	2	
	Se	ee #1490-88 for mat	ching stool.			STACKS	5	

490-89 GLEE STAC	K	CC	M	COL / COM	BO FABRIC	OVERA	LL DIMENSIO	NS
	FRAME FINISH	PRICE \$	YDS	PRICE \$	SF		IN	CM
						HEIGHT	33.5	85
	Any Standard Wood Finish	\$630	1.5	\$670	27	DEPTH	20.5	52
	Any Standard Wood Finish	φοσο	1.5	\$670	21	WIDTH	19	48
						WEIGHT	24 lbs	
		Note:				PACK	2	
•	So	ee #1490-89 for mate	ching stool.			STACKS	5	

491-80 VEGA ARM	STACK	CC	M	C	OL	OVERA	LL DIMENSIC	NS
Prince of the Control	FRAME FINISH	PRICE \$	YDS	PRICE \$	SF		IN	CM
						HEIGHT	33.5	85
	Any Standard Wood Finish	\$690	1(2)	\$720	18(2)	DEPTH	20.5	52
	Any Standard Wood Finish	Ψ090	1(2)	Ψ120	10(2)	WIDTH	23	58
						ARM	26	66
						WEIGHT	28 lbs	
	See #	Note: 1490-80 for matchin	a armless stool.			PACK	2	
•						STACKS	4	

491-81 AVENTURA	ARM STACK	CC	OM	COL/COM	BO FABRIC	OVERA	LL DIMENSIC	NS
	FRAME FINISH	PRICE \$	YDS	PRICE \$	SF		IN	CM
						HEIGHT	33.5	85
	Any Standard Wood Finish	\$710	1.5	\$750	27	DEPTH	20.5	52
	Ally Standard Wood Fillish	ΨΠΟ	1.5	Ψ130	21	WIDTH	23	58
RIS						ARM	26	66
						WEIGHT	28 lbs	
	See #	Note: 1490-81 for matchin	a armless stool.			PACK	2	
•			3			STACKS	4	

491-82 SUKI ARM S	TACK	CC	OM	Co	OL	OVERA	LL DIMENSIC	NS
	FRAME FINISH	PRICE \$	YDS	PRICE \$	SF		IN	CM
						HEIGHT	33.5	85
	Any Standard Wood Finish	\$680	1(2)	\$710	18(2)	DEPTH	20.5	52
	Any Standard Wood Finish	φοσο	1(2)	Ψίτο	10(2)	WIDTH	23	58
						ARM	26	66
						WEIGHT	28 lbs	
	See #	Note: 1490-82 for matchin	g armless stool.			PACK	2	
	933 "		g			STACKS	4	

491-83 ARAMIS AR	M STACK	CC	OM	COL/COM	BO FABRIC	OVERA	LL DIMENSIC	ONS
	FRAME FINISH	PRICE \$	YDS	PRICE \$	SF		IN	CM
						HEIGHT	33.5	85
	Any Standard Wood Finish	\$720	1.5	\$760	27	DEPTH	20.5	52
	Arry Standard Wood Finish	φ/20	1.5	\$700	21	WIDTH	23	58
1						ARM	26	66
						WEIGHT	28 lbs	
	See #	Note: 1490-83 for matchin	g armless stool.			PACK	2	
			9			STACKS	4	

491-84 ESSEX ARM	STACK	CC	OM	COL/COM	BO FABRIC	OVERA	LL DIMENSIC	NS
	FRAME FINISH	PRICE \$	YDS	PRICE \$	SF		IN	CM
						HEIGHT	33	84
	Any Standard Wood Finish	\$730	1.25	\$770	22.5	DEPTH	20	51
	Any Standard Wood Finish	Ψίσο	1.25	ΨΠΟ	22.5	WIDTH	23	58
1						ARM	26	66
						WEIGHT	28 lbs	
	See #	Note: 1490-84 for matchin	g armless stool.			PACK	2	
						STACKS	4	

491-85 HAVANA AR	M STACK	CC	OM	Co	DL	OVERA	LL DIMENSIO	NS
1 Sec. 2 1 100 10	FRAME FINISH	PRICE \$	YDS	PRICE \$	SF		IN	CM
						HEIGHT	33.5	85
	Any Standard Wood Finish	\$720	1(2)	\$750	18(2)	DEPTH	20.5	52
	Any Standard Wood Finish	φ120	1(2)	\$750	10(2)	WIDTH	23	58
2						ARM	26	66
						WEIGHT	28 lbs	
, ,	See #	Note: 1490-85 for matchin	g armless stool.			PACK	2	
			3			STACKS	4	

491-86 SOHO ARM	STACK	CC	OM	C	OL	OVERA	LL DIMENSIC	NS
	FRAME FINISH	PRICE \$	YDS	PRICE \$	SF		IN	CM
						HEIGHT	33.5	85
	Any Standard Wood Finish	\$730	1(2)	\$760	18(2)	DEPTH	20.5	52
	Ally Standard Wood Fillish	Any Standard Wood Finish	1(2)	Ψίσο	10(2)	WIDTH	23	58
2						ARM	26	66
T						WEIGHT	28 lbs	
	See #	Note: 1490-86 for matchin	a armless stool.			PACK	2	
U.	-					STACKS	4	

491-87 TOGO ARM	STACK	CC	OM	Co	OL	OVERA	LL DIMENSIC	NS
The State	FRAME FINISH	PRICE \$	YDS	PRICE \$	SF		IN	CM
						HEIGHT	33.5	85
	Any Standard Wood Finish	\$670	1(2)	\$700	18(2)	DEPTH	20.5	52
	Any Standard Wood Finish	φ070	1(2)	\$700	10(2)	WIDTH	23	58
						ARM	26	66
						WEIGHT	28 lbs	
	See #	Note: 1490-87 for matchin	g armless stool.			PACK	2	
	933 "		g			STACKS	4	

491-88 TRIBECA AF	RM STACK	CC	OM	C	OL	OVERA	OVERALL DIMENSIONS		
A STATE OF THE PARTY OF THE PAR	FRAME FINISH	PRICE \$	YDS	PRICE \$	SF		IN	CM	
						HEIGHT	33.5	85	
	Any Standard Wood Finish	\$720	1(2)	\$750	18(2)	DEPTH	20.5	52	
	Any Standard Wood Finish	\$720	1(2)	\$730	10(2)	WIDTH	23	58	
15						ARM	26	66	
						WEIGHT			
, I	See #	Note: 1490-88 for matchin	g armless stool.			PACK	2		
	999 "		g			STACKS	4		

491-89 GLEE ARM S	STACK	CC	OM	COL/COM	BO FABRIC	OVERA	NS	
	FRAME FINISH	PRICE \$	YDS	PRICE \$	SF		IN	CM
						HEIGHT	33.5	85
	Any Standard Wood Finish	\$730	1.5	\$780	27	DEPTH	20.5	52
	Ally Standard Wood Fillish	φ/30	1.5	φ/ου	21	WIDTH	23	58
1						ARM	26	66
						WEIGHT	28 lbs	
	See #	Note: 1490-89 for matchin	g armless stool.			PACK	2	
						STACKS	4	

505 FUSION STACE	<	CC	OM	COL / COM	BO FABRIC	OVERA	LL DIMENSIC	NS
	BACK OPTIONS	PRICE \$	YDS	PRICE \$	SF	IN		CM
III/Gan	505-OB	\$560	1(2)	\$500	\$590 18(2)	HEIGHT	34	86
	(open back)	\$26U	1(2)	Ψυσου		DEPTH	20	51
	505-UB	\$600	1	\$670	18	WIDTH 18.5	47	
	(upholstered back)		1	\$670	10	WEIGHT	25 lbs	
1 , 1	10.	Note: ood: Any standard v	wood finish			PACK	2	
		B) pictured. See #1		ool.		STACKS	5	

506 FUSION ARM S	STACK	CC	OM	COL/COM	BO FABRIC	OVERA	LL DIMENSIC	NS
	BACK OPTIONS	PRICE \$	YDS	PRICE \$	SF		IN	CM
	506-OB	\$720	1(2)	\$750	18(2)	HEIGHT	34	86
	(open back)	Ψ120	1(2)	Ψ130		DEPTH	21.5	55
	506-UB	\$780	1	\$830 18	WIDTH	24	61	
	(upholstered back)	Ψίου	'	Ψ000	10	ARM	26	66
		Note:		WEIGHT	25 lbs			
1		lood: Any standard v Jpholstered back (UE		PACK	1			
1		#1505 for matching				STACKS	4	

507 SEDONA ARM		CC	СОМ		DL	OVERALL DIMENSI		NS
PA	FRAME FINISH	PRICE \$	YDS	PRICE \$	SF		IN	CM
						HEIGHT	31.5	80
	Any Standard Wood Finish	\$1,360	2	\$1,460	36	DEPTH	23	58
	Any Standard Wood Finish	φ1,300	2	\$1,400	36	WIDTH	24	61
						ARM	28	71
		Note:				WEIGHT	25 lbs	
						PACK	1	

508 SORRENTO ARM		CC	OM	CC	DL	OVERA	LL DIMENSIO	NS
	FRAME FINISH	PRICE \$	YDS	PRICE \$	SF		IN	CM
A						HEIGHT	32	81
	Any Standard Wood Finish	\$1,030	2	\$1,130	26	DEPTH	22.5	57
	Ariy Standard Wood Firiisii	\$1,030	2	\$1,130	36	WIDTH	24	61
						ARM	26	66
		Note:				WEIGHT	27 lbs	
						PACK	1	

509 CONRAD ARM		CC	COM		COL		OVERALL DIMENSIONS		
	FRAME FINISH	PRICE \$	YDS	PRICE \$	SF		IN	CM	
						HEIGHT	32	81	
	Any Standard Wood Finish	\$1,030	1 75	¢1 100	31.5	DEPTH WIDTH ARM WEIGHT	24.5	62	
	Any Standard Wood Finish	\$1,030	1.75 \$1,100 31.5	WIDTH	25	64			
						ARM	26	66	
		Note:				WEIGHT	29 lbs		
						PACK	1		

518 LUNA ARM		CC	M	COL		OVERALL DIMENSIONS		NS
ma three at	FRAME FINISH	PRICE \$	YDS	PRICE \$	SF		IN	CM
						HEIGHT	30.5	77
	Any Standard Wood Finish	\$1,260	2.75	\$1.460	40.5	DEPTH	26	66
	Arry Standard Wood Firinsin	\$1,200	2.73	\$1,460 49.5	WIDTH	25	64	
						ARM	27	69
,	· · · · · · · · · · · · · · · · · · ·	Note:				WEIGHT	50 lbs	
						PACK	1	

519 ARISTA ARM		COM		COL		OVERALL DIMENSIONS		
	FRAME FINISH	PRICE \$	YDS	PRICE \$	SF		IN	CM
						HEIGHT	31	79
and the same of th	Any Standard Wood Einigh	\$1,090	2.25	\$1,240	40 E	DEPTH	26	66
	Any Standard Wood Finish	\$1,090	2.25	Ψ1,240	40.5	WIDTH	25.5	65
						ARM	25	64
1 7		Note:				WEIGHT	35 lbs	
, ,		100.				PACK	1	

521 MIRAGE LOUN	IGE	CC	OM	COL/COM	BO FABRIC	OVERA	LL DIMENSIO	NS
	FRAME FINISH	PRICE \$	YDS	PRICE \$	SF		IN	CM
						HEIGHT	33	84
	Any Standard Wood Finish	\$1,290	5	\$1,460	90	DEPTH	25	64
	Arry Standard Wood Finish	φ1,290	3	\$1,460 90	WIDTH	27	69	
						ARM	25	64
1						WEIGHT	35 lbs	
						PACK	1	

522 CYPRESS ARM	1	CC	OM .	COL / COM	BO FABRIC	OVERALL DIMENSIONS		NS
The state of the	FRAME FINISH	PRICE \$	YDS	PRICE \$	SF		IN	CM
						HEIGHT	37.5	95
LT	Any Standard Wood Finish	\$800	2.25	\$870	40.5	DEPTH	23.5	60
	Ally Standard Wood Fillish	φουσ	2.23	\$870 40.5	WIDTH	22.5	57	
			İ			ARM	23.5	60
		Note:				WEIGHT	30 lbs	
'	See	#1523 for matching	armless stool.			PACK	1	

523 CYPRESS		CC	COM COL / COMBO FAB		BO FABRIC	OVERA	LL DIMENSIO	NS
	FRAME FINISH	PRICE \$	YDS	PRICE \$	SF		IN	CM
					40.5	HEIGHT	37.5	95
	Any Standard Wood Finish	\$680	2.25	\$750		DEPTH	23.5	60
	Arry Standard Wood Finish	φυου	2.23	\$750 40.5	WIDTH	18	46	
717						WEIGHT	24 lbs	
		Note: See #1523 for matching stool.				PACK	1	

530 ESPLANADE S	STACK	VENEER SHELL	OVERA	LL DIMENSIC	NS
	SHELL OPTIONS	PRICE \$		IN	CM
	530-VMP (maple)	\$490	HEIGHT	32	81
1920	530-USP (upholstered seat pad)	Add \$80 to applicable veneer shell above/ 0.75(2) yds	DEPTH	19	48
	*530-ISHPR (inside shell pad w/rib)	Add \$200 to applicable veneer shell above/ 0.75 yds	WIDTH	18	46
and the second	*530-UPHR (fully uph w/rib)	\$490 - COM 1.5 yds	WEIGHT	14 lbs	
	530-UPH (fully upholstered)	\$770 - COM 1 yd	PACK	2	
		Note:	STACKS	6	
1 1 1	1	ndard wood finish. / Metal: P77 Polished Chrome. Safari veneer shell (VSF) & Java veneer shell (VJV).			
1	Custom laminate 8	k veneer shells available; pricing upon request. MLG). Add \$40 for sled base (SB). Add \$40 for U-brace (UBR).			
	*View upholstered ribbed	detail images on product page at www.havaseat.com.			
	Maple veneer shell	(VMP) pictured. See #1530 for matching stool.			

554 ROYALTON LO	DUNGE	CC	M	COL / COM	BO FABRIC	OVERA	LL DIMENSIC	NS
	FRAME FINISH	PRICE \$	YDS	PRICE \$	SF		IN	CM
						HEIGHT DEPTH WIDTH ARM WEIGHT	37	94
	Any Standard Wood Finish	\$1,690	5.5	¢1 960	00		29	74
	Any Standard Wood Finish	\$1,690	5.5	φ1,000	\$1,860 99	WIDTH	25.5	65
						ARM	25	64
		Note:		WEIGHT	45 lbs			
	Available in 42"W Settee (#	554-20) and 63"W \$	Sofa (#554-30); prici	ng upon request.		PACK	1	

566 REGENCY			COM		COL / COMBO FABRIC		OVERALL DIMENSIONS	
	FRAME FINISH	PRICE \$	YDS	PRICE \$	SF		IN	CM
						HEIGHT	36	91
	Any Standard Wood Finish	\$800	1.5	\$860	27	DEPTH	22.5	57
	Any Standard Wood Finish	\$600	1.0	φοσο	21	WIDTH	20	51
						WEIGHT	24 lbs	
1 1		Note:				PACK	1	
,		See #1566 for match	ning stool.					

567 REGENCY ARM		I COM COL / COMBO F.		BO FABRIC	OVERALL DIMENSIONS		NS	
THE STREET	FRAME FINISH	PRICE \$	YDS	PRICE \$	SF		IN	CM
89.9						HEIGHT	36	91
	Any Standard Wood Finish	\$1,030	1.5	\$1 100	27	DEPTH	24.5	62
	Ally Standard Wood Fillish	\$1,030	1.5	\$1,100 27	WIDTH	23	58	
			İ			ARM	26	66
1 . 1 ,		Note:				WEIGHT	28 lbs	
,	See	#1566 for matching	armless stool.			PACK	1	

572 NICOLETTE	572 NICOLETTE		COM COL/		COL / COMBO FABRIC		OVERALL DIMENSIONS		
	FRAME FINISH	PRICE \$	YDS	PRICE \$	SF		IN	СМ	
						HEIGHT	41	104	
	Any Standard Wood Finish	\$890	1.5	\$060	27	DEPTH	24.5	62	
	Any Standard Wood Finish	\$090	1.5	\$960 27	WIDTH	20	51		
					•	WEIGHT	24 lbs		
1 1 1		Note:				PACK	1		
9	Add \$50 for U	-Brace (recommend	ed for commercial u	ise).					

573 NICOLETTE AR	^L M	COM COL/		COL / COM	COL / COMBO FABRIC		OVERALL DIMENSIONS		
	FRAME FINISH	PRICE \$	YDS	PRICE \$	SF		IN	CM	
						HEIGHT	41	104	
	Any Standard Wood Finish	\$1,030	1.5	¢1 110	27	HEIGHT DEPTH WIDTH ARM WEIGHT	24.5	62	
	Any Standard Wood Finish	\$1,030	,030 1.5 \$1,110 27	WIDTH	23.5	60			
						ARM	27.5	70	
1 1 1		Note:				WEIGHT	28 lbs		
,	Add \$50 for U	-Brace (recommende	ed for commercial u	se).	PACK	1			

576 COMPASS		COM		COL / COMBO FABRIC		OVERALL DIMENSIONS		NS
	FRAME FINISH	PRICE \$	YDS	PRICE \$	SF		IN	CM
Any S						HEIGHT	35	89
	Any Standard Wood Finish	\$820	2.25	\$890	40.5	DEPTH	21.5	55
				φοσο	40.5	WIDTH	19	48
						WEIGHT	24 lbs	
1 1 1		Note:					2	
		See #1576 for match	ning stool.					

577 COMPASS ARM	577 COMPASS ARM		СОМ		COL / COMBO FABRIC		OVERALL DIMENSION	
	FRAME FINISH	PRICE \$	YDS	PRICE \$	SF		IN	CM
	Any Standard Wood Finish					HEIGHT	34	86
		\$1,020	2.25	\$1,090	40.5	DEPTH	21	53
			2.23	\$1,090	40.5	WIDTH	23.5	60
						ARM	26	66
' \						WEIGHT	28 lbs	
	See	#1576 for matching	1576 for matching armless stool.			PACK	1	

578 TIMBERLY STA	ACK	COM SE	EAT (US)	WOOD SEAT (WS)	AT (WS) OVERALI		NS
	BACK OPTIONS	PRICE \$	YDS	PRICE \$		IN	CM
	578-WB	\$630	1.75(3)	\$700	HEIGHT	34.5	88
	(wood back)	k)	DEPTH	22	56		
	578-UBP \$690 1	1.25		WIDTH	18	46	
	(upholstered back pad)	1.23			WEIGHT	22 lbs	
NA	578-UB	\$730	1.75		PACK	2	
1 1. /	(fully upholstered back)		1.75		STACKS	5	
		Note: Wood: Any standard wood finish.					
		holstered seat (US) & fully upholstered back (UB) pictured. See #1578 for matching stool.					

579 TIMBERLY ARM	M STACK	COM SE	EAT (US)	WOOD SEAT (WS)	OVERA	LL DIMENSIC	NS
	BACK OPTIONS	PRICE \$	YDS	PRICE \$		IN	CM
	579-WB	\$750	1.75(3)	\$830	HEIGHT	34.5	88
	(wood back)	Ψίσο	1.75(5)	Ψοσο	DEPTH	22	56
	579-UBP \$810 1.25	WIDTH	23	58			
	(upholstered back pad)	1.25			ARM	26.5	67
	579-UB	\$850	1.75		WEIGHT	26 lbs	
ו יו ו	(fully upholstered back)	ΨΟΟΟ	1.75		PACK	1	
' '		Note:					
	Upholstered		Wood: Any standard wood finish. eat (US) & fully upholstered back (UB) pictured.				
		e #1578 for matching					

580 TOPAZ		Co	COM		COL / COMBO FABRIC		OVERALL DIMENSIONS		
	FRAME FINISH	PRICE \$	YDS	PRICE \$	SF		IN	CM	
						HEIGHT	34	86	
	Any Standard Wood Finish	\$820	2.25	\$890	40.5	DEPTH	21.5	55	
		φο20		φοσο	40.5	WIDTH	19	48	
TAP						WEIGHT	24 lbs		
1 1 1		Note:				PACK	2		
	See #1580 for matching stool.								

584 TOPAZ ARM		CC	OM	COL / COMBO FABRIC		OVERALL DIMENSION		NS
	FRAME FINISH	PRICE \$	YDS	PRICE \$	SF		IN	CM
						HEIGHT	34	86
	Any Standard Wood Finish	\$1,020 2	2.25	\$1,090	40.5	DEPTH	21.5	55
				Ψ1,030 +0.3	40.5	WIDTH	23	58
						ARM	26	66
1 1 1		Note:				WEIGHT	26 lbs	
	See	See #1580 for matching armless stool.					1	

586 GRAZIE	1111		COM SEAT	PAD (USP)	OVERA	NS	
	FRAME FINISH	PRICE \$	PRICE \$	YDS		IN	CM
	Any Standard Wood Finish				HEIGHT	33	84
		\$630	\$680	1(2)	DEPTH	22.5	57
			\$600	1(2)	WIDTH	18.5	47
IH					WEIGHT	22 lbs	
11,1		Note:			PACK	2	
ı	:	See #1586 for matching stool.					

589 CLOE		COM		COL / COMBO FABRIC		OVERALL DIMENSIONS		
	FRAME FINISH	PRICE \$	YDS	PRICE \$	SF		IN	CM
						HEIGHT	35	89
P	Any Standard Wood Finish	\$680	1.5	\$740	27	DEPTH	22	56
				φ/40	21	WIDTH	19	48
						WEIGHT	24 lbs	
1 1 1		Note:				PACK	2	
		See #1589 for match	ning stool.					

590 CLOE ARM	590 CLOE ARM		COM		COL / COMBO FABRIC		OVERALL DIMENSIONS	
	FRAME FINISH	PRICE \$	YDS	PRICE \$	SF		IN	CM
						HEIGHT	32	81
	Any Standard Wood Finish	\$1,040	2.5	\$1,190	45	DEPTH	23.5	60
		ψ1,040		\$1,190		WIDTH	24.5	62
					i ! !	ARM	26	66
1 1 1		Note:				WEIGHT	34 lbs	
I.	See #1589 for matching armless stool.					PACK	1	

591 CLOE LOUNG	E	CC	OM	COL/COM	BO FABRIC	RIC OVERALL DIMENS		NS
	FRAME FINISH	PRICE \$	YDS	PRICE \$	SF		IN	CM
						HEIGHT	31	79
	Any Standard Wood Finish	\$1,590	5.5	\$1,760	99	DEPTH	28	71
		ψ1,330		\$1,700	99	WIDTH	28	71
						ARM	26	66
' '		Note:		±		WEIGHT	45 lbs	
•						PACK	1	

594G RAY GRAND		COM		COL / COMBO FABRIC		OVERALL DIMENSIONS		
	FRAME FINISH	PRICE \$	YDS	PRICE \$	SF		IN	CM
	*Pre-Finished: P23/P35/P44	\$580	1.75	\$650	31.5	HEIGHT	34	86
		φ360	1.75	\$630	51.5	DEPTH	20	51
	Any Standard Wood Finish	\$620	1.75	\$690 31.5		WIDTH	19	48
4- 7	Any Standard Wood Finish	Φ020	1.73	\$690	31.3	WEIGHT	24 lbs	
		Note:						
		23 Dark Mahogany / P35 Dark Walnut / P44 Dark Cherry						
	· ·	See #1594 for matcl	ning stool.					

685 OPUS			FRAME FINISH		COM	OVERA	LL DIMENSIC	NS
	SEAT & BACK OPTIONS	POWDER	P77	P60	YDS		IN	CM
ESTAL I	685-NSTK/US/WB	\$490	\$530	\$540	1(2)	HEIGHT	32	81
	(upholstered seat & wood back)			· 		DEPTH	21	53
	685-NSTK / US / UB	\$500	\$540	\$550	1	WIDTH	18.5	47
	(uph seat & uph back)	Ψ000		,	·	WEIGHT	20 lbs	
	685-NSTK / WS / WB	\$540	\$580	\$590		PACK	2	
	(wood seat & wood back)	φοτο		ΨΟΟΟ		STAKCS	4	
1 1	685-STK / US / WB (upholstered seat & wood back)	\$490	\$530	\$540	1(2)			
	685-STK-US / UB (uph seat & uph back)	\$500	\$540	\$550	1			
	685-STK-WS / WB (wood seat & wood back)	\$540	\$580	\$590				
	Stack (STK) versio	Wood: Any standard wood Add \$90 for P70 Satin Brass and \$130 for P75 Antique Brass. or contains no stretchers & has thicker seat frame. od back (WB) pictured. See #1685 for matching stool			s.			

697 PRESTON LOU	PRESTON LOUNGE		СОМ		COL / COMBO FABRIC		OVERALL DIMENSIONS	
	FRAME FINISH	PRICE \$	YDS	PRICE \$	SF		IN	CM
	Any Standard Wood Finish					HEIGHT	32	81
		\$1,790 5	E	\$1,990	90	DEPTH	27	69
			5	\$1,990	30	WIDTH	29.5	75
4						ARM	26	66
		Note:				WEIGHT	40 lbs	
50A	Add \$50 per 10	0"x21" kidney pillow i	"x21" kidney pillow in COM (0.75 yds eac			PACK	1	

698 PRESTON ARM	Л	CC	OM	COL/COM	BO FABRIC	OVERALL DIMENSIONS		NS
	FRAME FINISH	PRICE \$	YDS	PRICE \$	SF		IN	CM
						HEIGHT	33.5	85
	Any Standard Wood Finish	\$1,050	3	\$1,170	54	DEPTH	22.5	57
	Any Standard Wood Finish	ψ1,000		\$1,170		WIDTH	24.5	62
						ARM	26	66
1 - 1 1		Note:				WEIGHT	32 lbs	
						PACK	1	

699 RADCLIFFE ARM		cc	COM		COL / COMBO FABRIC		OVERALL DIMENSIONS		
1	FRAME FINISH	PRICE \$	YDS	PRICE \$	SF		IN	CM	
						HEIGHT	33.5	85	
	Any Standard Wood Finish	\$1,050	3.5	\$1,170	63	DEPTH	22.5	57	
				\$1,170	03	WIDTH	24.5	62	
					ļ	ARM	26	66	
1 ,1 /		Note:				WEIGHT	32 lbs		
Į.						PACK	1		

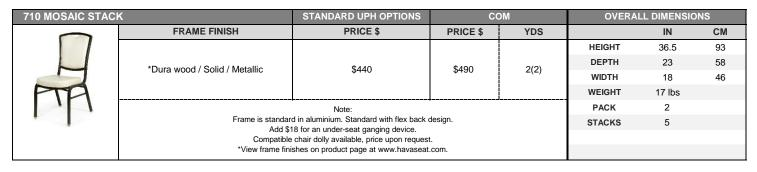
700-LB AGENCY A	RM DESK (LOW BACK)		OVERA	LL DIMENSION	ONS
	SEAT OPTIONS	PRICE \$		IN	CM
62.0.00000	700-ME	\$720	HEIGHT	33-36	84-92
	(mesh upholstery)	Ψ, 25	DEPTH	27	69
	700-PU (polyurethane upholstery)	\$770	WIDTH	27	69
	(polyurethane upholstery)	Ψ, 7, 0	ARM	26-29	66-74
1	700-LE	\$1.130	SEAT	18-21	46-53
	(leather upholstery)	Ψ1,100	WEIGHT	30 lbs	
	Note: Standard in black or white upholstery. Custom upholst		PACK	1	
	P77 Polished Chrome five prong base with cast				
	Guest chair (GTB) model available at the same p	rice. Leather upholstery (LE) pictured.			

701-HB AGENCY A	RM DESK (HIGH BACK)		OVERA	LL DIMENSI	ONS
	SEAT OPTIONS	PRICE \$		IN	CM
	701-ME	\$760	HEIGHT	42-45	107-114
	(mesh upholstery)	\$700 	DEPTH	27	69
	701-PU	\$810	WIDTH	27	69
	(polyurethane upholstery)	ψοτο 	ARM	26-29	66-74
	701-LE	\$1.180	SEAT	18-21	46-53
	(leather upholstery)	ψ1,100	WEIGHT	35 lbs	
	Note:		PACK	1	
	Standard in black or white upholstery. Custom upholste P77 Polished Chrome five prong base with caste				
	Guest chair (GTB) model available at the same pr	rice. Leather upholstery (LE) pictured.			

706 MORITZ ARM S	STACK	STANDARD UPH OPTIONS	CC	M	OVERALL DIMENSIONS		
	ARM OPTOINS	PRICE \$ PRICE \$ YD		YDS		IN	CM
	ARM 1*	\$540	\$590	2.5(2)	HEIGHT	34	86
	ANW I	ARIVI 1 \$340		2.5(2)	DEPTH	21.5	55
	ARM 2*	\$540	\$590	2.5(2)	WIDTH	23.5	60
	ANW 2	\$340 	φ390	2.5(2)	ARM (H)	26.5	67
	ARM 3*	\$540	WEIGHT	? lbs			
	AINI 3	ARM 3* \$540 \$590				2	
1 .		Note:					
		ions on product page at www.havaseat.c rame is standard in aluminium.	com				
		etallic. View frame finishes on product pa	age at www.havasea	at.com.			
		\$18 for an under-seat ganging device. le chair dolly available, price upon request.					
		pictured. See #716 for matching chair.					

708 ULTIMA STACK	708 ULTIMA STACK		STANDARD UPH OPTIONS COM		OVERALL DIMENS		NS
	FRAME FINISH	PRICE \$	PRICE \$	YDS		IN	CM
					HEIGHT	34.5	88
	*Dura wood / Solid / Metallic	\$350	\$400	2(2)	DEPTH	24	61
	Dura wood / Golid / Wetaine #550	\$330	Ψ400	2(2)	WIDTH	18	46
					WEIGHT	17 lbs	
		Note:					
•	·	Frame is standard in aluminium.			STACKS	10	
		18 for an under-seat ganging device. e chair dolly available, price upon request.					
	*View frame fin	ishes on product page at www.havaseat	hes on product page at www.havaseat.com.				

709 SUNA STACK	709 SUNA STACK		STANDARD UPH OPTIONS COM		OVERALL DIMEN		ONS
	FRAME FINISH	PRICE \$	PRICE \$	YDS		IN	CM
*Dura wood / Solid / Metalli					HEIGHT	35.5	90
	*Dura wood / Solid / Motallic	\$430	\$480	2(2)	DEPTH	23	58
	Dura wood / Solid / Metallic	Ψ430	Ψ400	2(2)	WIDTH	18.5	47
Γ					WEIGHT	14 lbs	
		Note:					
			rame is standard in aluminium.			10	
		8 for an under-seat ganging device. chair dolly available, price upon request.					
	*View frame fini	shes on product page at www.havaseat	.com.				

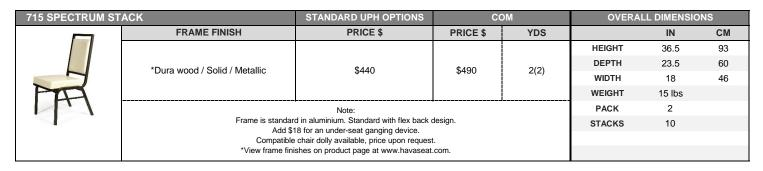


711 ESPRIT STACK		STANDARD UPH OPTIONS	CC	MC	OVERA	LL DIMENSIC	ONS
	BACK OPTIONS	PRICE \$	PRICE \$	YDS		IN	CM
	711 -FB (full back)	\$470	\$520	2(2)	HEIGHT	36.5	93
	711 -HDB			2(2)	DEPTH WIDTH	22 17	56 43
FF	(handle back)	\$470	\$520		WEIGHT	17 lbs	43
	711 -OPB	\$470 \$520 2(2)			PACK	2	
1 1 '	(open back)	L	STACKS	5			
'	Frame Add \$ Compatible	Note: rame is standard in aluminium. finish: "Dura wood / Solid / Metallic 8 for an under-seat ganging device. chair dolly available, price upon request shes on product page at www.havaseat. Open back (OPB) pictured.					

712 BOLERO STAC	712 BOLERO STACK		STANDARD UPH OPTIONS COM		OVERALL DIMENSIONS		NS
	FRAME FINISH	PRICE \$	PRICE \$	YDS		IN	CM
					HEIGHT	34	86
	*Dura wood / Solid / Metallic	\$430	\$480	2(2)	DEPTH	24.5	62
	Dura wood / Solid / Wetallic	\$430	Ψ400	2(2)	WIDTH	18	46
MM					WEIGHT	15 lbs	
		Note:					
		Frame is standard in aluminium. 18 for an under-seat ganging device. e chair dolly available, price upon request.			STACKS	10	
	Compatible						
	*View frame fini	shes on product page at www.havaseat	.com.				

713 LUMA STACK		STANDARD UPH OPTIONS	STANDARD UPH OPTIONS COM		OVERALL DIMENSIONS		
	FRAME FINISH	PRICE \$	PRICE \$	YDS		IN	CM
					HEIGHT	35.5	90
	*Dura wood / Solid / Metallic	\$490	\$540	2(2)	DEPTH	23	58
	Dura wood / Golid / Metallic	4490	ψ040		WIDTH	19	48
MA					WEIGHT	20 lbs	
		Note:					
			d in aluminium. Standard with flex back design.		STACKS	10	
		8 for an under-seat ganging device. chair dolly available, price upon request.					
	*View frame fini	shes on product page at www.havaseat	.com.				

714 AFFINIA STACK		STANDARD UPH OPTIONS	COM		OVERALL DIMENSIONS		
	FRAME FINISH	PRICE \$	PRICE \$	YDS		IN	CM
					HEIGHT	33	84
	*Dura wood / Solid / Metallic	\$500	\$550	2(2)	DEPTH	23	58
	Bula Wood / Golid / Wicialino			WIDT	WIDTH	17.5	44
					WEIGHT	18 lbs	
	Frame is standar	Note: Frame is standard in aluminium. Standard with flex back design.					
	Add \$ ²	18 for an under-seat ganging device.	•		STACKS	5	
		chair dolly available, price upon reques shes on product page at www.havaseat					



716 MORITZ STACK		STANDARD UPH OPTIONS	COM		OVERALL DIMENSIONS		
	FRAME FINISH	PRICE \$	PRICE \$	YDS		IN	CM
	740 LIDVO / LID	\$480			HEIGHT	34	86
	716-UBXS / UB (upholstered box seat & uph. back)		\$530	2.5(2)	DEPTH	21.5	55
	(apriliational box boat a april basis)				WIDTH	18	46
	746 HG / HD				WEIGHT	16 lbs	
	716-US / UB (upholstered seat & upholstered back)	\$490	\$540	2.5(2)	PACK	2	
				<u> </u>	STACKS	5	
1.1,	716-UBXS / UBP (upholstered box seat & uph. back pad)	\$440	\$490	2(2)			
	A metal hand hold is available in Black or Satin C uph Add \$1 Compatible Frame finish: *Dura wood / Solid / Me	Note: rame is standard in aluminium. hrome for an additional cost \$18 per cha olstered backs (no visible metal). 8 for an under-seat ganging device. chair dolly available, price upon request tallic. "View frame finishes on product pr pack pad (UBXS /UBP) pictured. See #7	i. age at www.havasea	at.com.			

717 MAYFAIR STA	CK	STANDARD UPH OPTIONS	C	OM	OVERALL DIMENSIONS		ONS	
	FRAME FINISH	PRICE \$	PRICE \$	YDS		IN	CM	
					HEIGHT	38	97	
	*Dura wood / Solid / Metallic	\$440	\$490	2(2)	DEPTH	23.5	60	
	Bura wood / Solid / Wetallic	ΨΨ	\$490	Φ490	2(2)	WIDTH	17.5	44
					WEIGHT	15 lbs		
1,1		Note:			PACK	2		
1		Frame is standard in aluminium.			STACKS	5		
		ost, applicable ONLY to chairs with show 318 for an under-seat ganging device.	n metal frames on t	he back.				
	Compatible	e chair dolly available, price upon reques						
	*View frame fil	nishes on product page at www.havaseat	.com.					

718 CARLTON ARM STACK		STANDARD UPH OPTIONS	COM		OVERALL DIMENSIONS		
	FRAME FINISH	PRICE \$	PRICE \$	YDS		IN	CM
					HEIGHT	37	94
					DEPTH	24.5	62
	*Dura wood / Solid / Metallic	\$540	\$590	2	WIDTH	23.5	60
					ARM(H)	26.5	67
					WEIGHT	20 lbs	
		Note:			PACK	2	
· I	-	rame is standard in aluminium. ost, applicable ONLY to chairs with show	n metal frames on th	ne hack	STACKS	5	
		18 for an under-seat ganging device.	ir metar names on ti	ie back.			
		chair dolly available, price upon request					
	*View frame fini	shes on product page at www.havaseat	.com.				

719 CAPRICE STACK		STANDARD UPH OPTIONS	COM		OVERALL DIMENSIONS		
	FRAME FINISH	PRICE \$	PRICE \$	YDS		IN	CM
					HEIGHT	36	91
	*Dura wood / Solid / Metallic	\$460 \$510 2(2)	\$510	2(2)	DEPTH	23.5	60
	Dara Need, Cond, Metame		_(_)	WIDTH	17.5	44	
			<u> </u>	i ! !	WEIGHT	15 lbs	
		Note:			PACK	2	
	· ·	rame is standard in aluminium.			STACKS	5	
	A hold notch is available at no extra co Add \$1						
	Add \$18 for an under-seat ganging device. Compatible chair dolly available, price upon request.						
	*View frame fini	shes on product page at www.havaseat	.com.				

		STANDARD UPH OPTIONS	C	OM	OVERALL DIMENSIONS		
	FRAME FINISH	PRICE \$	PRICE \$	YDS		IN	CM
					HEIGHT	38	97
	*Dura wood / Solid / Metallic	\$480	\$530	2(2)	DEPTH	24	61
	Baild Wood / Collid / Motalilo		φοσο	2(2)	WIDTH	19	48
	111				WEIGHT	18 lbs	
1		Note:			PACK	2	
	-	rame is standard in aluminium.					
		A hold notch is available at no extra cost, applicable ONLY to chairs with shown metal frames on the back. Add \$18 for an under-seat ganging device.					
	Compatible chair dolly available, price upon request. *View frame finishes on product page at www.havaseat.com.						

721 GEISHA STACK		STANDARD UPH OPTIONS	COM		OVERALL DIMENSIONS		DNS
	FRAME FINISH	PRICE \$	PRICE \$	YDS		IN	CM
					HEIGHT	36	91
	*Dura wood / Solid / Metallic	\$450	\$500	2(2)	DEPTH	23.5	60
M	Dura wood / Solid / Wetallic	\$450	\$300	2(2)	WIDTH	19	48
PTA			L		WEIGHT	16 lbs	
		Note:			PACK	2	
		rame is standard in aluminium.			STACKS	10	
		ost, applicable ONLY to chairs with show 18 for an under-seat ganging device.	n metal frames on ti	ne back.			
	Compatible	chair dolly available, price upon reques					
	*View frame fin	shes on product page at www.havaseat	.com.				

723 BIANCA STACK		STANDARD UPH OPTIONS	СОМ		OVERALL DIMENSIONS		
	FRAME FINISH	PRICE \$	PRICE \$	YDS		IN	CM
					HEIGHT	39	99
	*Dura wood / Solid / Metallic	\$460	\$510	2(2)	DEPTH	23.5	60
Dura wood?	Dura wood / Solid / Metallic	\$460	\$310	2(2)	WIDTH	19	48
					WEIGHT	17 lbs	
	Note:					2	
	-	Frame is standard in aluminium.			STACKS	5	
	A hold notch is available at no extra cost, applicable ONLY to chairs with shown metal frames on the back. Add \$18 for an under-seat ganging device.						
	Compatible chair dolly available, price upon request.						
	*View frame fini	shes on product page at www.havaseat	.com.				

726 DELPHI STACK		STANDARD UPH OPTIONS	СОМ		OVERALL DIMENSIONS		
	FRAME FINISH	PRICE \$	PRICE \$	YDS		IN	CM
					HEIGHT	36	91
	*Dura wood / Solid / Metallic	\$350	\$400	2(2)	DEPTH	22.5	57
H	Dura wood / Solid / Metallic	φ330 φ	Ψ400	2(2)	WIDTH	19	48
					WEIGHT	20 lbs	
	Note:					2	
	Add ©:	Frame is standard in steel. 18 for an under-seat ganging device. chair dolly available, price upon request.			STACKS	5	
	*View frame fini	shes on product page at www.havaseat	.com.				

727 JULIET STACK		STANDARD UPH OPTIONS	COM		OVERALL DIMENSIONS		
	FRAME FINISH	PRICE \$	PRICE \$	YDS		IN	CM
					HEIGHT	36	91
	*Dura wood / Solid / Metallic	\$330	\$380	2(2)	DEPTH	23.5	60
	Dura wood / Solid / Metallic		φ300	2(2)	WIDTH	18	46
PTH					WEIGHT	27 lbs	
		PACK	2				
	Add \$1	Frame is standard in steel.			STACKS	10	
		8 for an under-seat ganging device. chair dolly available, price upon request.					
	*View frame fini	shes on product page at www.havaseat	.com.				

728 KARA STACK		STANDARD UPH OPTIONS	COM		OVERALL DIMENSIONS		
	FRAME FINISH	PRICE \$	PRICE \$	YDS		IN	CM
					HEIGHT	36.5	93
	*Dura wood / Solid / Metallic	\$270	\$320	2(2)	DEPTH	21	53
	Bula wood / Solid / Wetallic	φ210	Ψ320	2(2)	WIDTH	18	46
A					WEIGHT	13 lbs	
111	Note:					2	
	V44 &	Frame is standard in steel. \$18 for an under-seat ganging device.			STACKS	10	
	Compatible	chair dolly available, price upon request					
	*View frame fini	shes on product page at www.havaseat	.com.				

729 KATANO STAC	729 KATANO STACK		СОМ		OVERALL DIMENSIONS		
	FRAME FINISH	PRICE \$	PRICE \$	YDS		IN	CM
					HEIGHT	36	91
	*Dura wood / Solid / Metallic	\$350	\$400	2(2)	DEPTH	22.5	57
	Dura wood / Solid / Metallic	\$330	ΨΨΟΟ		WIDTH	19	48
					WEIGHT	20 lbs	
		Note:					
	Add \$4	Frame is standard in steel.			STACKS	5	
	Add \$18 for an under-seat ganging device. Compatible chair dolly available, price upon request.						
	*View frame fini	shes on product page at www.havaseat	.com.				

730 MESA STACK		STANDARD UPH OPTIONS	CC	M	OVERA	LL DIMENSIC	NS
	FRAME FINISH	PRICE \$	PRICE \$	YDS		IN	CM
					HEIGHT	36	91
	*Dura wood / Solid / Metallic	\$350	\$400	2(2)	DEPTH	22.5	57
	*Dura wood / Solid / Metallic \$350 \$400 2(2) WIDTH WEIGHT Note: PACK	19	48				
					WEIGHT	20 lbs	
		Note:				2	
	Add \$1	Frame is standard in steel.			STACKS	5	
	Compatible	Add \$18 for an under-seat ganging device. Compatible chair dolly available, price upon request.					
	*View frame fini	shes on product page at www.havaseat	.com.				

734 KRISTA STACK	(STANDARD UPH OPTIONS	C	OM	OVERA	LL DIMENSIC	NS
	FRAME FINISH	PRICE \$	PRICE \$	YDS		IN	CM
					HEIGHT	36.5	93
	*Dura wood / Metallic	\$470	\$520	2(2)	DEPTH	19.5	50
	Bura wood / Metanic	Ψ47.0	Ψ320	2(2)	WIDTH	18	46
					2) WIDTH 18	15 lbs	
1 1 1		Note:	PRICE \$ PRICE \$ YDS \$470 \$520 2(2) HEIGHT DEPTH WIDTH WEIGHT Note: e is standard in aluminium. or an under-seat ganging device.	2			
		rame is standard in aluminium.			STACKS	5	
		e chair dolly available, price upon request	t.				
	*View frame fini	shes on product page at www.havaseat	.com.				

736 ARIA STACK		STANDARD UPH OPTIONS	CC	OM	OVERA	LL DIMENSIC	NS
	FRAME FINISH	PRICE \$	PRICE \$	YDS		IN	CM
					HEIGHT	36	91
	*Dura wood / Solid / Motallia	HEIGHT 36 DEPTH 18 WIDTH 22.5 WEIGHT 20 lbs	18	46			
	Dura wood / Solid / Metallic	\$490	φ540	\$540 1.75	WIDTH	IN HEIGHT 36 DEPTH 18 WIDTH 22.5 WEIGHT 20 lbs PACK 2	57
					WEIGHT	20 lbs	
		Note:			PACK	2	
1 /	Note: Frame is standard in aluminium. Standard with flex back design. A metal hand hold is available in Black or Satin Chrome for an additional cost \$18 per chair. Add \$18 for an under-seat ganging device. Compatible chair dolly available, price upon request.	STACKS	10				
1			al cost \$18 per chair				
	Compatible	chair dolly available, price upon reques					
	*View frame fini	shes on product page at www.havaseat	.com.				

759G REGGI GRAN	ND	COM PULLOV	ER (UPOS)	COM WRAP	PED (UWRS)	WOOD (WS)	OVERA	NS	
	FRAME FINISH	PRICE \$	YDS	PRICE \$	YDS	PRICE \$		IN	CM
	*Pre-Finished:	\$490	0.75/2\	\$510	1.75(2)	\$540	HEIGHT	35.5	90
	P23/P35/P44	1.73(2)	φ340	DEPTH	19.5	50			
	Any Standard Wood	¢520	0.75(2)	\$540	1.75(2)	\$570	WIDTH	19.5	50
	Finish	\$520		Φ040	1.75(2)	\$570	WEIGHT	24 lbs	
	*	Note: *Pre-Finished options: P23 Dark Mahogany / P35 Dark Walnut / P44 Dark Cherry						2	
		Upholstered pullover s							

766 BENTON LOUN	GE	CC	M	COL/COM	BO FABRIC	OVERA	LL DIMENSIO	NS
	BASE FINISH	PRICE \$	YDS	PRICE \$	SF		IN	CM
						HEIGHT	33	84
	P77 Polished Chrome	\$1.390	4	\$1,540	72	DEPTH	27	69
	FIT Folished Chlothe	φ1,390	4	\$1,340	72	WIDTH	28	71
						ARM	29	74
		Note:						
	Ad	Add \$70 for base wi d \$30 for P60 Satin C				PACK	1	

781 LEDO		CC	OM		OVERA	LL DIMENSION	S		
	DESCRIPTION	PRICE \$	YDS		HEIGHT	DEPTH	WIDTH	ARM	
	791 10 Chair	\$2,000	7	IN	34	35	32	34	
and the second of	701 To Offali	φ3,000	,	СМ	86	89	81	86	
	791 20 Sotton	\$4,600	14 IN	34	35	58	34		
	761-20 Sellee	\$4,600	14	СМ	86	89	147	86	
	791 20 Safa	781-10 Chair \$3,000 7 CM 86 89 81 781-20 Settee \$4,600 14 IN 34 35 58	80	34					
	761-30 30Ia	\$6,200	10	СМ	86	89	203	86	
-		Note: Wood: Any standard wood finish. Settee (20) pictured.							

787 DAYTONA		C	OM		OVERALL DIME	ENSIONS	
	DESCRIPTION	PRICE \$	YDS		HEIGHT		WIDTH
	787-10 Chair	\$2,800	4	IN	35	31	30
	767-10 Chail	\$2,800	4	СМ	89	79	76
	787-20 Settee	\$4,240	8	IN	35	31	60
	707-20 Sellee	Φ4,240	0	СМ	89	79	152
	787-30 Sofa	\$5,680	11	IN	35 31 30 36 79 76 35 31 60 36 79 152 35 31 84 35 31 84 36 35 31 35 36 31 32 33 34 36 31 32 33 34 34 36 31 32 33 34 34 34 37 32 33 34		
	101-30 30ia	φ3,080		СМ	IN 35 31 30 CM 89 79 76 IN 35 31 60 CM 89 79 152 IN 35 31 84 CM 89 79 213		
	Add \$200 fc	Wood: Any star or arms. Custom size	ote: ndard wood finish. es available; pricing ()) pictured.	upon request.			

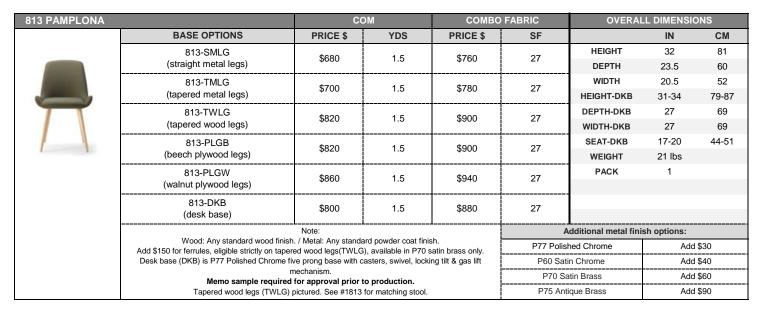
788 GLAM LOUNGE		CC	COM COL / COMBO FABRIC		OVERA	LL DIMENSIC	NS	
	FRAME FINISH	PRICE \$	YDS	PRICE	SF		IN	CM
						HEIGHT	38.5	98
	Any Standard Wood Finish	\$1,500	6	\$1,750	108	DEPTH	33.5	85
	Any Standard Wood Finish	\$1,500	0	Φ1,750	100	WIDTH	28.5	72
						ARM 25	25	64
1 1 '		Note:				WEIGHT	65 lbs	
						PACK	1	

802 IVORY		CC	OM	COL/COM	BO FABRIC	OVERA	LL DIMENSIC	NS
	BACK OPTIONS	PRICE \$	YDS	PRICE \$	SF		IN	CM
	802-WB	\$590	1(2)	\$620	18(2)	HEIGHT	35	89
	(wood back)	ΨΟΘΟ	1(2)	φυζυ 10(2)	DEPTH	23	58	
	802-UBP	1 \$660 1 1 1 \$690	1	0.032	18	WIDTH	18.5	47
1 1/1	(upholstered back pad)		φυσο	10	WEIGHT	IN 35 23 18.5		
1 1 7	10	Note: Vood: Any standard wood finish.				PACK	2	
•		VB) pictured. See #1		ool.				

805 MORGAN		CC	DM	COL		OVERALL DIMENSIONS		
	FRAME FINISH	PRICE \$	YDS	PRICE \$	SF		IN	CM
						HEIGHT	37	94
	Any Standard Wood Finish	\$630	1(2)	\$650	18(2)	DEPTH	22.5	57
	Ally Standard Wood Fillish	Any Standard Wood Finish \$630	1(2)	φ030	10(2)	WIDTH	19.5	50
						WEIGHT	26 lbs	
1		Note:			PACK	PACK	2	

807 SAGE		CO	M	COL / COME	BO FABRIC	OVERA	LL DIMENSIC	NS
	FRAME FINISH	PRICE \$	YDS	PRICE \$	SF		IN	CM
	Any Standard Powder Coat Finish	\$530	2	\$590	36	HEIGHT	32	81
0000000	P77 Polished Chrome	\$570	2	\$630	36	DEPTH	22	56
	P60 Satin Chrome	\$580	2	\$640	36	WIDTH	19	48
	P70 Satin Brass	\$620	2	\$680	36	WEIGHT	24 lbs	
' ' '	P75 Antique Brass	\$660	2	\$720	36	PACK	1	
		Note: See #1807 for match	ing stool.					

810 MORENO LOUN	NGE	CC	DM	COL / COM	BO FABRIC	OVERA	LL DIMENSIO	NS
	FRAME FINISH	PRICE \$	YDS	PRICE \$	SF		IN	CM
						HEIGHT	28	71
	Any Standard Wood Finish	\$990	4	\$1.140	72	DEPTH	28	71
	Any Standard Wood Fillish	φ990	4	\$1,140	12	WIDTH	28	71
						WIDTH 28 ARM 26.5	26.5	67
' ' '		Note:				WEIGHT	45 lbs	
•						PACK	1	



814 PAMPLONA A	BASE OPTIONS 814-SMLG (straight metal legs) 814-TMLG (tapered metal legs) 814-TWLG (tapered wood legs) 814-PLGB (beech plywood legs)	CC	OM	COMBO	FABRIC	OVERA	LL DIMENSIO	NS	
	BASE OPTIONS	PRICE \$	YDS	PRICE \$	SF		IN	СМ	
		\$800	2	\$900	36	HEIGHT	GHT 32.5 PTH 23.5 DTH 23 RM 26.5 HT-DKB 31.5-34.5 H-DKB 27 H-DKB 26-29 I-DKB 17-20 IGHT 33 lbs ACK 1 metal finish options: ne Add \$ Add	83	
	(straight metal legs)	Ψοσο		φοσσ		DEPTH		60	
		\$820	2	\$920	36	WIDTH	23	58	
	(tapered metal legs)	Ψ020		ΨοΣο		ARM	26.5	67	
// 1		\$940	2	\$1.040	36	HEIGHT-DKB	31.5-34.5	80-88	
// //	(tapered wood legs)	ψ940	2	\$1,040	30	DEPTH-DKB	27	69	
1	814-PLGB	\$940	2	\$1,040	36	WIDTH-DKB	27	69	
	(beech plywood legs)	ψ940	2	\$1,040	30	ARM-DKB	26-29	66-74	
	814-PLGB	\$980	2	\$1.080	36	SEAT-DKB	17-20	44-51	
	(walnut plywood legs)	Ψ300	۷	Ψ1,000	00	WEIGHT	33 lbs		
	814-DKB (desk base)	\$920	2	\$1,020	36	PACK	1		
	814-QTW (quatre wood base)	\$1,090	2	\$1,190	36				
	Wood: Any standard wood fini Add \$150 for ferrules, eligible strictly on tap					Additional metal fin	IN 32.5 23.5 23 26.5 31.5-34.5 27 27 26-29 17-20 33 lbs 1 ish options: Add 3		
	Quatre wood base (QTW) or				P77 Poli	shed Chrome	Add	\$30	
	Desk base (DKB) is P77 Polished Chrome	five prong base with c mechanism.	asters, swivel, lock	ring tilt & gas lift	P60 Sa	atin Chrome	Add	\$40	
	Memo sample required fo		to production.	<u>[</u>	P70 S	Satin Brass	26-29 66-74 17-20 44-51 33 lbs 1		
	Tapered wood legs (TWLG) pictured. See #1814	for matching stool	· [P75 Ar	ntique Brass	Add:	\$90	

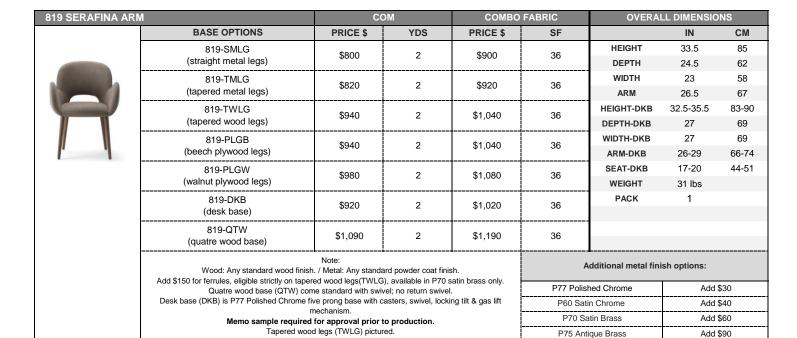
815-LB PAMPLONA	A LOUNGE (LOW BACK)	CC	M	СОМВО	FABRIC	OVERA	LL DIMENSIO	NS
	BASE OPTIONS	PRICE \$	YDS	PRICE \$	SF		IN	CM
	815-TMLG					HEIGHT	33	84
	(tapered metal legs)	\$1,180	2.25	\$1,280	40.5	DEPTH	26	66
	(ļi.				WIDTH	27	26
	815-TWLG	A				ARM	26	66
	(tapered wood legs)	\$1,280	2.25	\$1,380	40.5	WEIGHT	35 lbs	
1	(PACK	1	
		Maria		Į	А	dditional metal fin	ish options:	
	Wood: Any standard wood finish	Note: n. / Metal: Any standa	rd powder coat fini	sh.	P77 Polish	ned Chrome	Add	\$30
		Add \$150 for ferrules, eligible strictly on tapered wood legs(TWLG), available in P70 satin brass only.			P60 Sati	n Chrome	Add	\$40
	Memo sample required Tapered woo		•	ĺ	P70 Sa	tin Brass	Add	\$60
					P75 Anti	que Brass	Add	\$90

816-HB PAMPLONA	A LOUNGE (HIGH BACK)	CC	OM .	СОМВО	FABRIC	OVERA	LL DIMENSIO	NS
177	BASE OPTIONS	PRICE \$	YDS	PRICE \$	SF		IN	CM
	046 TML 0					HEIGHT	38	97
	816-TMLG (tapered metal legs)	\$1,270	2.5	\$1,370	45	DEPTH	26	66
	(tapered metal lege)		<u> </u>			WIDTH	27	69
	040 TWI O					ARM	26	66
	816-TWLG (tapered wood legs)	\$1,370	2.5	\$1,470	45	WEIGHT	37.5 lbs	
/	(1446.64 11664.1696)					HEIGHT DEPTH WIDTH ARM WEIGHT 3' PACK ditional metal finish oped Chrome Chrome n Brass	1	
					A	dditional metal fir	nish options:	
	Wood: Any standard wood finish	Note: . / Metal: Anv standa	ard powder coat finis	sh.	P77 Polish	ned Chrome	Add \$	\$30
	Add \$150 for ferrules, eligible strictly on taper	ed wood legs(TWLG	i), available in P70 s		P60 Satir	n Chrome	Add \$	\$40
	The state of the s	Memo sample required for approval prior to production. Tapered wood legs (TWLG) pictured.					Add \$	\$ 6 0
					P75 Antio	que Brass	Add \$	\$90

818 SERAFINA		CC	M	СОМВО	FABRIC	OVERA	LL DIMENSIC	NS
	BASE OPTIONS	PRICE \$	YDS	PRICE \$	SF		IN	CM
	818-SMLG	0892	15	\$760	27	HEIGHT	32	81
	(straight metal legs)	ΨΟΟΟ		Ψ100		DEPTH	22.5	57
	818-TMLG	\$700	1.5	\$780	27	WIDTH	23	58
The same of the sa	(tapered metal legs)	Ψίου		Ψ,σσ		IN HEIGHT 32 DEPTH 22.5 WIDTH 23 HEIGHT-DKB 31-34 DEPTH-DKB 27 WIDTH-DKB 27 SEAT-DKB 17-20 HEIGHT-ADKB 27 WIDTH-ADKB 27 WIDTH-ADKB 27 WIDTH-ADKB 27 WIDTH-ADKB 27 SEAT-ADKB 22-25 WEIGHT 25 lb PACK 1 Additional metal finish option lished Chrome atin Chrome	31-34	79-87
	818-TWLG	\$820	1.5	\$900	27	DEPTH-DKB	27	69
	818-SMLG (straight metal legs) \$680 1.5 \$760 27 HEIGHT DEPTH 32 DEPTH 22.5 818-TMLG (tapered metal legs) \$700 1.5 \$780 27 WIDTH HEIGHT-DKB 31-34 818-TWLG (tapered wood legs) \$820 1.5 \$900 27 DEPTH-DKB WIDTH-DKB 27 818-PLGB (beech plywood legs) \$820 1.5 \$800 27 SEAT-DKB HEIGHT-DKB 17-20 HEIGHT-ADKB 34.5-41.5 818-PLGW (walnut plywood legs) \$860 1.5 \$940 27 DEPTH-ADKB WIDTH-ADKB 27 818-DKB (desk base) \$800 1.5 \$880 27 WIDTH-ADKB WIDTH-ADKB 22-29	69						
		\$820	1.5	\$800	27	SEAT-DKB	17-20	44-51
	(beech plywood legs)	ΨΟΣΟ		Ψοσο		HEIGHT-ADKB	34.5-41.5	88-105
		\$860	1.5	\$940	27	DEPTH-ADKB	27	69
	(walnut plywood legs)			Ψ0.0		WIDTH-ADKB	27	69
		\$800	1.5	\$880	27	SEAT-ADKB	22-29	56-74
	(desk base)	φοσσ		Ψοσο		WEIGHT	25 lbs	
	I	\$880	1.5	\$960	27	PACK	1	
				- -	A	Additional metal fin	sh options:	
					P77 Polis	hed Chrome	Add	\$30
		five prong base with c			P60 Sat	tin Chrome	Add	\$40
	Memo sample require		o production.	- -	P70 S	atin Brass	Add	\$60
				j. I	P75 An	tique Brass	Add	\$90

Add \$90

P75 Antique Brass

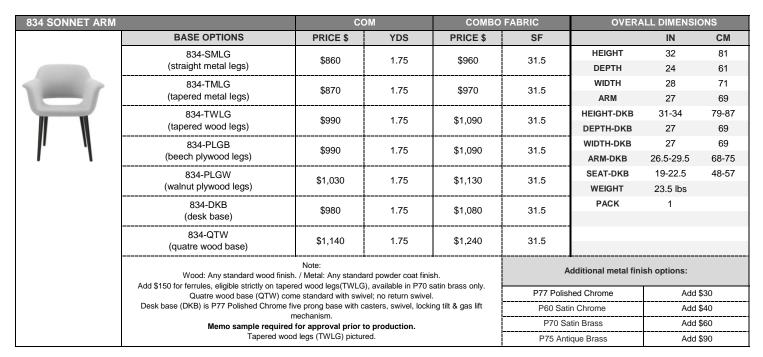


820-LB SERAFINA	BASE OPTIONS 820-TMLG (tapered metal legs) 820-TWLG (tapered wood legs)	CC	M	СОМВО	FABRIC	OVERA	LL DIMENSIO	NS
	BASE OPTIONS	PRICE \$	YDS	PRICE \$	SF		IN	CM
	000 TML 0			İ		HEIGHT	33	84
	020 111120	\$1,030	2.25	\$1,130	40.5	DEPTH	27	69
	(taporod motal logo)			<u> </u>		WIDTH	30	76
11	000 TWI C					ARM	26.5	67
// 1	*-**	\$1,130	2.25	\$1,230	40.5	WEIGHT	33 lbs	
"	(taporod wood logo)			<u> </u>		HEIGHT DEPTH WIDTH ARM	1	
	820-TMLG (tapered metal legs) 820-TWLG (tapered wood legs) Wood: Any standard wood fini Add \$150 for ferrules, eligible strictly on tap Memo sample require				A	dditional metal fin	ish options:	
	Wood: Any standard wood finis	Note: h. / Metal: Anv standa	rd powder coat fin	ish.	P77 Polish	ned Chrome	Add	\$30
	Add \$150 for ferrules, eligible strictly on tape	red wood legs(TWLG), available in P70		P60 Sati	n Chrome	Add	\$40
		l for approval prior t nd legs (TWLG) pictur	•	Ī	P70 Sa	tin Brass	Add	\$60
	1.56				P75 Anti	que Brass	Add	\$90

821-HB SERAFINA	821-HB SERAFINA LOUNGE (HIGH BACK)		СОМ		COMBO FABRIC		OVERALL DIMENSIONS	
	BASE OPTIONS	PRICE \$	YDS	PRICE \$	SF		IN	CM
	004 TMI 0					HEIGHT	39.5	100
	821-TMLG (tapered metal legs)	\$1,170	2.5	\$1,270	45	DEPTH	27	69
	(taporod motar logo)			ļi		WIDTH	30	76
	821-TWLG (tapered wood legs) \$1,270 2.5 \$1,370 45 WEIG PAC	ARM	26.5	67				
1		\$1,270	2.5	\$1,370	45	WEIGHT	35 lbs	
	(tapeled field legs)					PACK	1	
•					A	dditional metal fin	ish options:	
	Wood: Any standard wood finish	Note: i. / Metal: Any standa	ard powder coat fini	sh.	P77 Polish	ned Chrome	Add	\$30
	Add \$150 for ferrules, eligible strictly on taper	• •	,.	satin brass only.	P60 Sati	n Chrome	Add	\$40
	Memo sample required Tapered wood	for approval prior t d legs (TWLG) pictur	•		P70 Sa	tin Brass	Add	\$60
	.,	3 (3)1 33			P75 Anti	que Brass	Add	\$90

830 BALTHAZAR		CC	OM .	СОМВО	FABRIC	OVERAL	L DIMENSIO	ONS
	BASE OPTIONS	PRICE \$	YDS	PRICE \$	SF		IN	CM
	830-SMLG	\$650	1.5	\$760	27	HEIGHT	36	91
	(straight metal legs)	ψοσο	1.5	Ψ100	21	DEPTH	23	58
	830-TMLG	\$670	1.5	\$780	27	WIDTH	20	51
	(tapered metal legs)	ΨΟ/Ο	1.5	Ψ100		HEIGHT-DKB	35-38	89-97
	830-TWLG	\$790	1.5	\$900	27	DEPTH-DKB	27	69
TI W	(tapered wood legs)	Ψίσο	1.0	φοσσ		WIDTH-DKB	27	69
// //	830-PLGB	\$790	1.5	\$900	\$900 27 SEAT-DKB	17-20	44-51	
	(beech plywood legs)	Ψ100	Ψ, 30 1.3 ψ300		WEIGHT	19 lbs		
	830-PLGW	\$830	1.5	\$940	27	PACK	1	
	(walnut plywood legs)			ψο .σ				
	830-DKB (desk base)	\$770	1.5	\$880	27			
		Note:			А	dditional metal finis	sh options:	
	Wood: Any standard wood finish Add \$150 for ferrules, eligible strictly on tapen				P77 Polish	ned Chrome	Add	1\$30
	Desk base (DKB) is P77 Polished Chrome f				P60 Sati	n Chrome	36 91 23 58 20 51 35-38 89-97 27 69 27 69 17-20 44-51 19 lbs	
	Memo sample required	nechanism. for approval prior t	to production.		P70 Sa	itin Brass	Add	\$60
	Tapered wood legs (TWLG)				P75 Anti	que Brass	Add	\$90

831 BALTHAZAR A	BASE OPTIONS 831-SMLG (straight metal legs) 831-TMLG (tapered metal legs) 831-TWLG (tapered wood legs) 831-PLGB (beech plywood legs) 831-PLGW (walnut plywood legs) 831-DKB (desk base)	CC	DΜ	СОМВО	FABRIC	OVERALL DIMENSIONS		
	BASE OPTIONS	PRICE \$	YDS	PRICE \$	SF		IN	CM
		\$790	2	\$900	36	HEIGHT DEPTH	36 23	91 58
1		\$810	2	\$920	36	WIDTH ARM	21.5 27	55 69
		\$930	2	\$1,040	36	HEIGHT-DKB DEPTH-DKB	35-38 27	89-97 69
		\$930	2	\$1,040	36	WIDTH-DKB ARM-DKB	27 26.5-29.5	69 68-75
	****	\$970	2	\$1,080	36	SEAT-DKB WEIGHT	17-20 22 lbs	44-51
	00. 5.45	\$910	2	\$1,020	36	PACK	1	
		Note:				Additional metal fin	ish options:	
	Wood: Any standard wood fin Add \$150 for ferrules, eligible strictly on tag				P77 Polis	shed Chrome	Add	\$30
	Desk base (DKB) is P77 Polished Chrome				P60 Sa	tin Chrome	Add	\$40
	Memo sample requir	mechanism. ed for approval prior	o production	•	P70 S	atin Brass	Add	\$60
	Tapered wood legs (TWLG) pi			tool.	P75 An	itique Brass	Add	\$90



836 SOFIA LOUNG	E	CO	M	COMBO	FABRIC	OVERA	LL DIMENSIC	NS
	BASE OPTIONS	PRICE \$	YDS	PRICE \$	SF		IN	CM
	836-TWLG (tapered wood legs)	\$2,140	4	\$2,240	72	HEIGHT	45	114
	836-XTB (tall X base)	\$2,120	4	\$2,220	72	DEPTH	29	74
	836-XFB (flat X base)	\$2,200	4	\$2,300	72	WIDTH	30.5	77
	836-DB (disc base)	\$2,200	4	\$2,300	72	ARM	22	56
	836-QTW (quatre wood base)	\$2,290	4	\$2,290	72	SEAT	22	56
	,	Note: Vood: Any standard w	and finials	-+		WEIGHT	70 lbs	
	,	Metal: P77 Polished				PACK	1	
1	All metal bases and quatre wo	` ,		•				
		e required for approve pered wood legs (TWL		ction.				

837 JAZMIN LOUN	GE	СО	М	COMBO	FABRIC	OVERA	LL DIMENSIC	NS
	BASE OPTIONS	PRICE \$	YDS	PRICE \$	SF		IN	CM
	837-TWLG (tapered wood legs)	\$2,230	4	\$2,330	72	HEIGHT	47	119
	837-XTB (tall X base)	\$2,200	4	\$2,300	72	DEPTH	30	76
	837-XFB (flat X base)	\$2,310	4	\$2,410	72	WIDTH	32	81
	837-DB (disc base)	\$2,320	4	\$2,420	72	ARM	23	58
	837-QTW (quatre wood base)	\$2,390	4	\$2,490	72	SEAT	17	43
		Note:	fininh	-+		WEIGHT	77 lbs	
	v	Vood: Any standard w Metal: P77 Polished				PACK	1	
	All metal bases and quatre wo	` '						
	Memo sample	required for approv Disc Base (DB) pic		iction.				

840 LUXOR		CC	OM .	C	OL	OVERA	LL DIMENSIO	NS
	FRAME FINISH	PRICE \$	YDS	PRICE \$	SF		IN	CM
X X						HEIGHT	38	97
	Any Standard Wood Finish	\$770	1	\$810	18	DEPTH	21	53
	Any Standard Wood Finish	\$770	'	φοιυ	10	WIDTH	20	51
						WEIGHT	24 lbs	
רוי ו		Note:			,	PACK	2	
•		See #1840 for match	ning stool.					

841 LUXOR ARM		CC	OM .	C	OL	OVERA	LL DIMENSIC	NS
	FRAME FINISH	PRICE \$	YDS	PRICE \$	SF		IN	CM
YY						HEIGHT	38	97
	Any Standard Wood Finish	\$1,120	1	\$1,160	18	DEPTH	22	56
	Any Standard Wood Finish	\$1,120	'	\$1,100	10	WIDTH	24	61
						ARM	26	66
T I H		Note:				WEIGHT	28 lbs	
'	See	#1840 for matching	armless stool.			PACK	1	

860 RIVIERA	860 RIVIERA ARM		COM		COL / COMBO FABRIC		OVERALL DIMENSIONS	
	BACK OPTIONS	PRICE \$	YDS	PRICE \$	SF		IN	CM
	860-VB (veneer back)	\$1,390	0.75(2)	\$1,420	13.5(2)	HEIGHT	32	81
	860-UBP (upholstered back pad)	\$1,470	0.75	\$1,520	13.5	DEPTH	22.5	57
	860-UB (upholstered back)	\$1,540	2.5	\$1,600	45	WIDTH	24	61
		Note:				ARM	27.5	70
		Vood: Any standard				WEIGHT	30 lbs	
		Jpholstered back (UE	3) pictured.			PACK	1	

862 RIBBON ARM		WOOD SEAT (WS)	COM SEAT	PAD (USP)	OVERA	LL DIMENSIC	ONS
	BASE OPTIONS	PRICE \$	PRICE \$	YDS		IN	CM
	862-TMLG (tapered metal legs)	\$1,450	\$1,500	0.75(2)	HEIGHT	33.5	85
	862-TWLG (tapared wood legs)		\$1,600	0.75(2)	DEPTH	23.5	60
	862-PLGW (walnut plywood legs)		\$1,700	0.75(2)	WIDTH	22	56
	862-DKB (desk base)		\$1,600	0.75(2)	ARM (H)	28	71
// \/		Note:			WEIGHT	18 lbs	
, ,	Standard with walnut veneer shell with clea		beech plywood legs	if applicable.	PACK	1	
		/ood: Any standard wood finish. finish. Add \$10 for P77 Polished Chrom	e and P60 Satin Chr	ome.			
	Desk base (DKB) is P77 Polished Chrom	e five prong base with casters, swivel, I	ocking tilt & gas lift m				
	Walnut shell	and walnut plywood legs (PLGW) pictur	red.				

870 BOTTICELLI	870 BOTTICELLI		COM		COL		OVERALL DIMENSIONS		
	FRAME FINISH	PRICE \$	YDS	PRICE \$	SF		IN	CM	
						HEIGHT	35	89	
	Any Standard Wood Finish	\$530	4	\$570	18	DEPTH WIDTH	20	51	
6	Any Standard Wood Finish	φυου	ļ !	\$570	10		19	48	
						WEIGHT	24 lbs		
וויון		Note:				PACK	2		
'		See #1870 for match	ing stool.						

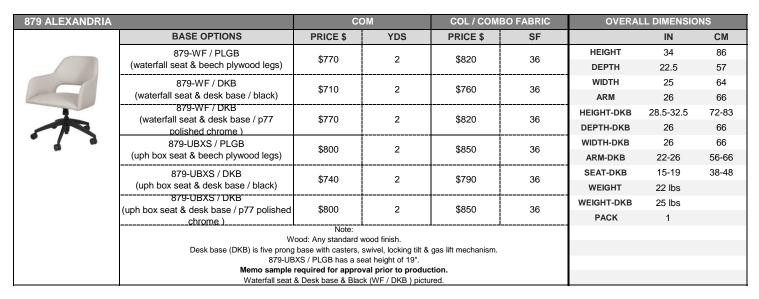
872-LB REGENT ST	TACK (LOW BACK)	CC	M	COL/COM	BO FABRIC	OVERALL DIMENSIONS		
	BACK OPTIONS	PRICE \$	YDS	PRICE \$	SF		IN	CM
	070 LD					HEIGHT	32.5	83
	872-LB (low back)	\$530	2	\$570	36	DEPTH	22	56
	(ion baok)					WIDTH	18	46
	070 L DV	\$560	2		ļ	WEIGHT	19 lbs	
	872-LBX (low back, X detail)			\$620	36	PACK	2	
	(ion saon, it actail)					STACKS	8	
' '		618 for an under-seat e chair dolly available	ome for an additional ganging device. price upon request.	•	eat.com.			

873-HB REGENT ST	TACK (HIGH BACK)	CC	OM	COL/COM	BO FABRIC	OVERA	LL DIMENSIC	NS
	BACK OPTIONS	PRICE \$	YDS	PRICE \$	SF		IN	CM
	070 LID			\$560	36	HEIGHT	37	94
	873-HB (high back)	\$530	2			DEPTH	24	61
	(g., 2001)					WIDTH	18	46
	070 LIDV		2			WEIGHT	19 lbs	
	873-HBX (high back, X detail)	\$560		\$610	36	PACK	2	
	(riight baok, 74 dotail)				(-	STACKS	8	
1 1 1		18 for an under-seat chair dolly available	ome for an addition ganging device. , price upon reques	t.				

875 OLYMPUS	875 OLYMPUS		COM		COL		OVERALL DIMENSIONS		
	FRAME FINISH	PRICE \$	YDS	PRICE \$	SF		IN	CM	
						HEIGHT	18	46	
	Any Standard Wood Finish	\$970	2	\$1,000	36	DEPTH	19	48	
	Any Standard Wood Finish	\$970	۷	\$1,000	30	WIDTH	49	124	
						WEIGHT	26 lbs		
•		Note: Fixed upholstere	d seat			PACK	1		
	Custom sizes & vario			n request.					

876 MONTEREY		CC	M	CC	DL	OVERAL	L DIMENSIO	ONS
	SEAT OPTIONS	PRICE \$	YDS	PRICE \$	SF		IN	CM
	876-WS	\$3,000				HEIGHT	18	46
	(wood seat) 876-CUS (single long cushion)	Ψ0,000				DEPTH	20	51
		\$3,200	2	\$3,260	36	WIDTH	72	183
-	(single long cushion)		۷	ψ3,200	30	WEIGHT-WS	80 lbs	
	876-CUT	\$3.300	4.5	\$3.420	81	WEIGHT-UPH	95 lbs	
	(3 X box cushions)	ψ3,300	4.5	ψ5,420	01	PACK	1	
	Wood: Any standard wood Custom sizes, various wood spe Single long cus		vood finish availab	le; pricing upon reque	est.			

877 BLEEKER DES	K	COM BA	COM BACK (UB)		BACK (VB)	OVERALL DIMENSIONS		ONS
	BASE FINISH	PRICE \$	YDS	PRICE \$	YDS		IN	CM
			1.75	\$640		HEIGHT	31-35	79-89
	P77 Polished Chrome	\$620			0.75(2)	DEPTH	26	66
	F77 Polistied Chlorite				0.73(2)	WIDTH	27	69
						SEAT	18-22	46-56
		Note:				WEIGHT	45 lbs	
		olstered seat. Veneer Back: Any standard wood finish. ong base with casters, swivel, locking tilt & gas lift mechanism.				PACK	1	
		Ipholstered back (UE						



880 BAZA		CC	M	COL / COM	BO FABRIC	OVERAI	LL DIMENSIC	NS
	BASE OPTIONS	PRICE \$	YDS	PRICE \$	SF		IN	CM
	880-SMLG (straight metal legs)	\$570	1.75	\$650	31.5	HEIGHT	33	84
	880-TMLG-R (tapered metal legs)	\$590	1.75	\$670	31.5	DEPTH	22	56
	880-TWLG-R (tapered wood legs)	\$760	1.75	\$840	31.5	WIDTH	20.5	52
	880-PLGB (beech plywood legs)	\$770	1.75	\$850	31.5	HEIGHT-ADKB	35.5-42.5	90-108
9	880-PLGW (walnut plywood legs)	\$810	1.75	\$890	31.5	DEPTH-ADKB	27	69
	880-QTW (quatre wood base)	\$900	1.75	\$980	31.5	WIDTH-ADKB	27	69
/ /	880-DKB (desk base)	\$670	1.75	\$750	31.5	SEAT-ADKB	21-28	53-71
1	880-ADKB (adjustable desk base)	\$770	1.75	\$850	31.5	WEIGHT	14 lbs	
						PACK	1	
					Α	dditional metal fini	sh options:	
	Wood: Any standard wood finisl	Note: n Metal: Any standar	rd powder coat finis	h	P77 Polis	hed Chrome	Add	\$30
	Desk base (DKB) is P77 Polished Chrome five	ve prong base with c			P60 Sat	in Chrome	Add	\$40
	n Tapered Metal Legs (TMLG)	nechanism. pictured. See #1880.	for matching stool		P70 Sa	atin Brass	Add	\$60
	. Lpored metal Lege (111125)	F 300 # 1000			P75 Ant	ique Brass	Add	\$90

889 BARRIO		VENNE	R BACK		OVERA	LL DIMENSIO	NS
, E. C.	BASE OPTIONS	PRICE \$	YD	s		IN	CM
	889-SMLG	\$640	1(2	2)	HEIGHT	31	79
	(straight metal legs)	фо.о	. (-	-/	DEPTH	22	56
	889-TMLG	\$660	1(2	2)	WIDTH	21	53
	(tapered metal legs)	Ψ000	1 (2	-)	HEIGHT-DKB	31-34	79-87
	889-TWLG	\$830	1(2	2)	DEPTH-DKB	27	69
1	(tapered wood legs)	Ψ000	1 (2	-)	WIDTH-DKB	27	69
1	889-PLGB	\$840	1(2)		SEAT-DKB	17.5-20.5	45-52
	(beech plywood legs)	ψ0+0			WEIGHT	18 lbs	
	889-PLGW	\$880		1(2)		1	
	(walnut plywood legs)		. (-	- <i>,</i> 			
	889-DKB (desk base)	\$740	1(2	2)			
		Note:		Α	dditional metal fin	ish options:	
		. / Metal: Any standard powder coat finis		P77 Polis	hed Chrome	Add	\$30
	Add \$150 for ferrules, eligible strictly on tapen Desk base (DKB) is P77 Polished Chrome fit			P60 Sat	in Chrome	Add:	\$40
	n	Desk base (DKB) is P77 Polished Chrome five prong base with casters, swivel, locking tilt & gas mechanism.		P70 Sa	atin Brass	Add	\$60
	Straight metal legs (SMLG) p	pictured. See #1889 for matching stool.	Ī	P75 Antique Brass		Add \$90	

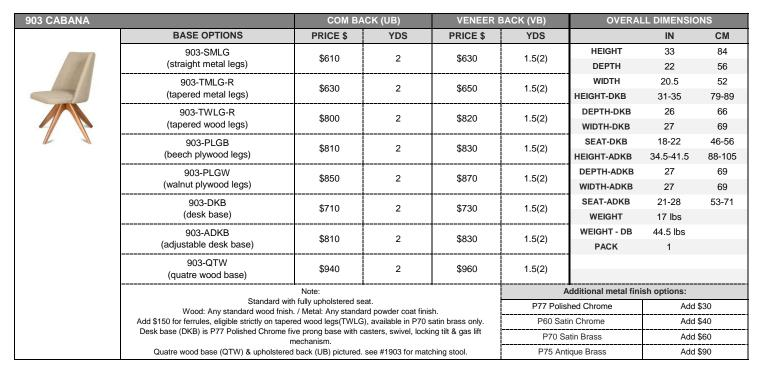
890 SHITAKE			OVERAL	L DIMENSIO	NS
	BASE OPTIONS	PRICE \$		IN	CM
	890-SMLG	\$630	HEIGHT-LG	30.5	77
	(straight metal legs)	φοσο	HEIGHT-SB	31.5	80
	890-SB	\$740	DEPTH	22.5	57
	(sled base)	Ψ7+0	WIDTH-LG	22	56
	Note:		WIDTH-SB	21	53
1 ,	Metal: P77 Polished Polypropylene shell; view shell colours on pro		WEIGHT	20 lbs	
4	Straight metal legs (SMLG) pictured. Se	PACK	1		

891 BLEEKER		COM BA	CK (UB)	VENEER B	ACK (VB)	OVERA	LL DIMENSIC	DNS
	BASE OPTIONS	PRICE \$	YDS	PRICE \$	YDS		IN	CM
	891-SMLG (straight metal legs)	\$610	1.75	\$630	1(2)	HEIGHT	34	86
	891-TMLG-R (tapered metal legs)	\$630	1.75	\$650	1(2)	DEPTH	21	53
	891-TWLG-R (tapered wood legs)	\$800	1.75	\$820	1(2)	WIDTH	21	53
	891-PLGB (beech plywood legs)	\$810	1.75	\$830	1(2)	HEIGHT-ADKB	34.5-41.5	88-105
	891-PLGW (walnut plywood legs)	\$850	1.75	\$870	1(2)	DEPTH-ADKB	27	69
. \	891-QTW (quatre wood base)	\$940	1.75	\$960	1(2)	WIDTH-ADKB	27	69
	891-ADKB (adjustable desk base)	\$810	1.75	\$830	1(2)	SEAT-ADKB	21-28	53-71
		<u> </u>				WEIGHT	25 lbs	
						PACK	1	
		Note:			Additional metal finish option			
		n fully upholstered sea		antin hanna ankı	P77 Pol	ished Chrome	Add	\$30
	Add \$150 for ferrules, eligible strictly on ta Wood: Any standard wood t				P60 S	atin Chrome	Add	\$40
	Beech plywood legs (PLGB) & upholstere	d back (UB) pictured.	See #1891 for ma	atching stool.	P70 S	Satin Brass	Add	\$60
				Ī	P75 A	ntique Brass	Add	\$90

898 NIKI ARM		COM		COL / COMBO FABRIC		OVERALL DIMENSIONS		
	FRAME FINISH	PRICE \$	YDS	PRICE \$	SF		IN	СМ
				\$870	31.5	HEIGHT	30	76
	P77 Polished Chrome	\$830	1.75			DEPTH	21	53
	F77 Polished Chilome			\$670		WIDTH	23	58
						ARM	29	
1 1		Note:				WEIGHT	25 lbs	
1 .	W	ood: Any standard v	wood finish.			PACK	1	

901 XENON		CC	M	COL / COMBO FABRIC		OVERALL DIMENSIONS		NS
	FRAME FINISH	PRICE \$	YDS	PRICE \$	SF		IN	CM
	Any Standard Powder Coat Finish	\$510	1.5	\$560	27	HEIGHT	33	84
	P77 Polished Chrome	\$540	1.5	\$590	27	DEPTH	21	53
	P60 Satin Chrome	\$550	1.5	\$600	27	WIDTH	15.5	39
	P70 Satin Brass	\$570	1.5	\$620	27	WEIGHT	20 lbs	
	P75 Antique Brass	\$600	1.5	\$650	27	PACK	1	
.		Note:						

902G RISOTTO AR	M GRAND	СОМ		COL / COMBO FABRIC		OVERALL DIMENSIONS		NS
	FRAME FINISH	PRICE \$	YDS	PRICE \$	SF		IN	CM
						HEIGHT	33	84
	Any Standard Wood Finish	\$970	2.5	\$1,090	45	DEPTH	25	64
	Any Standard Wood Finish					WIDTH	23	58
74						ARM	21.5	55
1 ' [\		Note:				WEIGHT	40 lbs	
· I						PACK	1	



904 BRANDO		COM BA	ACK (UB)	VENEER B	ACK (VB)	OVERAI	ALL DIMENSIONS	
	BASE OPTIONS	PRICE \$	YDS	PRICE \$	YDS		IN	CM
	904-SMLG	\$610	2	\$630	1.5(2)	HEIGHT	33	84
	(straight metal legs)	φοισ	2	Φ030	1.5(2)	DEPTH	22	56
	904-TMLG-R	\$630	2	\$650	1.5(2)	WIDTH	20.5	52
	(tapered metal legs)	ψ030	2	φοσο	1.5(2)	HEIGHT-DKB	31-35	79-89
	904-TWLG-R	\$800	2	\$820	1 5(2)	DEPTH-DKB	26	66
	(tapered wood legs)	φοσο	2	ΨΟΖΟ	1.5(2)	WIDTH-DKB	27	69
	904-PLGB	\$810	2	\$830	1.5(2)	SEAT-DKB	18-22	46-56
	(beech plywood legs)	φοτο		φοσο	1.5(2)	HEIGHT-ADKB	34.5-41.5	88-105
	904-PLGW	\$850	2	\$870	1.5(2)	DEPTH-ADKB	27	69
	(walnut plywood legs)	Ψοσο	<u> </u>	Ψοί σ		WIDTH-ADKB	27	69
	904-DKB	\$710	2	\$730	1.5(2)	SEAT-ADKB	21-28	53-71
	(desk base)	Ψ, ιο		Ψίου		WEIGHT	17 lbs	
	904-ADKB	\$810	2	\$830	1.5(2)	WEIGHT - DB	44.5 lbs	
	(adjustable desk base)	φοιο		φοσσ	1.5(2)	PACK	1	
	904-QTW (quatre wood base)	\$940	2	\$960	1.5(2)			
		Note:			Į.	Additional metal fini	sh options:	
	Standard with Wood: Any standard wood fnish	n fully upholstered se . / Metal: Anv standa		sh.	P77 Polis	hed Chrome	Add	\$30
	Add \$150 for ferrules, eligible strictly on taper	ed wood legs(TWLG	6), available in P70 s	satin brass only.	P60 Sat	in Chrome	Add	\$40
	Desk base (DKB) is P77 Polished Chrome fin	ve prong base with c nechanism.	casters, swivel, lock	ing tilt & gas lift	P70 Sa	atin Brass	Add \$60	
	Beech plywood legs (PLGB) & upholstere		d. see #1904 for ma	tching stool.	P75 Ant	tique Brass	Add	\$90

906 BRISTOL		CC	OM	СОМВО	FABRIC	OVERALL DIMENSIONS		
	BASE OPTIONS	PRICE \$	YDS	PRICE \$	SF		IN	CM
	906-TMLG (tapered metal legs)	\$690	1.75	\$790	31.5	HEIGHT DEPTH	32 20.5	81 52
	906-TWLG (tapered wood legs)	\$790	1.75	\$890	31.5	WIDTH WEIGHT	21 48 lbs	53
	906-XTB (tall X base)	\$740	1.75	\$840	31.5	PACK	1	
	906-DB (disc base)	\$740	1.75	\$840	31.5			
1 . 1 ,	906-PLGB (beech plywood legs)	\$810	1.75	\$910	31.5			
	906-PLGW (walnut plywood legs)	\$780	1.75	\$880	31.5			
	906-PED (pedestal base)	\$870	1.75	\$970	31.5			
	906-QTW (quatre wood base)	\$1,020	1.75	\$1,120	31.5			
	Add \$150 for ferrules, eligible strictly All metal bases and quatre woo Tapered Wo *Please refer to webs	od base (QTW) com ood Legs With Ferru	egs(TWLG), availab le standard with swi lles (TWLG) picture ensions depending o	le in P70 satin brass vel; no return swivel. d.				

919 BUBBLE			OVERA	L DIMENSIO	NS
	FRAME FINISH	PRICE \$		IN	CM
			HEIGHT	31.5	80
	P77 Polished Chrome	\$550	DEPTH	21	53
1	FTT Folished Chilome	Ψ000	WIDTH	20	51
/ i\ \			WEIGHT	10 lbs	
			PACK	2	
	Note: Polypropylene shell; view shell colours on pro	STACK	5		
* -	. 27 - 127				

920 BUBBLE ARM			OVERA	LL DIMENSIO	NS
	FRAME FINISH	PRICE \$		IN	CM
			HEIGHT	31.5	80
	P77 Polished Chrome	\$640	DEPTH	21	53
	FTT Folistied Chlottle	\$040	WIDTH	23	58
			ARM	25.5	65
			WEIGHT	15.5 lbs	
,1 ,1	Note: Polypropylene shell; view shell colours on pro	PACK	2		
-1	- 177		STACK	5	

924 KATIE		CC	OM	COL/COM	BO FABRIC	OVERALL DIMENSIONS		
	BASE OPTIONS	PRICE \$	YDS	PRICE \$	SF		IN	CM
	924-PLGW (walnut plywood legs)	\$980	2.5	\$1,030	45	HEIGHT DEPTH	34 24	86 61
	924-PLGB (beech plywood legs)	\$930	2.5	\$980	45	WIDTH	26.5	67
	924-DKB					HEIGHT-DKB DEPTH-DKB	33-38 26	84-97 66
	(desk base / black)	\$830	2.5	\$880	45	WIDTH-DKB	26	66
6	924-DKB	\$870	2.5	\$920	45	SEAT-DKB	18-23	46/58
	(desk base / p77 polished chrome)	Notes	L	<u> </u>	 	WEIGHT WEIGHT-DKB	28 lbs	
	Note: Wood: Any standard wood finish.						37 lbs	
	Desk base (DKB) is five prong base with casters, swivel, locking tilt & gas lift mechanism. Memo sample required for approval prior to production.					PACK	1	
		required for appro esk Base Black (DK		ction.				

925 THOMPSON		COM		POLYURETHANE UPH	OVERALL DIMENSIONS		
	BASE FINISH	PRICE \$	YDS	PRICE \$		IN	CM
			2		HEIGHT	38-41	97-104
					DEPTH	26	66
	P77 Polished Chrome	\$750		\$670	WIDTH	28	71
					SEAT	19-22	
					WEIGHT	37 lbs	
		Note:			PACK	1	
	eige and brown polyu	ırethane available.					

926 METROPOLE		CC	DM	POLYURETHANE UPH	OVERALL DIMENSION		NS
	BASE FINISH		YDS	PRICE \$		IN	CM
					HEIGHT	32.5-35.5	83-90
					DEPTH	25	64
	P77 Polished Chrome	\$680	2.25	\$570	WIDTH	26	66
					SEAT	16-19	41-48
					WEIGHT	30 lbs	
0/1/0	Note: Black, beige and brown polyurethane available.					1	
	Memo sample required for approval prior to production.						

927 IGLOO		*POLY SHELL	COM SEAT	PAD (USP)	COM (US	SP/UBP)	OVERAL	L DIMENSIC	NS
	BASE OPTIONS	PRICE \$	PRICE \$	YDS	PRICE \$	YDS		IN	CM
	927-SMLG (straight metal legs)	\$420	\$570	1.5(2)	\$720	1.5	HEIGHT	31.5	80
	(Straight metariegs)				 		DEPTH	22.5	57
	927-SB	\$580	\$730	1.5(2)	\$880	1.5	WIDTH	24.5	62
	(sled base)	led base)	4000	 	WEIGHT	25 lbs			
	927-XB	\$580	\$730	1.5(2)	\$880 1.5	1.5	PACK	1	
1 1	(X base)	ψ300	Ψίσο	1.5(2)	ΨΟΟΟ	1.5	STACK-SMLG	5	
, ,			Note:			А	Additional metal finish options:		
1			ndard powder coat fi			P77 Polisl	ned Chrome	Add \$30	
	*Polyureti	nane shell; view shell colo			com.	P60 Sati	n Chrome	Add	\$40
		**Stack option only availble in SMLG model. of shell only for uph. seat pad (USP) and uph. seat pad & back pad (USP/UBP).			oad (USP/UBP).	P70 Sa	itin Brass	Add	\$60
	Str	aight metal legs (SMLG)	& Polyurethane shel	I (POLY) pictured.		P75 Ant	que Brass	Add	\$90

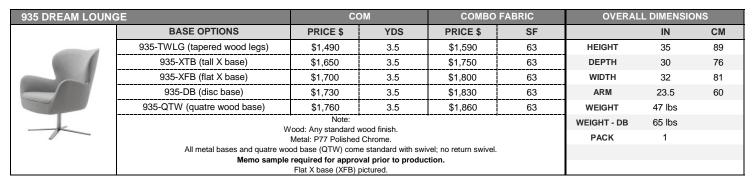
928 IGLOO LOUNG	E	CC	OM	COL / COMBO FABRIC		OVERALL DIMENSIONS		NS
	FRAME FINISH	PRICE \$	YDS	PRICE \$	SF		IN	CM
	P77 Polished Chrome			\$1,900		HEIGHT	28	71
		\$1,700	3		54	DEPTH	27.5	70
	F// Folished Chlome			\$1,900	54	WIDTH	29	74
						WEIGHT	40 lbs	
	Note: Only available in fully upholstered.						1	
Memo sample required for approval prior to production.								

930 PANORAMA LO	DUNGE	CC	M	СОМВО	FABRIC	OVERA	LL DIMENSIO	NS
	BASE OPTIONS	PRICE \$	YDS	PRICE \$	SF		IN	CM
	930-DB (disc base)	\$1,590	3.25	\$1,690	58.5	HEIGHT DEPTH	35 31.5	89 80
	930-XTB	\$1,550	3.25	\$1,650	58.5	WIDTH	34	86
- T	(tall X base)	\$1,550	3.25	\$1,050	36.3	HEIGHT DEPTH	24	61
	930-XFB	\$1,550	3.25	\$1,650	58.5	WEIGHT	65 lbs	
/ / /	(flat X base)	Ψ1,000		Ψ1,000		HEIGHT DEPTH WIDTH ARM WEIGHT	1	
	930-WLG (wood legs)	\$1,690	3.25	\$1,790	58.5	HEIGHT DEPTH WIDTH ARM WEIGHT		
	Metal: P77 Polished Chrome.	Note: /ood: Any standard v All metal bases come required for appro Wood legs (WLG) p	e standard with swi					

931 PANORAMA OT	TOMAN	CC	M	СОМВО	FABRIC	OVERA	LL DIMENSIC	NS
	BASE OPTIONS	PRICE \$	YDS	PRICE \$	SF		IN	CM
	931-DB	\$690	1.75	\$790	31.5	HEIGHT	17.5	44
	(disc base)	φοσο	1.75	Ψ790	31.3	DEPTH	23	58
	931-XFB	\$690	1.75	\$790	31.5 WIDTH WEIGHT	23.5	60	
	(flat X base)	φυσυ	1.75	φτ ο υ 31.3	WEIGHT	20 lbs		
/ \	931-WLG (wood legs)	\$790	1.75	\$890	31.5	PACK	2	
′ `	Metal: P77 Polished Chrome. Memo sample	Note: Wood: Any standard wood finish. Metal: P77 Polished Chrome. All metal bases come standard with swivel; no return swivel. Memo sample required for approval prior to production. Wood legs (WLG) pictured.						

933 SAPHIRE LOUN	NGE	CC	OM .	СОМВО	FABRIC	OVERA	LL DIMENSIC	NS
	BASE OPTIONS	PRICE \$	YDS	PRICE \$	SF		IN	CM
						HEIGHT	41.5	105
4	933-XTB	\$1.330	3.5	\$1.430	63	DEPTH	30.5	77
	(tall X base)	φ1,330	3.3	φ1,430	03	IN HEIGHT 41.5	33.5	85
						WEIGHT	65 lbs	
		Note:				PACK	1	
	Metal: P77 Polished Chrome. All			,	swivel			
	Memo sample re	equired for appro	oval prior to pro	duction.				

934 ORACLE LOUI	NGE	СО	M	СОМВО	FABRIC	OVERA	LL DIMENSIC	NS
	BASE OPTIONS	PRICE \$	YDS	PRICE \$	SF		IN	CM
1	934-WLG (wood legs)	\$1,700	3.75	\$1,800	63	HEIGHT	44.5	113
	934-XTB (tall X base)	\$1,610	3.75	\$1,710	63	DEPTH	33	84
	934-XFB (flat X base)	\$1,700	3.75	\$1,800	63	WIDTH	30	76
\	934-DB (disc base)	\$1,700	3.75	\$1,800	63	ARM	24.5	62
	934-QTW (quatre wood base)	\$1,810	3.75	\$1,910	63	SEAT	17.5	44
		Note: Vood: Any standard w	and finish			WEIGHT	44 lbs	
	· ·	Metal: P77 Polished				PACK	1	
	All metal bases and quatre we	` ,						
	Memo sample	e required for approv Wood legs (WLG) p		ction.				



936 ELLINGTON AF	RM	СО	М	СОМВО	FABRIC	OVERAL	L DIMENSIC	ONS
	BASE OPTIONS	PRICE \$	YDS	PRICE \$	SF		IN	CM
	936-TWLG	\$990	2	\$1,090	36	HEIGHT	IN 31 23.5 24 26 30.5-33 27 28 24.5-27 31 lbs 47 lbs 1	79
	(tapered wood legs)	ψοσο		Ψ1,090		DEPTH	23.5	60
	936-XTB	\$990	2	\$1,090	36	WIDTH	24	61
	(tall X base)	Ψοσο		Ψ1,030		ARM	IN 31 23.5 24 26 30.5-33 27 28 24.5-27 31 lbs	66
	936-DKB	\$890	2	\$990	36	HEIGHT - DKB	30.5-33	77-84
	(desk base)	4000		Ψοσο		DEPTH - DKB	27	69
	936-DB	\$1,030	2	\$1,130	36	WIDTH - DKB	28	71
	(disc base)	V. ,000	-	4.,.00		ARM - DKB	24.5-27	62-71
	936-QTW	\$1,050	2	\$1,150	36	WEIGHT	31 lbs	
	(quatre wood base)	V .,000	-]		WEIGHT - DB	47 lbs	
		Note:				PACK	1	
	Wood: Any sta All metal bases and quatre v	ndard wood finish. / Met						
	Desk base (DKB) is P77 Polished Chro				echanism.			
		le required for approv Quatre wood base (QTV		iction.				
		Qualite wood base (QTV	v) pictured.					

938 PARKSIDE ARM	Л	CC	OM	СОМВО	FABRIC	OVERAL	L DIMENSIO	NS	
	BASE OPTIONS	PRICE \$	YDS	PRICE \$	SF		IN	CM	
	938-TWLG	\$960	2	\$1,060	36	HEIGHT	31.5	80	
	(tapered wood legs)	Ψ500		Ψ1,000		DEPTH	25	64	
	938-XTB	\$950	2	\$1,050	36	WIDTH	25	64	
	(tall X base)			Ψ1,000		ARM	28	71	
	938-DKB	\$890	2	\$990	36	HEIGHT - DKB	31.5-34.5	80-88	
	(desk base)		_	φοσσ		DEPTH - DKB WIDTH - DKB	27	69	
	938-DB	\$990	2	\$1,090	36	WIDTH - DKB	27	69	
	(disc base)		_	ψ.,σσσ		ARM - DKB	24.5-27	62-69	
	938-QTW	\$1,090	2	\$1,190	36	WEIGHT	29 lbs		
	(quatre wood base)	4 1,000	_	4 1, 100		WEIGHT - DB	45 lbs		
		Note:				PACK	1		
	Wood: Any stand All metal bases and quatre wo	ard wood finish. / Me							
	Desk base (DKB) is P77 Polished Chrom	e five prong base wi	th casters, swivel, le	ocking tilt & gas lift m			HEIGHT 31.5 80 DEPTH 25 64 WIDTH 25 64 ARM 28 71 HEIGHT - DKB 31.5-34.5 80-88 DEPTH - DKB 27 69 WIDTH - DKB 27 69 ARM - DKB 24.5-27 62-69 WEIGHT 29 lbs WEIGHT - DB 45 lbs		
	Memo sample	required for appro Disc base (DB) pi		tion.					
		Disc base (DB) p	otureu.						

940 EMPIRE ARM		CC	OM	СОМВО	FABRIC	OVERAL	L DIMENSIC	ONS
	BASE OPTIONS	PRICE \$	YDS	PRICE \$	SF		IN	CM
	940-TWLG	\$950	2.25	\$1,050	40.5	HEIGHT	33	84
	(tapered wood legs)	ψ930	2.23	ψ1,050	40.5	DEPTH	24	61
	940-XTB	\$940	2.25	\$1,040	40.5	WIDTH	24.5	62
	(tall X base)	Ψ5+0	2.20	Ψ1,040	40.0	ARM	IN 33 24	69
	940-DKB	\$850	2.25	\$950	40.5	HEIGHT - DKB	31.5-35	80-89
	(desk base)		2.20	φοσσ	10.0	DEPTH - DKB	27	69
	940-DB	\$980	2.25	\$1,080	40.5	WIDTH - DKB	28	71
	(disc base)			ψ.,σσσ		ARM - DKB	25.5-29	65-74
	940-QTW	\$1,010	2.25	\$1,110	40.5	WEIGHT	33 24 24.5 27 31.5-35 27 28 25.5-29 29 lbs 45 lbs	
	(quatre wood base)	ψ.,σ.σ		\$ 1,110		WEIGHT - DB	45 lbs	
		Note:				PACK	1	
	Wood: Any standa All metal bases and quatre woo	ard wood finish. / Me						
	Desk base (DKB) is P77 Polished Chromi							
	Memo sample	Memo sample required for approval prior to production. Tall X base (XTB) pictured.						
		Tall A Dase (ATB)	Jicturea.					

942 ECLIPSE ARM		CC	OM	СОМВО	FABRIC	OVERAI	LL DIMENSIO	NS
	BASE OPTIONS	PRICE \$	YDS	PRICE \$	SF		IN	CM
	942-XTB	\$990	2.25	\$1,090	40.5	HEIGHT	30.5	77
	(tall X base)	ψ990	2.23	Ψ1,090	40.5	DEPTH	21.5	55
	942-DKB	\$870	2.25	\$970	40.5	WIDTH	24.5	62
	(desk base)	ΨΟ/Ο	2.23	ψ910	40.5	ARM	26	66
	942-DB	\$1,020	2.25	\$1,120	40.5	HEIGHT - DKB	30.5-33.5	77-85
	(disc base)	Ψ1,020	2.20	Ψ1,120	40.0	DEPTH - DKB	27	69
	942-QTW	\$1,080	2.25	\$1,180	40.5	WIDTH - DKB	28	71
	(quatre wood base)	Ψ1,000	2.20	Ψ1,100	40.0	ARM - DKB	23.5-27	60-69
		Note:				WEIGHT	34 lbs	
	,	ard wood finish. / Me				WEIGHT - DB	50 lbs	
	All metal bases and quatre wo Desk base (DKB) is P77 Polished Chrom	, ,				PACK	1	
	Memo sample required for approval prior to production.							
	Qu	atre wood base (QT	W) pictured.					

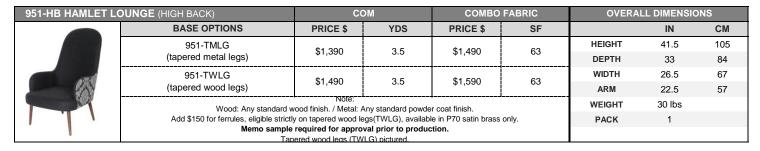
	CC	OM	СОМВО	FABRIC	OVERAI	LL DIMENSIO	NS
BASE OPTIONS	PRICE \$	YDS	PRICE \$	SF		IN	CM
944-TWLG	\$1,030	2	\$1,130	36	HEIGHT	30	76
(tapered wood legs)					DEPTH	23	58
944-XTB	\$1,060	2	\$1 160	36	WIDTH	25	64
(tall X base)	Ψ1,000		ψ1,100		ARM	24.5	62
944-DKB	\$030	2	\$1.030	36	HEIGHT-DKB	28.5-30.5	72-77
(desk base)	ψ930	2	ψ1,030	30	HEIGHT DEPTH WIDTH ARM	27	69
944-DB	\$1.080	2	\$1.180	36	DEPTH-DKB WIDTH-DKB ARM-DKB HEIGHT-ADKB DEPTH-ADKB	28	71
(disc base)	\$1,000	2	\$1,100	30		22.5-26.5	57-67
944-ADKB	¢1 220	2	¢1 330	36	HEIGHT-ADKB	32-39	81-99
(adjustable desk base)	φ1,230	2	\$1,330	30	DEPTH-ADKB	39	99
944-QTW	\$1.160	2	¢1 260	36	DEPTH WIDTH ARM HEIGHT-DKB DEPTH-DKB WIDTH-DKB ARM-DKB HEIGHT-ADKB DEPTH-ADKB WIDTH-ADKB ARM-ADKB SEAT-ADKB WEIGHT WEIGHT - DB	27	69
(quatre wood base)	\$1,100	2	φ1,200	30	ARM-ADKB	27-34	69-86
	Note:				SEAT-ADKB	22-29	56-74
					WEIGHT	31 lbs	
					WEIGHT - DB	47 lbs	
	required for appro	val prior to produc			PACK	1	
	944-TWLG (tapered wood legs) 944-XTB (tall X base) 944-DKB (desk base) 944-DB (disc base) 944-ADKB (adjustable desk base) 944-QTW (quatre wood base) Wood: Any stand All metal bases and quatre wo Desk base (DKB) is P77 Polished Chrom	BASE OPTIONS PRICE \$ 944-TWLG (tapered wood legs) \$1,030 944-XTB (tall X base) \$1,060 944-DKB (desk base) \$930 944-DB (disc base) \$1,080 944-ADKB (adjustable desk base) \$1,230 944-QTW (quatre wood base) \$1,160 Note: Wood: Any standard wood finish. / Mk All metal bases and quatre wood base (QTW) com Desk base (DKB) is P77 Polished Chrome five prong base with Memo sample required for appro	944-TWLG (tapered wood legs) \$1,030 2 944-XTB (tall X base) \$1,060 2 944-DKB (desk base) \$930 2 944-DB (disc base) \$1,080 2 944-ADKB (adjustable desk base) \$1,230 2 944-QTW (quatre wood base) \$1,160 2 Note: Wood: Any standard wood finish. / Metal: P77 Polished Chall metal bases and quatre wood base (QTW) come standard with swith Desk base (DKB) is P77 Polished Chrome five prong base with casters, swivel, ke	BASE OPTIONS PRICE \$ YDS PRICE \$ 944-TWLG (tapered wood legs) \$1,030 2 \$1,130 944-XTB (tall X base) \$1,060 2 \$1,160 944-DKB (desk base) \$930 2 \$1,030 944-DB (disc base) \$1,080 2 \$1,180 944-ADKB (adjustable desk base) \$1,230 2 \$1,330 944-QTW (quatre wood base) \$1,160 2 \$1,260 Note: Wood: Any standard wood finish. / Metal: P77 Polished Chrome. All metal bases and quatre wood base (QTW) come standard with swivel; no return swivel. Desk base (DKB) is P77 Polished Chrome five prong base with casters, swivel, locking tilt & gas lift m Memo sample required for approval prior to production.	BASE OPTIONS PRICE \$ YDS PRICE \$ SF 944-TWLG (tapered wood legs) \$1,030 2 \$1,130 36 944-XTB (tall X base) \$1,060 2 \$1,160 36 944-DKB (desk base) \$930 2 \$1,030 36 944-DB (disc base) \$1,080 2 \$1,180 36 944-ADKB (adjustable desk base) \$1,230 2 \$1,330 36 944-QTW (quatre wood base) \$1,160 2 \$1,260 36 Note: Wood: Any standard wood finish. / Metal: P77 Polished Chrome. All metal bases and quatre wood base (QTW) come standard with swivel; no return swivel. Desk base (DKB) is P77 Polished Chrome five prong base with casters, swivel, locking tilt & gas lift mechanism. Memo sample required for approval prior to production.	SEASE OPTIONS	Sear

946 BABBLE ARM		CC	M	СОМВО	FABRIC	OVERAL	L DIMENSIO	NS
	BASE OPTIONS	PRICE \$	YDS	PRICE \$	SF		IN	CM
	946-TWLG	\$1,010	2.5	\$1,110	45	HEIGHT	32.5	83
	(tapered wood legs)	Ψ1,010		Ψ1,110		DEPTH	22.5	57
	946-XTB	\$1,030	2.5	\$1,130	45	WIDTH	23	58
	(tall X base)			ψ.,.σσ		ARM	26	66
	946-DKB	\$870	2.5	\$970	45	HEIGHT - DKB	32.5 22.5 23 26	80-88
	(desk base)	ψο. σ		ψο. σ		DEPTH - DKB	28	71
// //	946-DB	\$1,030	2.5	\$1.130	45	WIDTH - DKB	27	69
// \/	(disc base)	,,,,,,,,,,,,,,,,,,,,,,,,,,,,,,,,,,,,,,,		, , , ,		HEIGHT DEPTH WIDTH ARM HEIGHT - DKB DEPTH - DKB		62-69
1	946-QTW	\$1,100	2.5	\$1,200	45	DEPTH WIDTH ARM HEIGHT - DKB DEPTH - DKB WIDTH - DKB ARM - DKB WEIGHT	31 lbs	
	(quatre wood base)	, , , ,				WEIGHT - DB	IN 32.5 22.5 23 26 31.5-34.5 28 27 24.5-27 31 lbs	
		Note:				PACK	1	
	Wood: Any stand All metal bases and quatre wo	ard wood finish. / Me						
	Desk base (DKB) is P77 Polished Chrom	e five prong base wit	th casters, swivel, l	ocking tilt & gas lift m				
	-	required for appro- ered wood legs (TW		ction.				
	Тар	erea wood legs (1 W	LO) pictured.					

948 HAMLET		CC	M	СОМВО	FABRIC	OVERAL	L DIMENSI	ONS
	BASE OPTIONS	PRICE \$	YDS	PRICE \$	SF		IN	CM
	040 TML C D					HEIGHT	33	84
	948-TMLG-R (tapered metal legs)	\$690	1.25	\$790	22.5	DEPTH	20	51
	(taporod motar logo)					WIDTH	19.5	50
	0.40 TMU 0. D					HEIGHT-ADKB	35-42	89-107
/ I\ \	948-TWLG-R (tapered wood legs)	\$790	1.25	\$890	22.5	DEPTH WIDTH	27	69
1 1' \	(taporod wood togo)					WIDTH-ADKB	27	69
	0.40 A DIVD					DEPTH WIDTH HEIGHT-ADKB DEPTH-ADKB WIDTH-ADKB SEAT-ADKB WEIGHT	20-27	51-69
	948-ADKB (adjustable desk base)	\$890	1.25	\$990	22.5		14 lbs	
	(adjustable desir base)						1	
	I -		gs(TWLG), availab	le in P70 satin brass ction.	only.	WIDTH 19.5 HEIGHT-ADKB 35-42 DEPTH-ADKB 27 WIDTH-ADKB 27 SEAT-ADKB 20-27 WEIGHT 14 lbs		

949 HAMLET ARM		CC	OM	СОМВО	FABRIC	OVERA	LL DIMENSIC	NS
	BASE OPTIONS	PRICE \$	YDS	PRICE \$	SF		IN	CM
	949-TMLG	\$1.090	2	\$1.190	36	HEIGHT	32.5	83
a sol	(tapered metal legs)	\$1,090	2	\$1,190	30	DEPTH	27.5	70
	949-TWLG	\$1.190	2	\$1.290	36	WIDTH	23.5	60
6.1	(tapered wood legs)	, ,	2	\$1,290	30	ARM	25.5	65
	Wood: Any standard w	ood finish. / Metal: A	Any standard powde	r coat finish.		WEIGHT	32.5 27.5 23.5	
1 \	Add \$150 for ferrules, eligible strictly	on tapered wood le	gs(TWLG), availabl	e in P70 satin brass	only.	PACK	1	
	Memo sample Tapered wood legs (TV)	required for appro						

950-LB HAMLET LC	DUNGE (LOW BACK)	CC	OM	СОМВО	FABRIC	OVERA	LL DIMENSIO	NS
	BASE OPTIONS	PRICE \$	YDS	PRICE \$	SF		IN	CM
	950-TMLG	\$1.290	3	\$1.390	54	HEIGHT	33.5	85
	(tapered metal legs)	ψ1,290	3	Ψ1,590	54	DEPTH	30.5	77
(18)	950-TWLG	\$1.390	3	\$1.490	54	WIDTH	26	66
	(tapered wood legs)	(tapered wood legs)	54	ARM	33.5 30.5	58		
	Wood: Any standard w	ood finish. / Metal: A	Anv standard powde	r coat finish.		WEIGHT	28 lbs	
1 1 '	Add \$150 for ferrules, eligible strictly	on tapered wood le	egs(TWLG), availab	le in P70 satin brass	only.	PACK	1	
1		required for appro ered wood leas (TW		ction.				



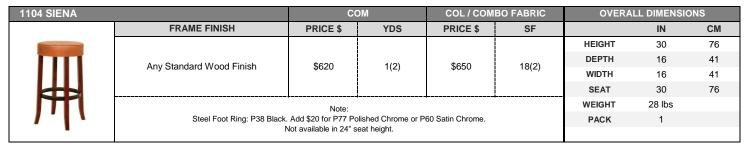
952 AZALEA LOUN	GE	CC	OM	СОМВО	FABRIC	OVERA	LL DIMENSIO	ONS
	BASE OPTIONS	PRICE \$	YDS	PRICE \$	SF		IN	СМ
	952-SMLG (straight metal legs)	\$1,640	2.25	\$1,740	40.5	HEIGHT DEPTH	34 29	86 74
	952-TWLG (tapered wood legs)	\$1,640	2.25	\$1,740	40.5	WIDTH ARM	29 25	74 64
	952-XTB (tall X base)	\$1,660	2.25	\$1,760	40.5	WEIGHT	? lbs	04
	952-XTB (flat X base)	\$1,660	2.25	\$1,760	40.5	FACK		
	952-DB (disc base)	\$1,660	2.25	\$1,760	40.5			
	952-QTW (quatre wood base)	\$1,660	2.25	\$1,860	40.5			
	All metal bases and quatre Memo sam g	Note: Wood: Any standard v Metal: P77 Polished wood base (QTW) com ole required for appro Disc Base (DB) p	l Chrome. le standard with sw val prior to produ					

954 FLUID LOUNGE		CO	M	СОМВО	FABRIC	OVERALL DIMENSIONS		NS
	BASE OPTIONS	PRICE \$	YDS	PRICE \$	SF		IN	CM
	954-WLG (wood legs)	\$1,540	2.75	\$1,640	49.5	HEIGHT	32.5	83
	954-XTB (tall X base)	\$1,630	2.75	\$1,730	49.5	DEPTH	31	79
	954-XFB (flat X base)	\$1,630	2.75	\$1,730	49.5	WIDTH	30.5	77
	954-DB (disc base)	\$1,650	2.75	\$1,750	49.5	ARM (H)	23.5	60
	954-QTW (quatre wood base)	\$1,680	2.75	\$1,780	49.5	WEIGHT	44 lbs	
	V	Note: Wood: Any standard w Metal: P77 Polished				PACK	1	
	All metal bases and quatre wo Memo sample	ood base (QTW) come e required for approv Disc base (DB) pic	al prior to produ					

955 GLOW ARM		CC	M	СОМВО	FABRIC	OVERALL DIMENSIONS		
	BASE OPTIONS	PRICE \$	YDS	PRICE \$	SF		IN	CM
	955-TWLG (tapered wood legs)	\$1,070	2.25	\$1,170	40.5	HEIGHT	33	84
	955-XTB (tall X base)	\$1,080	2.25	\$1,180	40.5	DEPTH	24	61
	955-DB (disc base)	\$1,090	2.25	\$1,190	40.5	WIDTH	24	61
	955-QTW (quatre wood base)	\$1,160	2.25	\$1,260	40.5	WEIGHT	30 lbs	
	Tall X base (XTB) , disk base (DB) and Desk base (DKB) is P77 Polished Chrom		TW) come standa h casters, swivel, val prior to produ	rd with swivel; no retulocking tilt & gas lift m		PACK	1	

962 MULHOLLAND		CC	OM	COL/COM	BO FABRIC	OVERA	LL DIMENSIO	NS
	FRAME FINISH	PRICE \$	YDS	PRICE \$	SF		IN	CM
						HEIGHT	31	79
	Any Standard Wood Finish	\$630	2.5	\$680	45	DEPTH	20.5	52
	Ariy Standard Wood Firiish	φοσο	2.5	\$000	45	WIDTH	23.5	60
Γ						WEIGHT	40 lbs	
11 . 1		Note: PACK				1		
1								

996 CUBE		CC	M	COL / COME	BO FABRIC	OVERA	LL DIMENSIC	NS
	FRAME FINISH	PRICE \$	YDS	PRICE \$	SF		IN	CM
	Any Standard Powder Coat Finish	\$380	1(2)	\$410	18(2)	HEIGHT	18	46
	P77 Polished Chrome	\$410	1(2)	\$440	18(2)	DEPTH	15.5	39
	P60 Satin Chrome	\$420	1(2)	\$450	18(2)	WIDTH	15.5	39
	P70 Satin Brass	\$440	1(2)	\$470	18(2)	WEIGHT	24 lbs	
	P75 Antique Brass	\$470	1(2)	\$500	18(2)	PACK	2	
,	,	Note: See #1996 for match	ning stool.					



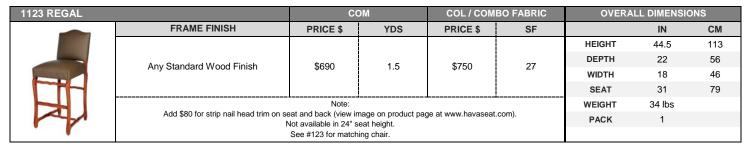
1109 VIVA		SHE	OVERALL DIMENSIONS			
	FRAME FINISH	P01 NATURAL	STANDARD WOOD FINISH		IN	СМ
WAND.	P77 Polished Chrome	\$670	\$710	HEIGHT	44.5	113
	P60 Satin Chrome	\$680	\$720	DEPTH	23	58
	P70 Satin Brass	\$720	\$760	WIDTH	19	48
	P75 Antique Brass	\$770	\$810	SEAT	29	74
		Note:	-	WEIGHT	32 lbs	
		& veneer shells available; pricing upo	PACK	1		
1	Available in 24	vailable in 24" seat height. See #109 for matching chair.				

1114 GRAMERCY		CC	DM	COL / COMBO FABRIC		OVERALL DIMENSIONS		
	BACK OPTIONS	PRICE \$	YDS	PRICE \$	SF		IN	CM
					HEIGHT	43.5	110	
	1114-UB	\$910	2	\$1.010	36	HEIGHT DEPTH WIDTH SEAT WEIGHT	22.5	57
	(upholstered inside & outside back)	φσιο	2	\$1,010 36	WIDTH	19.5	50	
						SEAT	31	79
NHY		Note:				WEIGHT	40 lbs	
11./	W	ood: Any standard v Available in 24" sea				PACK	1	
	Upholstered inside & outside bad	Available in 24" seat height. outside back (UB) pictured. See #113, #114 and #115 for matching chair.						

1116 PRIZM		CC	M	COL / COME	BO FABRIC	OVERALL DIMENSIONS		
	FRAME FINISH	PRICE \$	YDS	PRICE \$	SF		IN	CM
	Any Standard Powder Coat Finish	\$750	1.5	\$810	27	HEIGHT	43	109
	P77 Polished Chrome	\$800	1.5	\$860	27	DEPTH	19.5	50
	P60 Satin Chrome	\$810	1.5	\$870	27	WIDTH	15.5	39
	P70 Satin Brass	\$850	1.5	\$910	27	SEAT	30	76
17	P75 Antique Brass	\$900	1.5	\$960	27	WEIGHT	35 lbs	
, 1						PACK	1	
		Note: Available in 24" sea	t height					
		, (valiable ii) 2 1 000	a rioigita					

1118 KENSINGTON		CC	COM COL / COMBO FABRIC		BO FABRIC	OVERALL DIMENSIONS			
	FRAME FINISH	PRICE \$	YDS	PRICE \$	SF		IN	CM	
						HEIGHT	44.5	113	
	Any Standard Wood Finish	\$610	1.5	¢670	\$670 27 DEPTH	19.5	50		
	Any Standard Wood Fillish	\$610	1.5	\$670	21	WIDTH	17	43	
						SEAT	29	74	
H		<u> </u>				WEIGHT	33 lbs		
1 1,	Available in 2	Note: 4" seat height. See #	£118 for matching ch	nair		PACK 1			
224	Available ir		o . o						

1122 ZEUS		CC	M	COL / COMBO FABRIC		OVERALL DIMENSIONS		
	FRAME FINISH	PRICE \$	YDS	PRICE \$	SF		IN	CM
	Any Standard Powder Coat Finish	\$470	1(2)	\$500	18(2)	HEIGHT	31	79
// \\	P77 Polished Chrome	\$520	1(2)	\$550	18(2)	DEPTH	17.5	44
AT-H	P60 Satin Chrome	\$530	1(2)	\$560	18(2)	WIDTH	17.5	44
11	P70 Satin Brass	\$570	1(2)	\$600	18(2)	SEAT	31	79
/ \.	P75 Antique Brass	\$620	1(2)	\$650	18(2)	WEIGHT	28 lbs	
						PACK	1	
		Note: lot available in 24" s	eat height.					
	Not available in 24" seat height.							



1124 DURBY		CC	OM	COL		OVERALL DIMENSIONS		
	FRAME FINISH	PRICE \$	YDS	PRICE \$	SF		IN	CM
(1991)))						HEIGHT	30.5	77
	Any Standard Wood Finish	\$410	1(2)	\$440	19/2)	DEPTH	17	43
	Any Standard Wood Finish	Φ410	1(2)	Φ440	18(2)	WIDTH	17	43
				IN CM HEIGHT 30.5 77 DEPTH 17 43 WIDTH 17 43	74			
		Note:			,	WEIGHT	24 lbs	
1 1	Foot o	guards are applied to				PACK	1	
NOTE:		Available in 24" sea	vailable in 24" seat height.					

1126 KUDO		COM SE	AT (US)	WOOD SEAT (WS)	OVERA	LL DIMENSIO	ONS
	FRAME FINISH	PRICE \$	YDS	PRICE \$		IN	CM
	Any Standard Powder Coat Finish	\$490	1(2)	\$540	HEIGHT	29	74
	P77 Polished Chrome	\$550	1(2)	\$600	DEPTH	16.5	42
	P60 Satin Chrome	\$560	1(2)	\$610	WIDTH	16.5	42
	P70 Satin Brass	\$610	1(2)	\$660	SEAT	28	74
	P75 Antique Brass	\$680	1(2)	\$730	WEIGHT	28 lbs	
			PACK	1			
	Wood sea						
	Not available in	red.					

1127 MARINE		C	OM	OVERA	OVERALL DIMENSIONS			
	SEAT OPTIONS	PRICE \$	YDS		IN	CM		
1IID	4407.110			HEIGHT	42.5	108		
	1127-US (upholstered seat)	\$450	0.75(2)	DEPTH	20	51		
	(apriolotoroa odat)			WIDTH	17	43		
	4407.140			SEAT-MS	29	74		
	1127-WS (wood seat)	\$540		SEAT-WS	31.5	80		
4	(wood scat)			WEIGHT	18 lbs			
		Note:						
70		Wood: Any standard wood finish. / Metal: Anodized Aluminum. Custom powder coat finishes available; pricing upon request.						
	Available in 24" seat height. Upholstered seat (US) pictured. See #127 for matching chair.							

1130 SENATOR		COM SEAT (US)		WOOD SEAT (WS)	OVERALL DIMENSIONS		
	FRAME FINISH	PRICE \$	YDS	PRICE \$		IN	CM
Ħ					HEIGHT	44	112
	Any Standard Wood Einigh	Standard Wood Finish \$470 0.75(2)			DEPTH	19.5	50
	Any Standard Wood Finish	\$470	0.73(2)	\$540	WIDTH	17	43
					SEAT	29	74
HI		Note:					
1 1 1		Available in 24" seat height. Wood seat (WS) pictured. See #130 and #131 for matching chair.					
	Wood seat (WS)						

1132 BRITAN		COM SE	AT (US)	WOOD SEAT (WS)	OVERA	LL DIMENSIO	ONS
	FRAME FINISH	PRICE \$	YDS	PRICE \$		IN	CM
					HEIGHT	43.5	110
	Any Standard Wood Finish	\$470	0.75(2)	\$540	DEPTH	19.5	50
	Ally Standard Wood Fillish	φ470	0.75(2)	φ540	WIDTH	17	43
					SEAT	29	74
H-N		Note:			WEIGHT	35 lbs	
1111		Available in 24" seat height.					
	Upholstered seat (US) pictured. See #132 and #133 for matching chair.						

1140 INDIGO		CC	OM	COL / COMBO FABRIC		OVERALL DIMENSIONS		
	FRAME FINISH	PRICE \$	YDS	PRICE \$	SF		IN	CM
						HEIGHT	44.5	113
	Any Standard Wood Finish	\$600	1.5	\$670	27	DEPTH	19.5	50
	Any Standard Wood Finish	φ600	1.5	\$670	21	WIDTH	17	43
					ļ	SEAT	29	74
HIM		Note:				WEIGHT	34 lbs	
1 '11		Available in 24" sea				PACK	1	
, I		See #140 for match	ing chair.					

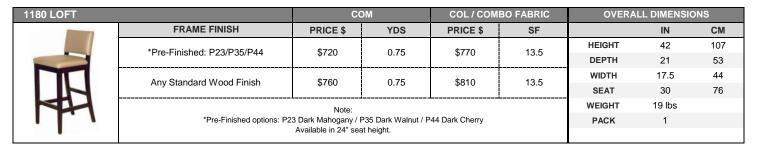
1145 VIENNA		WOOD SEAT (WS)	COM SE	AT (US)	OVERALL DIMENSION		ONS
	FRAME FINISH	PRICE \$	PRICE \$ YDS			IN	CM
	*Pre-Finished: P41	\$450	\$500	0.75(2)	HEIGHT	42	107
	Fie-i illistieu. F41	\$450 	\$450 \$500	0.73(2)	DEPTH	19.5	50
	Any Standard Wood Finish	\$510	\$550	0.75(2)	WIDTH	17.5	44
	Any Standard Wood Finish	\$510	φυσυ	0.75(2)	SEAT	30	
MAN .		Note:					
1.11	*Pr	*Pre-Finished options: P41 Autumn. Available in 24" seat height.				1	
1	Wood seat (V						

1150 AUBURN		COM		COL		OVERALL DIMENSIONS		
	FRAME FINISH	PRICE \$	YDS	PRICE \$	SF		IN	CM
		\$730	0.75(2)	\$760		HEIGHT	31	79
III	Any Standard Wood Finish				13.5(2)	DEPTH	21	53
					WIDTH	WIDTH	17	43
A PA						SEAT	31	79
			-			WEIGHT	18 lbs	
		Note: Available in 24" sea	at height.			PACK	1	

1152 PASSPORT		X OUTSIDE	BACK (XOB)	UPH BACK (UB)		OVERALL DIMENSIONS		
	FRAME FINISH	PRICE \$	YDS	PRICE \$	YDS		IN	CM
						HEIGHT	44	112
	Any Standard Wood Finish	\$530	1.25	\$530	1.25	DEPTH	20	51
	Any Standard Wood Finish	ψυσο	1.25	ψυσο	1.20	WIDTH	17	43
						SEAT	29	74
		Note:				WEIGHT	34 lbs	
	Upholstere	d back (UB) standar Available in 24" sea				PACK	1	
	Upholstered bad	ck (UB) pictured. See		chair.				

1163 COPA		COM		COL / COMBO FABRIC		OVERALL DIMENSIONS		ONS
	FRAME FINISH	PRICE \$	YDS	PRICE \$	SF		IN	CM
						HEIGHT	44	112
	Any Standard Wood Finish	\$540	1.25	\$580	22.5	DEPTH	19.5	50
				\$200	22.5	WIDTH	17	43
						SEAT	29	74
N		Note:				WEIGHT	34 lbs	
11, /		Available in 24" sea				PACK	1	
1		See #163 for match	ing chair.					

1178 NAPLE		COM SE	AT (US)	WOOD SEAT (WS)	OVERALL DIMENSIONS		ONS
	FRAME FINISH	PRICE \$	YDS	PRICE \$		IN	CM
	*Pre-Finished: P23/P35/P44	\$610	0.75(2)	\$660	HEIGHT	41.5	105
	*Pre-Finished: P23/P35/P44 \$610		0.73(2)	\$000	DEPTH	21	53
	Any Standard Wood Finish		0.75(2)	\$710	WIDTH	17.5	44
HKI	Arry Standard Wood Firinsin	\$650	0.73(2)		SEAT	30	76
KV		Note:			WEIGHT	38 lbs	
1 .	*Pre-Finished options: P23 Dark Mahogany / P35 Dark Walnut / P44 Dark Cherry Available in 24" seat height.				PACK	1	
	Upholstered seat (US) pictured. See #178 for matching chair.						



1191 ROMA		COM		COL		OVERA	NS	
	FRAME FINISH	PRICE \$	YDS	PRICE \$	SF		IN	CM
						HEIGHT	30	76
	Any Standard Wood Finish	\$460	0.75(2)	\$480	13.5(2)	DEPTH	17	43
	Any Standard Wood Fillish	φ400 	0.73(2)	ΨΨΟΟ	13.3(2)	WIDTH	17	43
						SEAT	30	76
		Note:			,	WEIGHT	22 lbs	
•	Foot o	guards are applied to				PACK	1	
		Available in 24" sea	at height.					

1192 PICCADILLY		COM		COL		OVERALL DIMENSIONS		
7777	FRAME FINISH	PRICE \$	YDS	PRICE \$ SF			IN	CM
			0.75(2)	\$490	13.5(2)	HEIGHT	43	109
	Any Standard Wood Finish	\$470				DEPTH	19.5	50
						WIDTH	17	43
						SEAT	29	74
		Note:				WEIGHT	34 lbs	
11 11		Available in 24" seat height.			PACK	1		
1. 1.	See	#192 and #193 for n	natching chair.					

1193 PRAIRIE		WOOD SEAT (WS)	COM SE	EAT (US)	OVERA	LL DIMENSIC	ONS
	FRAME FINISH	PRICE \$	PRICE \$	YDS		IN	CM
					HEIGHT	30	76
THA!	Any Standard Wood Finish	\$380	\$400	0.75(2)	HEIGHT DEPTH WIDTH SEAT WEIGHT	16	41
UU	Ally Standard Wood Fillish	ψ300	Ψ400	0.73(2)	WIDTH	16	41
HH					SEAT	30	76
11		Note:			WEIGHT	26 lbs	
		guards are applied to each foot rest. Not available in 24" seat height.			PACK 1		
		Wood seat (WS) pictured.					

1195 UTOPIA		СО	M	COL / COI	MBO FABRIC	OVERA	LL DIMENS	IONS
	BASE OPTIONS	PRICE \$	YDS	PRICE \$	SF		IN	CM
	1195-SMLG (straight metal legs)	\$790	2	\$890	36	HEIGHT	42.5	108
	1195-TMLG (tapered metal legs)	\$850	2	\$950	36	DEPTH	22	56
	1195-TWLG (tapered wood legs)	\$1,010	2	\$1,110	36	WIDTH	24	61
	1195-CNB (cone base)	\$900	2	\$1,000	36	SEAT	30	76
	1195-SB (sled base)	\$830	2	\$930	36	ARM	35.5	90
HH	1195-DB (disc swivel base)	\$1,350	2	\$1,450	36	WEIGHT	27 lbs	
/ / / /	1195-WSB (wood swivel base)	\$1,250	2	\$1,350	36	PACK	1	
	Note:			Ado	litional bases/metal	finish options:		
	Wood: Any standard wood finish. / Metal: Any sta- finish. Wood swivel base (WSB) footrest: P38 Black.	Add \$20 for P77			P77 Polished Chrome	P60 Satin Chrome	P70 Satin Brass	P75 Antique Brass
	Polished Chrome or add \$40 P60 Satin Standard with double stitching upholstery. Zig za		SMLG (strai	ght metal legs)	\$840	\$850	\$890	\$940
	order. Available in 24" seat height, except con	ne base (CNB).	TMLG (tape	red metal legs)	\$900	\$910	\$950	\$1,000
	Add \$210 for ferrules, eligible strictly on tapered v available in P70 satin brass only		CNB (c	one base)	\$950	\$960	\$1,000	\$1,050
	Disc swivel base (DB) has return swivels as	s a standard.	SB (sl	ed base)	\$880	\$890	\$930	\$980
	Cone base (CNB) comes standard with swivel; Memo sample required for approval prior to		DB (disc s	swivel base)		\$1,500	\$1,550	\$1,600
	Wood Swivel Base (WSB) pictured. See #195 for							

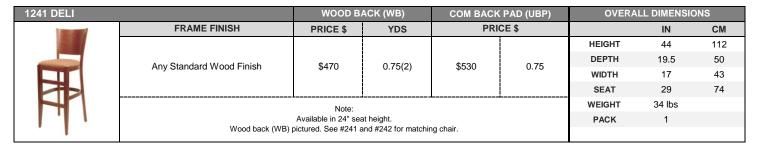


1201 TAVERN BAR		WOOD SEAT (WS)	COM SEAT	PAD (USP)	OVERALL DIMENSIONS		
	FRAME FINISH	PRICE \$	PRICE \$	YDS		IN	CM
	*Pre-Finished: P41	\$730	\$780	0.75(2)	HEIGHT	45	114
	Fre-Fillistied. F41	\$730	\$700	0.75(2)	DEPTH	19	48
mm	Any Standard Wood Finish	\$700	\$840 0.75(2)	WIDTH	21.5	54	
	Any Standard Wood Finish	\$790 \$840 0.7	0.75(2)	SEAT	32	81	
		Note:			ARM	43	109
, W,	*Pı	re-Finished options: P41 Autumn Wood seat (WS) pictured.			WEIGHT	13 lbs	
		See #201 for matching chair.			PACK	1	

1210 WASABI		CC	M	COL / COMBO FABRIC		OVERALL DIMENSIONS		
	FRAME FINISH	PRICE \$	YDS	PRICE \$	SF		IN	CM
	Any Standard Powder Coat Finish	\$790	1.75	\$840	31.5	HEIGHT	45	114
	P77 Polished Chrome	\$800	1.75	\$850	31.5	DEPTH	24	61
	P60 Satin Chrome	\$810	1.75	\$860	31.5	WIDTH	18.5	47
		*				SEAT	30	76
		Note:					40 lbs	
		Available in 24" sea See #210 for match				PACK	1	

1226 CHARLESTON	N	CC	OM	C	DL	OVERA	LL DIMENSIC	DNS
	SEAT OPTIONS	PRICE \$	YDS	PRICE \$	SF		IN	CM
	1226-UPOS (uph pullover seat)	\$710	0.75(2)	\$730	13.5(2)	HEIGHT	43	51
	1226-USP (uph seat pad)	\$830	0.75(2)	\$850	13.5(2)	DEPTH	20	51
	1226-WS (wood seat)	\$790				WIDTH	22.5	57
		Note:				SEAT	30	76
H-1	V	lood: Any standard v Available in 24" sea				WEIGHT	40 lbs	
,	Uphols	stered pullover seat (PACK	1	
•		See #226 for match	ing chair.					

1238 PUMA			FRAME FINISH		COM	OVERA	LL DIMENSIO	ONS
	SHELL OPTIONS	POWDER	P77	P60	YDS		IN	CM
	1238-VMP (maple)	\$670	\$720	\$730		HEIGHT	43.5	110
	1238-VSF (safari)	\$700	\$750	\$760		DEPTH	21	53
	1238-VJV (java)	\$700	\$750	\$760		WIDTH	16	41
	1238-USP (upholstered seat pad)	Add \$50 to	applicable vene	er shell above/	0.75(2) yds	SEAT	29.5	75
1 1/	*1238-ISHPR (inside shell pad w/rib)	Add \$150 to applicable veneer shell above/ 0.75 yds				WEIGHT	25 lbs	
MA	*1238-UPHR (fully uph w/rib)	\$820	\$870	\$880	1.5	PACK	1	
17'1	1238-UPH (fully upholstered)	\$800	\$850	\$860	1			
. .	Additional frame finish options: A Custom laminate *View ribbed detail	Note: /ood: Any standard v.dd \$100 for P70 Sat & veneer shells avaii images on product p. Available in 24" seall (VSF) pictured. Se	in Brass and \$150 a lable; pricing upon r page at www.havas at height.	equest. eat.com.	ss.	DEPTH 21 WIDTH 16 SEAT 29.5 WEIGHT 25 lbs		



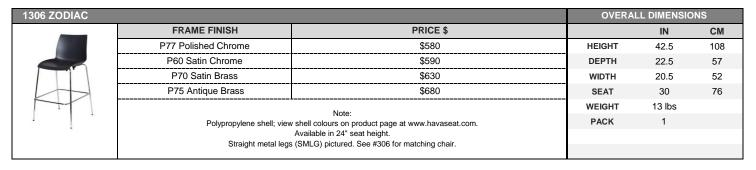
1251 CENTER		VENEER SEAT (VS)	COM SEAT	PAD (USP)	OVERA	LL DIMENSIO	ONS
	FRAME FINISH	PRICE \$	PRICE \$	300 0.75(2) HEIGHT 41 350 0.75(2) DEPTH 19 360 0.75(2) WIDTH 15 300 0.75(2) SEAT 30	CM		
	Any Standard Powder Coat Finish	\$760	\$800	0.75(2)	HEIGHT	41	104
	P77 Polished Chrome	\$810	\$850	0.75(2)	DEPTH	19	48
	P60 Satin Chrome	\$820	\$860	0.75(2)	WIDTH	15	38
	P70 Satin Brass	\$860	\$900	0.75(2)	SEAT	30	76
	P75 Antique Brass	\$910	\$950	0.75(2)	WEIGHT	17 lbs	
171	Custom laminate	Note: food: Any standard wood finish. & veneer shells available; pricing upon Available in 24" seat height. ad (USP) pictured. See #251 for match	•		PACK	1	

1260 VIPER		CC	DM	COL / COM	BO FABRIC	OVERALL DIMENSIONS		
	FRAME FINISH	PRICE \$	YDS	PRICE \$	SF		IN	CM
	Any Standard Powder Coat Finish	\$760	1	\$810	18	HEIGHT	40	102
	P77 Polished Chrome	\$810	1	\$860	18	DEPTH	18	46
	P60 Satin Chrome	\$820	1	\$870	18	WIDTH	16	41
	P70 Satin Brass	\$860	1	\$910	18	SEAT	30	76
	P75 Antique Brass	\$910	1	\$960	18	WEIGHT	32 lbs	
						PACK	1	
1 1 .		Note: Available in 24" sea	at height					
		,a						

1283 TROY		CC	OM	COL / COMBO FABRIC		OVERALL DIMENSIONS		
	FRAME FINISH	PRICE \$	YDS	PRICE \$	SF		IN	CM
						HEIGHT	41	104
	Any Standard Wood Finish	\$840	1.75	\$920	31.5	DEPTH	21	53
	Any Standard Wood Finish	ΨΟΨΟ	1.75	ψ920	31.5	WIDTH	18	46
						SEAT	29	74
NA		Note:				WEIGHT	38 lbs	
1 1		Available in 24" sea		PACK 1				
•		See #283 for match	ing chair.					

1284 LASLO		CC	M	COL / COM	BO FABRIC	OVERALL DIMENSIONS		
	FRAME FINISH	PRICE \$	YDS	PRICE \$	SF		IN	CM
						HEIGHT	EIGHT 44 EPTH 21 IDTH 18 EAT 29	112
	Any Standard Wood Finish	\$740	1.5	\$820	27	DEPTH	21	53
	Any Standard Wood Finish	Φ740	1.5	φο20	21	WIDTH	18	46
			! ! !			SEAT	29	74
		Note:		WEIGHT 32				
1 1. /		Available in 24" sea				PACK 1		
		See #284 for match	ing chair.					

1293 AVALON		CC	DΜ	COL		OVERALL DIMENSIONS		
1	FRAME FINISH	PRICE \$	YDS	PRICE \$	SF		IN	CM
						HEIGHT	30 18 18	76
	P60 Satin Chrome	throme \$1,290 0.75 \$1,330	13.5	DEPTH	18	46		
						WIDTH	18	46
		Note:				SEAT	30	76
			ases seat height by	1").		WEIGHT 60 lbs		
	1	lot available in 24" s	eat height.			PACK	1	



1309 CHARLIE		CC	COM COL / COMBO FAE		BO FABRIC	OVERA	LL DIMENSION	ONS
	FRAME FINISH	PRICE \$	YDS	PRICE \$	SF		IN	CM
12 - 12 pl 1						HEIGHT	44.5	113
	Any Standard Wood Finish	\$610	1.5	\$670	27	DEPTH	19.5	50
	Ally Standard Wood Fillish	φοιο	1.5	φονο	21	WIDTH	17	43
				SEAT	29	74		
		Note:		WEIGHT	34 lbs			
171		Available in 24" sea				PACK	1	
. 1		See #309 for match	ing chair.					

1310 JERSEY		COM		COL / COMBO FABRIC		OVERALL DIMENSIONS		ONS
	FRAME FINISH	PRICE \$	YDS	PRICE \$	SF		IN	CM
		Ī		\$650	22.5	HEIGHT	44.5	113
	Any Standard Wood Finish	\$600	1.25			DEPTH	19.5	50
		\$600	1.25			WIDTH	17	43
						SEAT	29	74
		Note:				WEIGHT	34 lbs	
1 '1 '		Available in 24" sea				PACK	1	
.		See #310 for matching chair.						

1328 TONIC		СОМ		COL / COMBO FABRIC		OVERALL DIMENSIONS		
	FRAME FINISH	PRICE \$	YDS	PRICE \$	SF		IN	CM
						HEIGHT	37.5	95
	Any Standard Wood Finish	\$780	1.5	\$830	27	DEPTH	21.5	55
1 1/1 /		\$700	1.0	φοσο	21	WIDTH	18	46
						SEAT	31.5	80
וירו						WEIGHT	40 lbs	
		Note: Available in 24" sea	at height.			PACK	1	
	Available III 24 Seat lieight.							

1332 SPARTAN		WOOD SEAT (WS)	COM SEAT	PAD (USP)	OVERA	LL DIMENSIC	ONS
	FRAME FINISH	PRICE \$	PRICE \$	RICE \$ YDS		IN	CM
					HEIGHT	31.5	80
	Any Standard Wood Finish	\$540	\$590	0.75(2)	DEPTH	18.5	47
LIVIN	Any Standard Wood Fillian	ψ540	ψοσο	0.73(2)	WIDTH	18	46
					SEAT	18	46
		Note:			WEIGHT	81 lbs	
1 1 1/1	Upholstered seat pad (USP) pictured.				PACK	1	
1		See #332 for matching chair.					

1333 LULA		WOOD SEAT (WS)	COM SEAT	PAD (USP)	OVERA	LL DIMENSIO	ONS
	FRAME FINISH	PRICE \$	PRICE \$	YDS		IN	CM
X					HEIGHT	43	109
	Any Standard Wood Finish	\$510	\$560	0.75 (2)	DEPTH	17	43
	Any Standard Wood Finish	ψ310	ψ500	0.73 (2)	WIDTH	17	43
					SEAT	33	84
		Note:				12 lbs	
1 1	Uph	PACK	1				
	See #333 for matching chair.						

1334 ALTO		WOOD SEAT (WS)	COM SEAT	PAD (USP)	OVERALL DIMENSIONS		
	FRAME FINISH	PRICE \$	PRICE \$	YDS		IN	CM
					HEIGHT	31.5	80
	Any Standard Wood Finish	\$510	\$560	0.75(2)	DEPTH	18	46
I W I	Any Standard Wood Finish	\$510	\$300	0.73(2)	WIDTH	18	46
/ // //					SEAT	19	48
		Note:			WEIGHT	61 lbs	
/ T// \		Upholstered seat pad (USP) pictured.				1	
, ,	See #334 for matching chair.						

1338 HERMOSA		WOOD SEAT (WS)	COM SEAT PAD (USP)		OVERA	ONS	
	FRAME FINISH	PRICE \$	PRICE \$	YDS		IN	CM
			\$580		HEIGHT	42	107
	Any Standard Wood Finish	\$530		0.75 (2)	DEPTH	18	46
	Any Standard Wood Finish	φ550			WIDTH	17	43
					SEAT	31.5	80
MA		Note:		,	WEIGHT	21lbs	
I V	Wood seat (WS) pictured. See #338 for matching chair.				PACK	1	
1							

1339 GODIVA BAR		COM		COL / COMBO FABRIC		OVERALL DIMENSIONS		
	FRAME FINISH	PRICE \$	YDS	PRICE \$	SF		IN	CM
A	Any Standard Wood Finish			\$1,010		HEIGHT	44	112
		\$910	2.25		40.5	DEPTH	22	56
					40.5	WIDTH	20.5	52
						SEAT	30.5	77
T 1		Note:	4 h aish4			WEIGHT	26 lbs	
• 1		Available in 24" seat height. See #339 for matching chair.				PACK	1	

1342 NICO ARM		WOOD SEAT (WS)	COM SEAT	PAD (USP)	OVERALL DIMENSIONS		ONS
	FRAME FINISH	PRICE \$	PRICE \$	YDS		IN	CM
			\$640		HEIGHT	30.5	77
	Any Standard Wood Finish	\$590		0.75(0)	DEPTH	18	46
<i>F</i> W 1	Any Standard Wood Finish	ψ590		0.75(2)	WIDTH	21	53
					SEAT	18	46
		Note:			ARM	28.5	72
/ 1/4 /	Upholstered seat pad (USP) pictured. See #342 for matching chair.				WEIGHT	10 lbs	
					PACK	1	

1344 AKIKO		СОМ		COL / COMBO FABRIC		OVERALL DIMENSIONS		
	FRAME FINISH	PRICE \$	YDS	PRICE \$	SF		IN	CM
						HEIGHT	42	107
	Any Standard Wood Finish	\$770	1.25	\$820	22.5	DEPTH	20	51
	Any Standard Wood Finish	ΨΠΟ				WIDTH	17	43
						SEAT	30	76
MA		Note:				WEIGHT	30 lbs	
1 1 .	_	Available in 24" seat height.				PACK	1	
•	See	#344 and #345 for n	natching chair.					

1353 SALVADOR		СОМ		COL / COMBO FABRIC		OVERALL DIMENSIONS		
	FRAME FINISH	PRICE \$	YDS	PRICE \$	SF		IN	CM
						HEIGHT	42.5	108
	Any Standard Wood Finish	\$980	2	\$1,060	36	DEPTH	21	53
	Any Standard Wood Finish	ψ900	2	Ψ1,000	30	WIDTH	21.5	55
						ARM	36.5	93
						SEAT	30.5	77
, ,		Note: Available in 24" sea	at height.			WEIGHT	40 lbs	
						PACK	1	

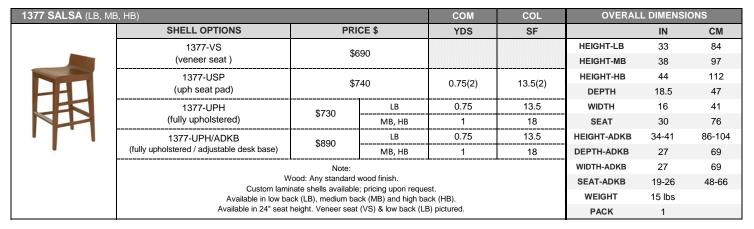
1358 LEXINGTON		СОМ		COL		OVERALL DIMENSIONS		
	FRAME FINISH	PRICE \$	YDS	PRICE \$	SF		IN	CM
						HEIGHT	41	104
	Any Standard Wood Finish	\$770	1	\$810	18	DEPTH	20	51
	Any Standard Wood Finish	\$770	'	φοιυ	10	WIDTH	17	43
						SEAT	30	76
		Note:				WEIGHT	34 lbs	
וו ון		Available in 24" sea				PACK	1	
1 1		See #358 for match	ing chair.					

	СОМ		COL / COMBO FABRIC		OVERALL DIMENSIONS		
BASE OPTIONS	PRICE \$	YDS	PRICE \$	SF		IN	CM
1361-WLG	\$1.270 2.25	¢1 270	¢1 270	40.5	HEIGHT	42	107
(wood legs)	\$1,270	2.23	φ1,370	Ψ1,070 +0.0	DEPTH	21	53
1361-WSB	\$1.770	2.25	¢1 970	40.5	WIDTH	24	61
(wood swivel base)	Ψ1,770	2.20	ψ1,070	40.5	SEAT	30	76
	Note:		•		WEIGHT	40 lbs	
					PACK	1	
	Wood legs (WLG) footrest: P77 Polished Chrome. Wood swivel base (WSB) footrest: P38 Black, Add \$20 for P77 Polished Chrome or add \$40 P60 Satin Chrome						
Available in 24" seat height.							
Wood Swivel Base (WSB) pictured. See #361 and #362 for matching chair.							
	1361-WLG (wood legs) 1361-WSB (wood swivel base) Wood legs Wood swivel base (WSB) footrest: P38 E	1361-WLG	BASE OPTIONS	State	BASE OPTIONS	BASE OPTIONS	BASE OPTIONS

1368 CORDOBA		COM		COL		OVERALL DIMENSIONS		
	FRAME FINISH	PRICE \$	YDS	PRICE \$	SF		IN	CM
	Any Standard Powder Coat Finish	\$750	0.75	\$780	13.5	HEIGHT	40	102
						DEPTH	19	48
						WIDTH	18	46
						SEAT	30	76
		WEIGHT	32 lbs					
1 1	Note: Min order 25 for satin brass (add \$150)					PACK	1	
ı								

1370 RITZ		COM		COL		OVERALL DIMENSIONS		
	FRAME FINISH	PRICE \$	YDS	PRICE \$	SF		IN	CM
	Any Standard Wood Finish	\$830	1(2)	\$860		HEIGHT	40	102
					18(2)	DEPTH	19	48
						WIDTH	18	46
						SEAT	30	76
	Note:						32 lbs	
ין ין		Available in 24" sea				PACK	1	
' '	See	See #370 and #371 for matching chair.						

1375 MARQUIS		COM		COL		OVERALL DIMENSIONS		
	FRAME FINISH	PRICE \$	YDS	PRICE \$	SF		IN	CM
	Any Standard Wood Finish	\$830	1(2)			HEIGHT	40	102
				\$860	18(2)	DEPTH	19	48
						WIDTH	18	46
						SEAT	30	76
	Note: Available in 24" seat height.						32 lbs	
1 1 '							1	
	See	See #375 and #376 for matching chair.						

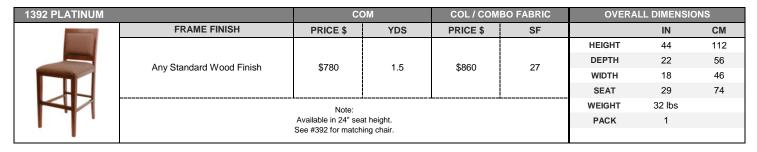


1378 HUDSON		COM		COL / COMBO FABRIC		OVERALL DIMENSIONS		
	FRAME FINISH	PRICE \$	YDS	PRICE \$	SF		IN	CM
	Any Standard Wood Finish	\$830	1	\$880		HEIGHT	40	102
					18 DEPTH	DEPTH	19	48
					10	WIDTH	18	46
						SEAT	30	76
		WEIGHT	32 lbs					
1111	_	Available in 24" sea				PACK	1	
' 1	See	#378 and #379 for n	natching chair.					

1381 DOMINO	OVERALL DIMENSIONS				
	FRAME FINISH	PRICE \$		IN	CM
	Aluminum Powder	\$660	HEIGHT	46.5	118
	Aldillidill Fowder	\$000 	DEPTH	20.5	52
	P77 Polished Chrome	\$760	WIDTH	19	48
	177 Folished Officiale	Ψ700	SEAT	28	71
	Note:	WEIGHT	24 lbs		
	Polypropylene shell; view polypropylene shell colours Available in P60 Satin Chrome;	PACK	1		
	Suitable for outdo				
, 1	Available in 24" seat height. See #381 a	and #382 for matching chair.			

1386 LINDEN		COM		COL / COMBO FABRIC		OVERALL DIMENSIONS		
	FRAME FINISH	PRICE \$	YDS	PRICE \$	SF		IN	CM
	Any Standard Wood Finish	\$750	1.75	\$800		HEIGHT	41	104
					31.5	DEPTH	19.5	50
					31.5	WIDTH	18	46
						SEAT	30	76
	Note:						19 lbs	
	Available in 24" seat height. See #386 for matching chair.						1	

1388 CLIFTON		COM		COL / COMBO FABRIC		OVERALL DIMENSIONS		
	FRAME FINISH	PRICE \$	YDS	PRICE \$	SF		IN	CM
	*Pre-Finished: P23/P35/P44	\$560	1	\$610	18	HEIGHT	42	107
					10	DEPTH	20.5	52
	Any Standard Wood Finish	\$600	1	\$640	18	WIDTH	17.5	44
						SEAT	29	74
		WEIGHT	32 lbs					
*Pre-Finished options: P23 Dark Mahogany / P35 Dark Walnut / P44 Dark Cherry						PACK	1	
	Available in 24	Available in 24" seat height. See #388G for matching chair.						

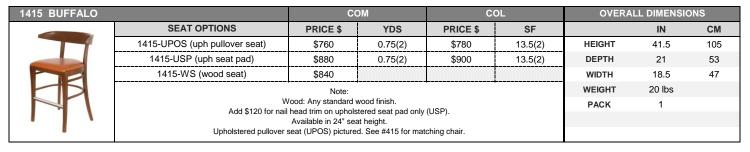


1394 MAESTRO		CC	OM	COL/COM	BO FABRIC	OVERAI	LL DIMENSIO	ONS	
	BASE OPTIONS	PRICE \$	YDS	PRICE \$	SF		IN	CM	
	1394-TMLG	\$870	1.5	\$970	27	HEIGHT	39.5	100	
	(tapered metal legs)	ΨΟΙΟ	1.5	ψ910	21	DEPTH	21.5	55	
7777	1394-STLG	\$870	1.5	\$970	27	WIDTH	21.5	55	
/ / \ \	(slim tapered metal legs)	ΨΟ/Ο	1.5	ψ910	21	SEAT (H)	29.5	75	
MA	1394-TWLG	\$960	1.5	\$1,060	27	WEIGHT	23 lbs		
	(tapered wood legs)	Ψ300	1.5	Ψ1,000	21	PACK	39.5 21.5 21.5 29.5 23 lbs 1 roptions: TMLG (tapers STLG(slim tape \$9 \$9 \$9		
1	1394-DB (disc swivel base)	\$1,290	1.5	\$1,390	27				
	1394-WSB (wood swivel base)	\$1,140	1.5	\$1,240	27				
	Note:		•		Additional bases/metal finish options:				
	Wood: Any standard wood finish. / Metal: A Wood swivel base (WSB) foorest: P38 Black. Ad					DB	TMLG (tapere	d metal legs)	
	\$40 P60 Satin Ch	hrome.				(disc swivel base)	STLG(slim tape	red metal legs)	
	Disc swivel base (DB) has return Add \$210 for ferrules, eligible strictly on tapered w			P77 Polish	ed Chrome		\$9	20	
	brass only.			P60 Satir	n Chrome	\$1,440	\$9	30	
	Memo sample required for appro Available in 24" seat height. See #394G			P70 Sat	in Brass	\$1,490	\$9	70	
	Tapered wood legs (TW			P75 Antio	que Brass	\$1,540	\$1,0)20	

1398 MAESTRO TR	END ARM	CC	OM	СОМВО	FABRIC	OVERALL DIME		ONS
	FRAME FINISH	PRICE \$	YDS	PRICE \$	SF		IN	CM
						HEIGHT	44	112
	Any Standard Wood Finish	\$1,030	2	\$1,090	36	DEPTH	23.5	60
	Any Standard Wood Finish	ψ1,030	2	ψ1,090	30	WIDTH	24.5	62
						SEAT	T 44 H 23.5 H 24.5 30 H 36 T 28 lbs	76
		Note:				ARM H	36	91
'		Available in 24" sea			WEIGHT	28 lbs		
		See #398 for match	ing chair.			PACK	1	

1400 LONSDALE	1400 LONSDALE		COM COL/COME		BO FABRIC	OVERA	LL DIMENSIC	DNS
	FRAME FINISH	PRICE \$	YDS	PRICE \$	SF		IN	CM
						HEIGHT	44	112
	Any Standard Wood Finish	\$800	2	\$890	36	DEPTH	21	53
	Any Standard Wood Finish	φουυ	2	\$090	30	WIDTH	18	46
		SEAT	29	74				
MA		Note:				WEIGHT	32 lbs	
1 1 '		Available in 24" sea				PACK 1		
		See #400 for match	ing chair.					

1413 BRONX	1413 BRONX		M	COL		OVERALL DIMENSIONS		
	SEAT OPTIONS	PRICE \$	YDS	PRICE \$	SF		IN	CM
	1413-UPOS (uph pullover seat)	\$780	0.75(2)	\$800	13.5(2)	HEIGHT	40	102
	1413-USP (uph seat pad)	\$900	0.75(2)	\$920	13.5(2)	DEPTH	21	53
	1413-WS (wood seat)	\$860				WIDTH	18.5	47
		Note:				WEIGHT	17 lbs	
		lood: Any standard v		(UCD)		PACK	1	
' \	Add \$120 for half	Available in 24" sea	, ,	(05P).				
	Upholstered pullover	seat (UPOS) pictured	d. See #413 for ma	tching chair.				



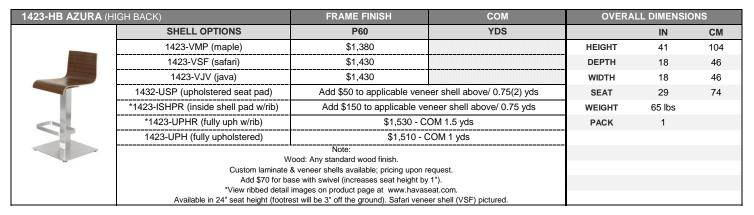
1416 FRESNO		WOOD BA	ACK (WB)	COM BACK PAD (UBP)		OVERALL DIMENSIONS			
	SEAT OPTIONS	PRICE \$	YDS	PRICE \$	YDS		IN	CM	
	1416-UPOS (uph pullover seat)	\$660	0.75(2)	\$730	0.75	HEIGHT	44	112	
	1416-UWRS (uph wrapped seat)	\$690	2(2)	\$760	2.75(2)	DEPTH	21.5	55	
	1416-USP (uph seat pad)	\$780	0.75(2)	\$850	0.75	WIDTH	15.5	39	
	1416-WS (wood seat)	\$740				SEAT	30.5	77.47	
		Note:			,	WEIGHT	20 lbs		
	Add \$420 for no.	Any standard woo I head trim on uphols		· (LICD)		PACK	1		
' \	Add \$120 for hall	Available in 24" sea	, ,	(USP).					
•	Upholstered pullover seat (UPC	OS) & wood back (W	B) pictured. See #4	16 for matching chai	r.				

1417 RAMA		CC	COM COL / COMBO FABRIC		BO FABRIC	OVERALL DIMENSIONS		
	FRAME FINISH	PRICE \$	YDS	PRICE \$	SF		IN	CM
						HEIGHT	40	102
	Any Standard Powder Coat Finish	\$1,030	1.5	\$1,080	27	DEPTH	21.5	55
	Any Standard Fowder Coat Finish	\$1,030	1.5	\$1,000	21	WIDTH	18	46
						SEAT	30	76
\square		Note:				WEIGHT	40 lbs	
		Available in 24" sea		PACK 1				
		See #417 for match	ing chair.					

1420 RANCHO		СО	COM COL		DL	OVERALL DIMENSIONS		
	SEAT OPTIONS	PRICE \$	YDS	PRICE \$	SF		IN	CM
	1420-MS	\$400				HEIGHT	46	117
/ 1/	(metal seat)	\$400			DEPTH	18.5	47	
FIR	1420-USP	\$440	0.5(2)	\$460	9(2)	WIDTH	18.5	47
	(upholstered seat pad)	\$440 0.5(2)	0.5(2)	Ψ+00	9(2)	SEAT	30	76
		Note:				WEIGHT	13 lbs	
	Metal: Galvanized or Gunmo Custom powder	etal; view finishes on r coat finishes availab		PACK	1			
. 4	Not available in 24" seat height. Metal				ng chair.	HEIGHT 46 DEPTH 18.5 WIDTH 18.5 SEAT 30 WEIGHT 13 lbs		

1421 CRYSTAL			COM COL/O		BO FABRIC	OVERALL DIMENS		ONS
	FRAME FINISH	PRICE \$	YDS	PRICE \$	SF		IN	CM
						HEIGHT	39	99
	P60 Satin Chrome	\$1,990	2.5	\$2,090 45 DE	DEPTH	22	56	
						WIDTH	24	61
						SEAT	30	76
	Custom f	Note: inishes available; pri	cina upon request.			WEIGHT	35 lbs	
		, p	9			PACK	1	

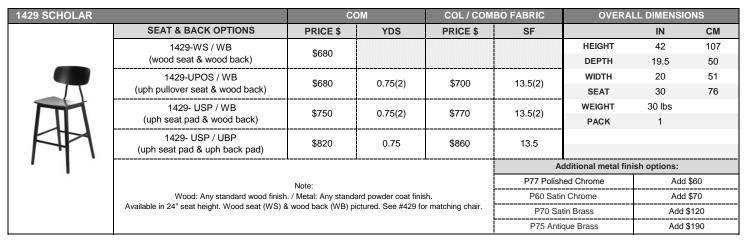
1422 SANTIAGO		CC	OM	COL / COMBO FABRIC		OVERALL DIMENSIONS		
	FRAME FINISH	PRICE \$	YDS	PRICE \$	SF		IN	CM
ACCOUNT OF THE PARTY OF						HEIGHT	43.5	110
	Any Standard Wood Finish	\$950	2	\$1,050	36	DEPTH	21.5	55
	Any Standard Wood Finish	φ950	2	\$1,030	30	WIDTH	19.5	50
						SEAT	31	79
						WEIGHT	38 lbs	
1 7		Note: Available in 24" sea	at height.			PACK	1	



1424-LB AZURA (L	LOW BACK)	FRAME FINISH	СОМ	OVERA	LL DIMENSIO	ONS
	SHELL OPTIONS	P60	YDS		IN	CM
	1424-VMP (maple)	\$1,380		HEIGHT	34.5	88
	1424-VSF (safari)	\$1,430		DEPTH	18	46
	1424-VJV (java)	\$1,430		WIDTH	18	46
	1424-USP (upholstered seat pad)	Add \$50 to applicable ve	SEAT	29	74	
	*1424-ISHPR (inside shell pad w/rib)	Add \$150 to applicable v	WEIGHT	65 lbs		
	*1424-UPHR (fully uph w/rib)	\$1,530 -	COM 0.75 yds	PACK	=-	
	1424-UPH (fully upholstered)	\$1,510 -	COM 0.75 yds			
	Custom laminate & Add \$70 for bas	Note: od: Any standard wood finish. veneer shells available; pricing upc e with swivel (increases seat height nages on product page at www.hav t will be 3" off the ground). Safari vi	by 1"). vaseat.com.			

1425 BERGSON		CC	COM COL / COMBO FAB		BO FABRIC	OVERALL DIMENSIONS		
Single State of th	SEAT OPTIONS	PRICE \$	YDS	PRICE \$	SF		IN	CM
	1425-UPOS	\$820	1.5	\$860	27	HEIGHT	44	112
	(upholstered pullover seat)	ψοΣο	1.5	φουυ 21 	DEPTH	21.5	55	
	1425-UWRS	\$870	2	\$890	36	WIDTH	15.5	39
HD	(upholstered wrapped seat)	ΨΟΙΟ	2	ΨΟΘΟ	30	SEAT	30.5	77
		Note:				WEIGHT	20 lbs	
1 \	W	Wood: Any standard wood finish. Available in 24" seat height.				PACK	1	
•	Upholstered wrapped			tching chair.				

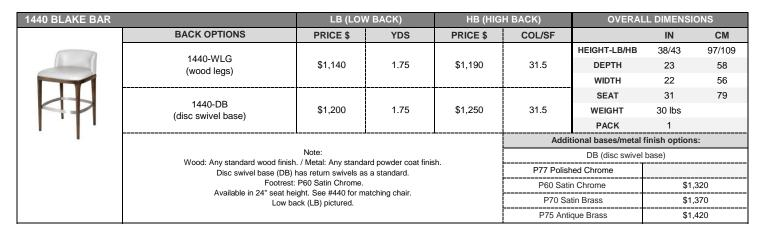
1426 TUSCANY		C	MC	COL / COM	BO FABRIC	OVERA	LL DIMENSION	DNS
	SEAT & BACK OPTIONS	PRICE \$	YDS	PRICE \$	SF		IN	CM
	1426-US / UB (uph seat & uph back)	\$690	1	\$750	18	HEIGHT DEPTH	43 21.5	109 55
	1426-US / WB (uph seat & wood back)	\$760	0.75(2)	\$840	13.5(2)	WIDTH SEAT	19 30	48 76
	1426-WSM / WBM (maple wood seat & maple wood back)	\$820				WEIGHT PACK	40 lbs 1	
	1426-WSW / WBW (walnut wood seat & walnut wood back)	\$920						
					Ac	dditional metal fin	ish options:	
		Note:			P77 Polish	ed Chrome	Add	\$60
	Wood: Any standard wood finish. For live edge seat & back, \$			sh.	P60 Satir	Chrome	Add	\$70
	Available in 24" seat height. Wood seat (WS) &			or matching chair.	P70 Sat	in Brass	Add	\$120
					P75 Antio	que Brass	Add \$190	



1432 CHILI		СО	М	CC	L	OVER	ALL DIMENSIC	DNS
	SEAT OPTIONS	PRICE \$	YDS	PRICE \$	SF		IN	CM
	1432-MS	\$350			SF HEIGHT DEPTH WIDTH SEAT WEIGHT PACK	30	76	
	(metal seat)	ψοσο		<u> </u>		DEPTH	IN	46
	1432-WS	\$430				WIDTH	1N 30 18 18 30 13.5 lbs	46
	(wood seat)	Ψ430		<u> </u>		SEAT WEIGHT	30	76
KINS	1432-USP	\$370	0.5(2)	\$380	9(2)	WEIGHT	13.5 lbs	
	(upholstered seat pad)	ΨΟΙΟ	0.5(2)	Ψοσο	5(2)	PACK	30 18 18 30 13.5 lbs	
	·	Note: Wood: Any standard w Imetal; view finishes on der coat finishes availab Not available in 24" se Galvanized finish picture	product page at wole; pricing upon re eat height.	quest.				

1433 LIMA		СО	М	COL		OVERALL DIMENSIONS		
	SEAT OPTIONS	PRICE \$	YDS	PRICE \$	YDS		IN	CM
	1433-MS	\$410				HEIGHT	36.5	93
	(metal seat)	φ410				DEPTH	18	46
	1433-USP	\$450	0.5(2)	\$430	9(2)	WIDTH	17.5	44
/ W W N	(upholstered seat pad)	Ψ-30	0.5(2)	Ψ-30	3(2)	SEAT	29.5	75
		Note:				WEIGHT	12.5 lbs	
1	Metal: Galvanized or Gun Custom power		product page at wo ble, pricing upon re			PACK	1	
. 4	Not available in 24" se							

1438 SPRINT		cc	M	COL/COM	BO FABRIC	OVERA	LL DIMENSIO	ONS	
	SEAT & BACK OPTIONS	PRICE \$	YDS	PRICE \$	SF		IN	CM	
	1438-WS / WB	\$680				HEIGHT	41.5	105	
	(wood seat & wood back)					DEPTH	19	48	
	1438-UPOS / WB	\$680	0.75(2)	\$700	13.5(2)	WIDTH	IN 41.5 19 17.5 30 30 lbs 1	44	
	(uph pullover seat & wood back)	Ψοσο	0.73(2)	Ψίου	10.5(2)	SEAT		76	
1111	1438-USP / WB	\$750	0.75(2)	\$770	13.5(2)	WEIGHT	IN 41.5 19 17.5 30 30 lbs 1 finish options: Add Add Add 3		
	(uph seat pad & wood back)	Ψ/30	0.73(2)	ΨΠΟ	13.3(2)	PACK	1		
	1438-USP / UBP (uph seat pad & uph back pad)	\$820	1	\$860	18				
					A	dditional metal fin	ish options:		
		Note:			P77 Polish	ed Chrome	tional metal finish options: Chrome Add \$60		
	Wood: Any standard wood finish Available in 24" seat height. Wo				P60 Satir	P60 Satin Chrome			
		for matching chair.	2 2don (11 D) ploture		P70 Sa	tin Brass	Add	\$120	
					P75 Antio	que Brass	Add	\$190	



1441 BLAKE ARM	BAR	CC	OM	COL / COME	BO FABRIC	OVER <i>A</i>	ALL DIMENSIO	ONS
	BASE OPTIONS	PRICE \$	YDS	PRICE \$	SF		IN	CM
	4444 1911 0					HEIGHT	43	109
6	1441-WLG (wood legs)	\$1,240	2.5	\$1,290	45	DEPTH	IN 43 23 22 31 31 lbs 1 sl finish options el base) \$1,4 \$1,6	58
	(<u> </u>		WIDTH	22	56
	4444 DD					SEAT	43 23 22 31 31 lbs 1 al finish options (el base)	79
	1441-DB (disc swivel base)	\$1,300	2.5	\$1,350	45	WEIGHT	31 lbs	
KI D	(4.65 5.11 5.65)		i !	<u> </u>		PACK	1	
1 ' 1 '					Addit	ional bases/meta	43 23 22 31 31 lbs 1 al finish options el base) \$1,4	:
		Note:				DB (disc swive		
	Wood: Any standard wood fin	ish. / Metal: Any standa B) has return swivels as		ish.	P77 Polish	ed Chrome		
	`	st: P60 Satin Chrome.	s a statiuaru.	<u></u>	P60 Satir	Chrome	22 31 31 lbs 1 tal finish options: ivel base) \$1,42 \$1,47	20
	Available in 24" seat	height. See #441 for m	atching chair.		P70 Sat	in Brass	\$1,4	70
					P75 Antio	que Brass	\$1,5	520

1443 OSLO		WOOD BA	ACK (WB)	UPH BACK PAD (UBP)		OVERALL DIMENSIONS		
	FRAME FINISH	PRICE \$	YDS	PRICE \$	YDS		IN	CM
						HEIGHT		107
	Any Standard Wood Finish	\$720	0.75(2)	\$780	0.75	DEPTH	19.5	50
	Any Standard Wood Fillish	\$720	0.73(2)	φ/60	0.73	WIDTH	18	46
						HEIGHT DEPTH	30	76
		Note:				WEIGHT	17 lbs	
1 1 1		Availbale in 24" sea Wood back (WB) p				PACK	1	
	See	#443 and #444 for n						

1445 MOSCATO BA	R	CC	MC	COL / COM	BO FABRIC	OVERA	LL DIMENSION	ONS
	BASE OPTIONS	PRICE \$	YDS	PRICE \$	SF		IN	CM
	4445 WILO					HEIGHT	43	109
	1445-WLG (wood legs)	\$1,140	1.75	\$1,190	31.5	DEPTH	IN 43 23 22 31 30 lbs 1 al finish options el base) \$1,3 \$1,3	58
	(gg/					WIDTH	22	56
	4445 DD					SEAT	43 23 22 31 30 lbs 1 tal finish options vel base) \$1,3	79
	1445-DB (disc swivel base)	\$1,200	1.75	\$1,250	31.5	WEIGHT	30 lbs	
	(died ewiver sace)					PACK	43 23 22 31 30 lbs 1 tal finish options vel base) \$1,3	
7					Addit	ional bases/meta		:
I '		Note:		į		DB (disc swive	IN 43 23 22 31 30 lbs 1 1 If finish options:	
•	Wood: Any standard wood fin			ish.	P77 Polish	ed Chrome		
		st: P60 Satin Chrome.	s a stariuaru.		P60 Satir	n Chrome	43 23 22 31 30 lbs 1 al finish options: el base) \$1,3	320
	Available in 24" seat	height. See #445 for m	atching chair.	Ì	P70 Sa	tin Brass	\$1,3	370
				İ	P75 Antio	que Brass	\$1,4	120
A P	Wood: Any standard wood fin Disc swivel base (Df Footre	ish. / Metal: Any standa 3) has return swivels a st: P60 Satin Chrome.	s a standard.	ish.	P77 Polish P60 Satir P70 Sa	DB (disc swive led Chrome or Chrome tin Brass	\$1,5 \$1,5	320 370

\$1,470

\$1,520

BAR STOOLS



M BAR	C	OM	COL / COM	BO FABRIC	OVERA	LL DIMENSIO	ONS
BASE OPTIONS	PRICE \$	YDS	PRICE \$	SF		IN	CM
					HEIGHT	43	109
1446-WLG (wood legs)	\$1,240	2.5	\$1,290	45	DEPTH	23	58
(WIDTH	22	56
					SEAT	22 31 31 lbs	79
1446-DB (disc swivel base)	\$1,300	2.5	\$1,350	45	WEIGHT	31 lbs	
(disc silver sass)					PACK	1	
		·		Addit	ional bases/meta	l finish options	::
	Note:				DB (disc swive	el base)	
	Wood: Any standard wood finish. / Metal: Any standard powder coat finish. Disc swivel base (DB) has return swivels as a standard. Footrest: P60 Satin Chrome.				ed Chrome		
,					n Chrome	\$1,4	120

P70 Satin Brass

P75 Antique Brass

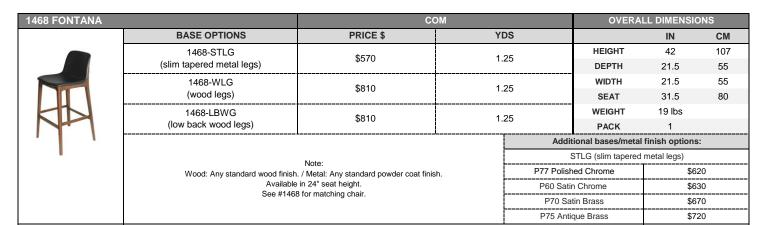
1447 IBIZA BAR		CC	DM	COL / COM	BO FABRIC	OVERA	LL DIMENSIO	ONS
	BASE OPTIONS	PRICE \$	YDS	PRICE \$	SF		IN	CM
	4447.041.0					HEIGHT	43.5	110
	1447-WLG (wood legs)	\$1,140	2.25	\$1,190	40.5	DEPTH	23	58
	(WIDTH	22.5	57
	4447.00					SEAT	31	79
	1	\$1,200	2.25	\$1,250	40.5	WEIGHT	28 lbs	
	(4.60 5					PACK	1	
'					Addit	ional bases/meta	IN 43.5 23 22.5 31 28 lbs 1 al finish options:	:
1		Note:				DB (disc swive		
				sh.	P77 Polish	ed Chrome		
	1447-DB	\$1,3	350					
	Available in 24" seat he	ight. See #447 for m	atching chair.		P70 Sa	tin Brass	\$1,4	100
					P75 Antio	que Brass	\$1,4	150

Available in 24" seat height. See #446 for matching chair.

1454 PYRAMID		COM COL / COMBO FABRIC		OVERA	OVERALL DIMENSIONS			
	FRAME FINISH	PRICE \$	YDS	PRICE \$	SF		IN	CM
4						HEIGHT	44	112
	Any Chandard Wood Finish	\$800	2	\$880	36	DEPTH	22	56
	Any Standard Wood Finish	\$600	2	\$880	30	WIDTH	18	46
LUI						HEIGHT DEPTH	29	74
\mathbf{A}		Note:				WEIGHT	32 lbs	
וקין		Available in 24" sea				PACK	1	
		See #454 for matching chair.						

1457 VERSAILLES		CC	OM	COL / COM	MBO FABRIC OVERALL DIMENS			ONS
	FRAME FINISH	PRICE \$	YDS	PRICE \$	SF		IN	CM
						HEIGHT	45	114
	Any Standard Wood Finish	\$870	1.5 \$940 27	DEPTH	20.5	52		
The same of the sa	Any Standard Wood Finish	φο/υ	1.5	\$940 27 WIDTH	WIDTH	19.5	50	
						SEAT	31.5	80
KIR		Note:				WEIGHT	16 lbs	
11.1		Available in 24" sea				PACK	1	
-		See #457 for match	ing chair.					

1460 ZEN		C	OM	C	OL	OVERA	LL DIMENSIC	ENSIONS	
	FRAME FINISH	PRICE \$	YDS	PRICE \$	SF		IN	CM	
						HEIGHT	34	86	
6	Any Standard Wood Finish	\$1,180	0.75(2)	\$1,200	13.5(2)	DEPTH	20	51	
1 171	Any Standard Wood Finish	ψ1,100	0.73(2)	ψ1,200	13.3(2)	WIDTH	IN 34	51	
						SEAT	30	76	
		Note:				WEIGHT	19 lbs		
, ,		Available in 24" sea				PACK	1		
18		See #460 for match	ing chair.						



1470 SAMMY		CC	DM	COL / COMBO FABRIC			RALL DIMENSIONS	
	FRAME FINISH	PRICE \$	YDS	PRICE \$	SF		IN	CM
						HEIGHT	41.5	105
	Any Standard Wood Finish	\$930	1.25	\$990	22.5	DEPTH	21.5	55
	Any Standard Wood Fillish	φ930	1.25	\$990			WIDTH	21
						SEAT	29.5	75
		Note:				WEIGHT	18 lbs	
<i>I'</i> '\		Available in 24" sea				PACK	1	
1 1		See #470 for match	ing chair.					

1472 MADRID		CC	OM	COL / COM	BO FABRIC	OVERA	LL DIMENSIO	ONS
	BACK OPTIONS	PRICE \$	YDS	PRICE \$	SF		IN	CM
						HEIGHT	40	102
	1472-WB	\$790	0.75(2)	\$810	13.5(2)	DEPTH	22	56
	(wood back)	Ψ190	0.73(2)	ΨΟΙΟ	13.5(2)	WIDTH	19.5	50
						SEAT	30	76
		Note:				ARM	36	91
		Available in 24" sea				WEIGHT	18 lbs	
		See #472 for match	ing chair.			PACK	1	

1473 OLA	1473 OLA		M	COL/COM	BO FABRIC	OVERAL	L DIMENSIO	ONS
	SEAT OPTIONS	PRICE \$	YDS	PRICE \$	SF		IN	CM
	4.470 W.O					HEIGHT	41.5 1 19 1 18.5	105
	1473-WS (wood seat)	\$810				DEPTH	19	48
	(wood coat)	<u> </u>				WIDTH	18.5	47
	4.470.110.0					SEAT HEIGHT	IN HEIGHT 41.5 DEPTH 19 WIDTH 18.5 EAT HEIGHT 30	76
	1473-USP (upholstered seat pad)	\$860	0.75(2)	\$880	13.5(2)	WEIGHT	20 lbs	
	(apriolotored seat pad)					PACK	1	
11 11	Upi	Note: See #473 for matchi nolstered seat pad (U						

1477 STEFANIA	1477 STEFANIA		DM	COL / COM	BO FABRIC	OVERA	LL DIMENSIC	ONS
	BACK OPTIONS	PRICE \$	YDS	PRICE \$	SF		IN	CM
	1477-WB	\$840	0.75(2)	\$860	12.5(2)	HEIGHT	41	104
	(wood back)	Φ040	0.75(2)	φοσυ	\$860 13.5(2)	DEPTH	21	53
	1477-UBP	¢970	1	\$890 18	10	WIDTH	19.5	50
	(upholstered back pad)	\$870	1		10	SEAT	31	79
1 1 1 1		Note:				WEIGHT		
, , ,	W N	ood: Any standard v Available in 24" sea				PACK	1	
	Wood back (WB) pictured. See #		air.				



1481 ORCHID		CC	DΜ	СОМВО	FABRIC	OVERA	LL DIMENSIC	ONS
	FRAME FINISH	PRICE \$	YDS	PRICE \$	SF		IN	CM
						HEIGHT	40.5	103
	Any Standard Wood Finish	¢1,000	1 5	¢1 140	27	DEPTH	22	56
	Any Standard Wood Finish	andard Wood Finish \$1,090 1.5 \$1,140 27	WIDTH	20	51			
			! !			SEAT	31	79
					,	WEIGHT	19 lbs	
1 1		Note: Available in 24" sea	at height			PACK	1	

1490-80 VEGA	1490-80 VEGA		DΜ	C	OL	OVERA	LL DIMENSIC	ONS
	FRAME FINISH	PRICE \$	YDS	PRICE \$	SF		IN	CM
						HEIGHT	42	107
	Any Standard Wood Finish	\$670	1(2)	\$700	19/2)	DEPTH	20.5	52
	Any Standard Wood Finish	\$670	1(2)	\$700	18(2)	WIDTH	17.5	44
						SEAT	29	74
		Note:				WEIGHT	28 lbs	
1	_	Available in 24" sea				PACK	1	
	See #49	90-80 and #491-80 fo	or matching chair.					

1490-81 AVENTUR	A	CC	OM	COL/COM	BO FABRIC	OVERA	LL DIMENSIO	ONS
Emerodi	FRAME FINISH	PRICE \$	YDS	PRICE \$	SF		IN	CM
						HEIGHT	42	107
	Any Standard Wood Finish	\$690	1.25	\$730	22.5	DEPTH	20.5	52
	Any Standard Wood Finish	φοσο	1.25	Ψίσο	22.5	WIDTH	17.5	44
80						SEAT	29	74
		Note:				WEIGHT	28 lbs	
1	_	Available in 24" sea				PACK	1	
•	See #4!	90-81 and #491-81 fo	or matching chair.					

1490-82 SUKI		CC	OM	C	DL	OVERA	LL DIMENSIC	NS
	FRAME FINISH	PRICE \$	YDS	PRICE \$	SF		IN	CM
					HEIGHT	HEIGHT	42	107
	Any Standard Wood Finish	\$660	1(2)	\$690	19/2)	DEPTH	20.5	52
	Any Standard Wood Finish	\$000	1(2)	Ф 090	18(2)	WIDTH	17.5	44
						SEAT	29	74
NA.		Note:				WEIGHT	28 lbs	
1 /		Available in 24" sea				PACK	1	
	See #49	90-82 and #491-82 fo	or matching chair.					

1490-83 ARAMIS		CC	OM	COL/COM	BO FABRIC	OVERA	LL DIMENSIO	ONS
	FRAME FINISH	PRICE \$	YDS	PRICE \$	SF		IN	CM
						HEIGHT	42	107
	Any Standard Wood Finish	\$700	1.25	\$740	22.5	DEPTH	20.5	52
	Ally Standard Wood Fillish	\$700	1.23	Φ740	22.5	WIDTH	17.5	44
						SEAT	29	74
		Note:				WEIGHT	28 lbs	
1 1		Available in 24" sea				PACK	1	
	See #49	90-83 and #491-83 fo	or matching chair.					

1490-84 ESSEX		CC	OM	COL / COM	BO FABRIC	OVERA	LL DIMENSIO	ONS
	FRAME FINISH	PRICE \$	YDS	PRICE \$	SF		IN	CM
						HEIGHT	42	107
	Any Standard Wood Finish	\$710	1.25	\$750	22.5	DEPTH	20.5	52
	Ally Standard Wood Fillish	Φ/10	1.23	φ/30	22.5	WIDTH	17.5	44
						SEAT	29	74
		Note:				WEIGHT	28 lbs	
1 . /	_	Available in 24" sea				PACK	1	
	See #49	90-84 and #491-84 fo	or matching chair.					

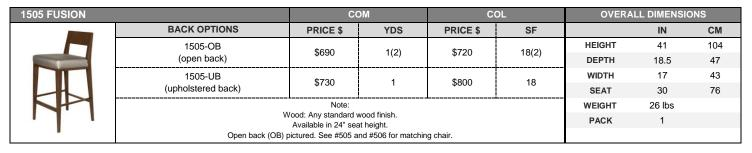
1490-85 HAVANA	1490-85 HAVANA		OM	C	OL	OVERA	LL DIMENSIO	ONS
	FRAME FINISH	PRICE \$	YDS	PRICE \$	SF		IN	CM
						HEIGHT	42	107
	Any Standard Wood Finish	\$700	1(2)	\$730	18(2)	DEPTH	20.5	52
	Any Standard Wood Finish	\$700	1(2)	φ/30	10(2)	WIDTH	17.5	44
						SEAT	29	74
		Note:			,	WEIGHT	28 lbs	
1 1 1	_	Available in 24" sea				PACK	1	
	See #49	90-85 and #491-85 fo	or matching chair.					

1490-86 SOHO		CC	OM	Co	OL	OVERA	LL DIMENSIC	ONS
Freezent	FRAME FINISH	PRICE \$	YDS	PRICE \$	SF		IN	CM
						HEIGHT	42	107
	Any Standard Ward Finish	\$700	4(2)	\$730	40/0)	DEPTH	20.5	52
	Any Standard Wood Finish	\$700	1(2)	\$730	18(2)	WIDTH	17.5	44
						SEAT	29	74
NA		Note:				WEIGHT	28 lbs	
1 , /		Available in 24" sea				PACK	1	
	See #4	90-86 and #491-86 fo	or matching chair.					

1490-87 TOGO		CC	OM	C	OL	OVERA	LL DIMENSIC	ONS
	FRAME FINISH	PRICE \$	YDS	PRICE \$	SF		IN	CM
						HEIGHT	42	107
	Any Standard Wood Finish	\$650	1(2)	\$680	18(2)	DEPTH	20.5	52
	Any Standard Wood Finish	ψοσο	1(2)	ψοσο	10(2)	WIDTH	17.5	44
						SEAT	29	74
		Note:				WEIGHT	28 lbs	
1 1 1	_	Available in 24" sea				PACK	1	
	See #49	90-87 and #491-87 fo	or matching chair.					

1490-88 TRIBECA	1490-88 TRIBECA		COM		COL		OVERALL DIMENSIONS		
	FRAME FINISH	PRICE \$	YDS	PRICE \$	SF		IN	CM	
						HEIGHT	42	107	
	Any Standard Wood Finish	\$700	1(2)	1(2) \$730 18(2)	19/2)	DEPTH	20.5	52	
	Any Standard Wood Finish	\$700	1(2)		WIDTH	17.5	44		
						WIDTH SEAT	29	74	
		Note:			~	WEIGHT	28 lbs		
, ,		Available in 24" seat height.				PACK	1		
	See #4	90-88 and #491-88 fo	or matching chair.						

1490-89 GLEE		CC	OM	COL / COMBO FABRIC		OVERALL DIMENSIONS		
	FRAME FINISH	PRICE \$	YDS	PRICE \$	SF		IN	CM
						HEIGHT	42	107
	Any Standard Wood Finish	\$710	5710 1.5 \$750 27	DEPTH	20.5	52		
	Any Standard Wood Finish	Φ710	1.5	\$750 27	WIDTH	WIDTH	17.5	44
				SEAT	29	74		
		Note:				WEIGHT	28 lbs	
	See #4		Available in 24" seat height.				1	
			89 and #491-89 for matching chair.					



1523 CYPRESS		CC	OM	COL / COMBO FABRIC		OVERALL DIMENSIONS		ONS
the office	FRAME FINISH	PRICE \$	YDS	PRICE \$	SF		IN	CM
						HEIGHT	44	112
	Any Standard Wood Finish	\$760	2 \$830 36	DEPTH	21	53		
	Ariy Standard Wood Fillish	\$760	2	\$830 36	WIDTH	18	46	
			 			SEAT	29	74
		Note:				WEIGHT	32 lbs	
יון		Available in 24" seat height.				PACK	1	
	See	#522 and #523 for r	522 and #523 for matching chair.					

1530G-HB ESPLAN	IADE (HIGH BACK)	*SN	ILG	*[DB	OVERAL	L DIMENSI	ONS	
	VENEER SHELL OPTIONS	PRICE \$	YDS	PRICE \$	YDS		IN	CM	
	1530G-VMP (maple)	\$630				HEIGHT	40	102	
1. 187	1530G-VSF (safari)	\$660				DEPTH	22	56	
	1530G-VJV (java)	\$660				WIDTH	19.5	50	
	1530G-USP (upholstered seat pad)	Add \$50 t	o applicable vene	er shell above/ (0.75(2) yds	SEAT	30	76	
	*1530G-ISHPR (inside shell pad w/rib)	Add \$150	to applicable ve	neer shell above	e/ 0.75 yds	WEIGHT 20 lbs			
	*1530G-UPHR (fully uph w/rib)	\$680	1.5	\$1,090	1.5	PACK	1		
	1530G-UPH (fully upholstered)	\$660	1		~				
1	Wood: Any standard wood finish / Me Minimum orders apply for Safari veneer shell	(VSF) & Java vene	er shell (VJV).		Additional b	l bases/metal finish options:			
	*Straight Metal Legs (SMLG) / *I Standard with straight metal legs (SMLG). Add \$					DB (disc swivel base)	SMLG(straigh	nt metal legs)	
	brace (UBR	,	5). Naa 440 101 C	P77 Polish	ned Chrome		add	\$50	
	Disc swivel base (DB) has return Custom laminate & veneer shells avai				n Chrome	\$1,240	add	\$60	
	*View ribbed detail images on product p			P70 Sa	tin Brass	\$1,290	add :	\$100	
	Available in 24" seat height. Maple veneer shell (matching cha		#530 and #540 for	P75 Anti	que Brass	\$1,340	add :	\$150	

1535G-LB ESPLAN	ADE (LOW BACK)	VENEER SHELL COM		OVERA	DNS	
	SHELL OPTIONS	PRICE \$	YDS		IN	CM
	1535G-VMP (maple)	\$680		HEIGHT	34	86
	1535G-VSF (safari)	\$710		DEPTH	22	56
	1535G-VJV (java)	\$710		WIDTH	19.5	50
	1535G-USP (upholstered seat pad)	Add \$50 to applicable ver	eer shell above (0.75(2) yds).	SEAT	30	76
	*1535G-ISHPR (inside shell pad w/rib)	Add \$150 to applicable ve	neer shell above (0.75(2) yds).	WEIGHT	20 lbs	
	*1535G-UPHR (fully uph w/rib)	\$730 - C	OM 0.75 yds	PACK	1	
1 1	1535G-UPH (fully upholstered)	\$710 - C	OM 0.75 yds			
1	Additional frame finish options: Add \$10 for P6 Standard with straight metal legs (S Custom laminate 8	MLG). Add \$40 for sled base (SB). A k veneer shells available; pricing upo detail images on product page at ww	rass and \$100 for P75 Antique Brass. add \$40 for U-brace (UBR). n request. w.havaseat.com.			

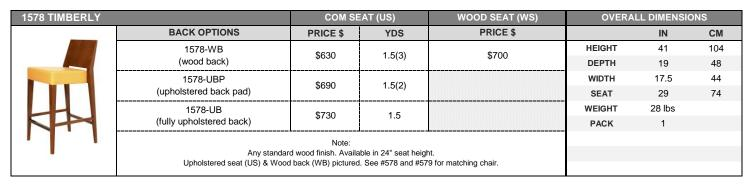
1556 ALLEGRA		CC	M	C	OL	OVERAL	L DIMENSIC	ONS
	SEAT OPTIONS	PRICE \$	YDS	PRICE \$	SF		IN	CM
	4550 WO					HEIGHT-US	30	76
	1556-WS (wood seat)	\$950				DEPTH-US	17.5	44
N N						WIDTH-US	17.5	44
	1556-US (upholstered seat)			\$EAT-US \$5(4) \$870 31.5(4) WEIGHT	SEAT-US	30	76	
		\$850	1.75(4)		WEIGHT	52 lbs		
	(apriliation de deut)					PACK	1	
	Metal: Any sta	Note: indard powder coat fil	nish		А	dditional metal fini	sh options:	
		s standard with no sw			P60 Sati	P60 Satin Chrome Add \$1		
		Wood seat (WS) overall dimensions: H 27" D 18" W 18" SH 27" Available in 24" seat height.			P70 Sa	ntin Brass	Add \$	\$200
		ed seat (US) pictured			P75 Ant	ique Brass	Add \$	250

1558 ABACUS		CC	DΜ	C	COL		OVERALL DIMENSIONS		
	FRAME FINISH	PRICE \$	YDS	PRICE \$	SF		IN	CM	
						HEIGHT	30	76	
IIII	Any Standard Wood Finish	¢570	\$570	\$590 13.5	DEPTH	16	41		
11111	Any Standard Wood Pinish \$570 0.75 \$590	\$370	0.73	φυθυ	13.3	WIDTH	16	41	
				SEAT	30	76			
111		Note:				WEIGHT	28 lbs		
,			dd \$20 for P77 Polished Chrome or P60 Satin Chrome. ase with swivel (increases seat height by 1").				1		
			ailable in 24" seat height.						

1559 VIGO		CC	OM	C	COL		OVERALL DIMENSIONS	
	FRAME FINISH	PRICE \$	YDS	PRICE \$	SF		IN	CM
						HEIGHT	30	76
	Any Standard Wood Finish	\$590	DEPTH	17.5	44			
					<u> </u>	WIDTH	17.5	44
		Note:				WEIGHT	25 lbs	
'	Wood swivel base (WSB) foorest: P38 E	Black. Add \$20 for P7 tandard with non swi			in Chrome.	PACK	1	
	Toos vigo comos s	Available in 24" sea		ver option.				

1566 REGENCY		COM		COL / COMBO FABRIC		OVERALL DIMENSIONS		
Coll	FRAME FINISH	PRICE \$	YDS	PRICE \$	SF		IN	CM
A08.08						HEIGHT	45	114
	Any Standard Wood Finish	\$790	1.5	\$840	27	DEPTH	21.5	55
		Ψ190			21	WIDTH	20	51
						SEAT	30	76
		Note:				WEIGHT	30 lbs	
1 1	M		Available in 24" seat height.				1	
	See	#566 and #567 for n	natching chair.					

1576 COMPASS		CC	OM	COL / COMBO FABRIC		OVERALL DIMENSIONS		
	FRAME FINISH	PRICE \$	YDS	PRICE \$	SF		IN	CM
						HEIGHT	42.5	108
The second second	Any Standard Wood Finish	\$1,020	\$1.020 2 5	\$1,090	36	DEPTH	21 18	53
	Arry Standard Wood Fillish	\$1,020	2		30	WIDTH	18	46
						SEAT	21	79
NH		Note:				WEIGHT	38 lbs	
1 . 1			Available in 24" seat height.				1	
	See	#576 and #577 for n	natching chair.					



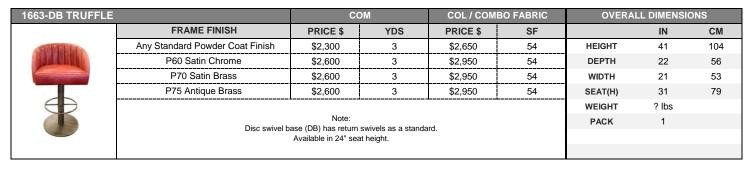
1580 TOPAZ		CC	DΜ	COL / COM	BO FABRIC	OVERA	LL DIMENSIO	ONS
	FRAME FINISH	PRICE \$	YDS	PRICE \$	SF		IN	CM
						HEIGHT	42.5	108
	Any Standard Wood Finish	\$1,020	2	\$1,090	36	DEPTH	21	53
	Any Standard Wood Finish	\$1,020	-	\$1,090		WIDTH	18	46
HU						SEAT	31	79
NM		Note:				WEIGHT	38 lbs	
' '	_	Available in 24" sea		PACK	1			
	See	#580 and #584 for n	natching chair.					

1586 GRAZIE		WOOD SEAT (WS)	COM SEAT	PAD (USP)	OVERA	LL DIMENSIC	ONS
	FRAME FINISH	PRICE \$	PRICE \$	YDS		IN	CM
			\$730		HEIGHT	41	104
	Any Standard Wood Finish	\$690		1(2)	DEPTH	20.5	52
	Any Standard Wood Finish	\$690		1(2)	WIDTH	17	43
					SEAT	29	74
HIM		Note:			WEIGHT	28 lbs	
1 1 1		Available in 24" seat height.		PACK	1		
. 1	Wood seat (\	NS) pictured. See #586 for matching ch	air.				

1589 CLOE		CC	OM	COL / COM	BO FABRIC	OVERA	LL DIMENSIC	DNS
	FRAME FINISH	PRICE \$	YDS	PRICE \$	SF		IN	CM
						HEIGHT	41	104
	Any Standard Wood Finish	\$810	1.5	\$890	27	DEPTH	20	51
	Any Standard Wood Finish	\$010	1.5	φοσο	21	WIDTH	18	46
1 11 1						SEAT	29	74
		Note:				WEIGHT	32 lbs	
1 7	_	Available in 24" sea				PACK	1	
	See	#589 and #590 for n	natching chair.					

1593 RUMBA			OM	Co	OL	OVERA	ONS	
	FRAME FINISH	PRICE \$	YDS	PRICE \$	SF		IN	CM
17						HEIGHT	44	112
	Any Standard Wood Finish	\$560	1.5(2)	\$600	27(2)	DEPTH	20	51
	Any Standard Wood Finish	1.3(2)	1.5(2)	φοσο	21(2)	WIDTH	18	46
						SEAT	30	76
HIN		Note:	•	<u></u>		WEIGHT	32 lbs	
1 '1 '	1.1.1		at height.			PACK	1	
		See #593 for match	ing chair.					

1594 RAY		CC	OM	COL / COM	BO FABRIC	OVERALL DIMENSIONS		
	FRAME FINISH	PRICE \$	YDS	PRICE \$	SF		IN	CM
	*Pre-Finished: P23/P35/P44	\$670	1.5	\$740	27	HEIGHT	41.5	105
	1 16-1 IIIIS116u. F 23/F 33/F 44	ΨΟΙΟ	1.0	Ψ140	ZI	DEPTH	21	53
	Any Standard Wood Finish	\$710	1.5	\$780	27	WIDTH	17.5	44
I HH	Any Standard Wood Finish	\$710	1.5	Ψ700	27	SEAT	30	76
		Note:				WEIGHT 32 lbs		
1 1	*Pre-Finished: P23 Da	ark Mahogany / P35 Available in 24" sea		Dark Cherry		PACK 1		
		See #594G for matc						

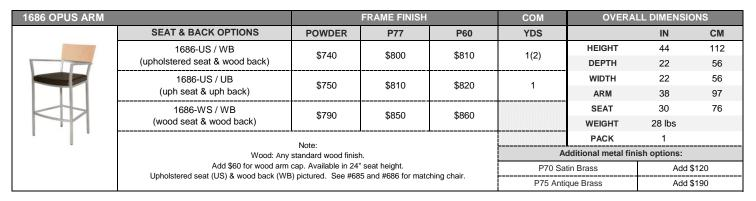


1680 PUB		CC	OM	C	OL	OVERA	LL DIMENSIC	ONS
	FRAME FINISH	PRICE \$	YDS	PRICE \$	SF		IN	CM
						HEIGHT	30	76
	Any Standard Wood Finish	\$540	1	\$580	18	DEPTH	17	43
	Any Standard Wood Finish	\$340	'	\$360	10	WIDTH	17	43
						SEAT	30	76
		Note:				WEIGHT	24 lbs	
' '	Foot	guards are applied to				PACK	1	
		Available in 24" sea	at height.					

1681 CASINO		CC	M	CC	DL	OVERALL DIMENSIONS		
	FRAME FINISH	PRICE \$	YDS	PRICE \$	SF		IN	CM
3						HEIGHT	31.5	80
	Any Chandard Wand Finish	¢400	1(2)	\$510	18(2)	DEPTH	17	43
	Any Standard Wood Finish	\$480	1(2)	\$510		WIDTH	17	43
						SEAT	31.5	80
		Note:				WEIGHT	24 lbs	
1 . 1.	Foot	guards are applied to				PACK	1	
-		Available in 24" sea	t height.					

1682 GRAPPA		CC	OM	C	OL	OVERA	LL DIMENSIO	DNS
	FRAME FINISH	PRICE \$	YDS	PRICE \$	SF		IN	CM
The state of the s						HEIGHT	29	74
	Any Standard Wood Finish	\$500	1(2)	\$530	18(2)	DEPTH	17	43
	Any Standard Wood Finish	φ300	1(2)	Ψ330	10(2)	WIDTH	17	43
						SEAT	29	74
						WEIGHT	24 lbs	
	Foot	guards are applied to Available in 24" sea				PACK	1	

1685 OPUS			FRAME FINISH		COM	OVERALL DIMENSION		SNC		
	SEAT & BACK OPTIONS	POWDER	P77	P60	YDS		IN	СМ		
The state of the s	1685-US / WB	\$670	\$720	\$730	1(2)	HEIGHT	44	112		
	(uph seat & wood back)	\$670	\$720	\$730	1(2)	DEPTH	20	51		
	1685-US / UB	\$680	\$730	\$740	1	WIDTH	18.5	47		
	(uph seat & uph back)	\$680	Ψ130	Ψ740	<u>'</u>	SEAT	30	76		
	1685-WS / WB	\$720	\$770	\$780		WEIGHT				
	(wood seat & wood back)	Ψ/20	ΨΠΟ	Ψίου		PACK	1			
		Note:			Ad	Additional metal finish options:				
	,	standard wood finis	n.		P70 Sat	tin Brass	Add	\$100		
) 10 0	Upholstered seat (US) & wood back (WI		5 and #686 for matc	hing chair.	P75 Antio	que Brass	Add	\$150		



1691 WHISKEY		CC	OM	C	DL	OVERA	LL DIMENSIC	NS
	FRAME FINISH	PRICE \$	YDS	PRICE \$	SF		IN	CM
						HEIGHT	31	79
	Any Standard Wood Finish	\$590	0.75(2)	\$610	13.5	DEPTH	17	43
	Any Standard Wood Finish	\$390	0.73(2)	\$610	13.3	WIDTH	17	43
KU						SEAT	31.5	80
1 .71		Note:				WEIGHT	19 lbs	
	Foot Ring: P38 Black. A			Satin Chrome.		PACK	1	
		Available in 24" sea	at height.					

1701 GROUCHO		CC	OM	C	DL	OVERA	LL DIMENSIC	ONS
	FRAME FINISH	PRICE \$	YDS	PRICE \$	SF		IN	CM
. 0	Any Standard Powder Coat Finish	\$670	0.75	\$710	13.5	HEIGHT	30	76
	P77 Polished Chrome	\$720	0.75	\$760	13.5	DEPTH	16	41
	P60 Satin Chrome	\$730	0.75	\$770	13.5	WIDTH	16	41
	P70 Satin Brass	\$770	0.75	\$810	13.5	SEAT	30	76
/ 11 \	P75 Antique Brass	\$820	0.75	\$860	13.5	WEIGHT	28 lbs	
. 1	1					PACK		
•	1	lot available in 24" s	eat height.					

1759 REGGI		COM PULLOV	ER (UPOS)	COM WRAP	PED (UWRS)	WOOD (WS)	OVERA	ONS	
	FRAME FINISH	PRICE \$	YDS	PRICE \$	YDS	PRICE \$		IN	CM
	*Pre-Finished:	\$620	0.75(2)	\$640	1.75(2)	\$670	HEIGHT	42	107
THE REAL PROPERTY.	P23/P35/P44	Φ020	0.75(2)	Φ040	1.75(2)	Φ0/0	DEPTH	20	51
	Any Standard Wood	\$6E0	0.75(2)	\$670	1.75(2)	\$700	WIDTH	17	43
	Finish	Finish \$650	0.75(2)	Φ070		\$700	SEAT	30	76
MH			Note:				WEIGHT	32 lbs	
1 1		*Pre-Finished: P23 Da	ark Mahogany / P35 Available in 24" sea		Dark Cherry		PACK	1	
•		Upholstered wrapped			tching chair.				

1802 IVORY	11 1		OM	C	OL	OVERA	LL DIMENSION	ONS
	BACK OPTIONS	PRICE \$	YDS	PRICE	SF		IN	CM
	1802-WB	\$870	1(2)	\$900	18(2)	HEIGHT	43	109
	(wood back)	ΨΟΙΟ	1(2)			DEPTH	20.5	52
	1802-UBP	\$940	1	\$970	18	WIDTH	17.5	44
	(upholstered back pad)	\$940	'	\$970	10	SEAT	30	76
N-M		Note:				WEIGHT 34 lbs PACK 1		
ויוו	W	ood: Any standard v Available in 24" sea						
1 '	Wood back (WB) pictured. See #		air.				

\$1,540

\$1,030

P75 Antique Brass

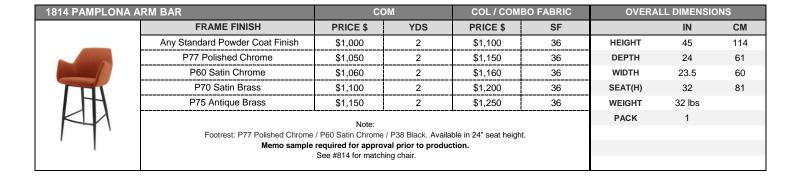
BAR STOOLS



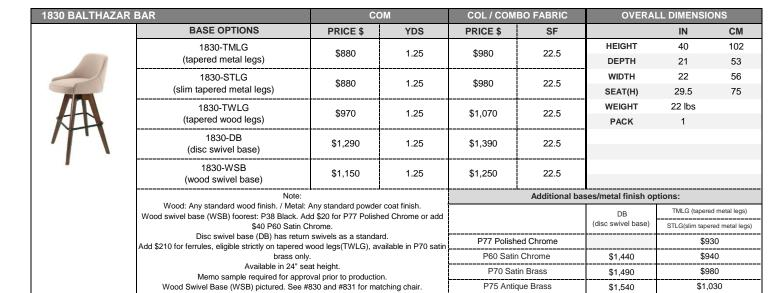
	C	MC	COL / COM	BO FABRIC	OVERA	LL DIMENSIC	ONS
FRAME FINISH	PRICE \$	YDS	PRICE \$	SF		IN	CM
Any Standard Powder Coat Finish	\$780	2	\$840	36	HEIGHT	44	112
P77 Polished Chrome	\$830	2	\$890	36	DEPTH	22	56
P60 Satin Chrome	\$840	2	\$900	36	WIDTH	19	48
P70 Satin Brass	\$880	2	\$940	36	SEAT	30	76
P75 Antique Brass	\$930	2	\$990	36	WEIGHT	30 lbs	
					PACK	1	
	Note: Available in 24" sea	at height.					

1813 PAMPLONA	BAR	C	OM	COL/COM	BO FABRIC	OVERALL DIMENSIONS		NS
	BASE OPTIONS	PRICE \$	YDS	PRICE \$	SF		IN	CM
	1813-TMLG	\$880	1.5	\$980	27	HEIGHT	39.5	100
	(tapered metal legs)	φοου	1.5	φθου	21	DEPTH	23	58
	1813-TWLG	\$970	1.5	\$1,070	27	WIDTH	21	53
/	(tapered wood legs)	φ970	1.5	\$1,070	21	SEAT(H)	29.5	75
	1813-DB	\$1,290	1.5	\$1,390	27	HEIGHT-ADKB	29.5-36.5	75-93
	(disc swivel base)	Ψ1,290	1.5	Ψ1,590	21	DEPTH-ADKB	27	69
	1813-WSB	\$1,150	1.5	\$1,250	27	WIDTH-ADKB	27	69
	(wood swivel base)	Ψ1,100	1.5	Ψ1,200	۷.	ARM-ADKB	22.5-29.5	57-75
	1813-ADKB	\$1,080	1.5	\$1,180	27	SEAT(H)-ADKB	21-28	53-71
	(adjustable desk base)	Ψ1,000	1.5	ψ1,100	21	WEIGHT	23 lbs	
						PACK	1	
	Note:]		Additional bas	ses/metal finish op	tions:	
	Wood: Any standard wood finish. / Metal: Any Wood swivel base (WSB) foorest: P38 Black. Add \$ \$40 P60 Satin Chro Disc swivel base (DB) has return sw Add \$210 for ferrules, eligible strictly on tapered woo		ned Chrome or add			DB (disc swivel base)	TML (tapered me	
			vailable in P70 satin	P77 Polish	ed Chrome		\$93	30
	brass only. Available in 24" sea			P60 Satin	Chrome	\$1,440	\$94	10
	Memo sample required for appro			P70 Sat	in Brass	\$1,490	\$98	30

See #807 for matching chair.



See #813 for matching chair. Tapered wood legs (TWLG) pictured.



1863 CATALAN		COM		COL / COMBO FABRIC		OVERALL DIMENSIONS		
	FRAME FINISH	PRICE \$	YDS	PRICE \$	SF		IN	CM
-	Any Standard Wood Finish					HEIGHT	43	109
		\$720	0.75	\$770	13.5	DEPTH	20	51
						WIDTH	18	46
/ 11 \						SEAT	29.5	75
/ \		Note: Available in 24" sea	ıt heiaht			PACK	1	
1 1		Available in 24" seat height.						

1880 BAZA		CC	M	COL / COM	BO FABRIC	OVERA	LL DIMENSI	ONS
	BASE OPTIONS	PRICE \$	YDS	PRICE \$	SF		IN	CM
	1880-SMLG (straight metal legs)	\$690	1.75	\$790	31.5	HEIGHT DEPTH	45.5 25	116 64
	1880-STLG (slim tapered metal legs)	\$730	1.75	\$830	31.5	WIDTH SEAT	21 31.5	53 80
	1880-TMLG (tapered metal legs)	\$730	1.75	\$830	31.5	WEIGHT PACK	21 lbs	
// //	1880-CNB (cone base)	\$790	1.75	\$890	31.5			
	1880-SWLG (straight wood legs)	\$930	1.75	\$1,030	31.5			
	1880-TWLG-R (tapered wood legs)	\$1,160	1.75	\$1,260	31.5			
	1880-DB (disc swivel base)	\$1,110	1.75	\$1,210	31.5			
					Additional ba	ses/metal finish op		
	Note:						SMLG (straig	ht metal legs)
	Wood: Any standard wood finish. / Metal:					DB	TMLG (tapere	ed metal legs)
	Wood swivel base (WSB) foorest: P38 Black. Ac \$40 P60 Satin C		ed Chrome or add			(disc swivel base)	STLG (slim tape	ered metal legs)
	Disc swivel base (DB) has return						CNB (co	ne base)
	Cone base (CNE) comes standard with swivel; no re	return Swiver (increa	ases seat neight by	P77 Polish	ed Chrome		Add	\$50
	Available in 24" seat height, exc			P60 Satin	Chrome	\$1,310	Add \$60	
	Wood Swivel Base (WSB) pictured. S	ee #880 for matchin	g cnalf.	P70 Sat	in Brass	\$1,360	Add	\$100
				P75 Antiq	ue Brass	\$1,410	Add	\$150



₹		VENNE	R BACK	OVERA	LL DIMENSIC	NS
	BASE OPTIONS	PRICE \$	YDS		IN	CM
	1889-SMLG	\$760	1(2)	HEIGHT	44.5	113
	(straight metal legs)	•	1(2)	DEPTH	22	56
	1889-TMLG	\$800	1(2)	WIDTH	21	53
	(tapered metal Legs)	****	. ,	SEAT	29.5	75
	1889-CNB	\$860	1(2)	WEIGHT	26 lbs	
	(cone base)	****	1(2)	PACK	1	
	1889-TWLG (tapered wood legs)	\$1,000	1(2)			
		L	L	L		

Note:
Wood: Any standard wood finish. / Metal: Any standard powder coat finish.

Add \$210 for ferrules, eligible strictly on tapered wood legs(TWLG), available in P70 satin brass only.

Cone base (CNB) comes standard with swivel; no return swivel (increases seat height by 1").

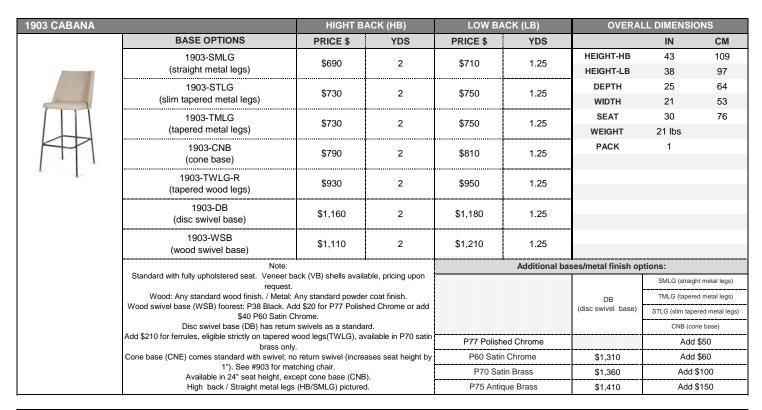
Available in 24" seat height, except cone base (CNB).

Cone base (CNB) pictured. See #889 for matching chair.

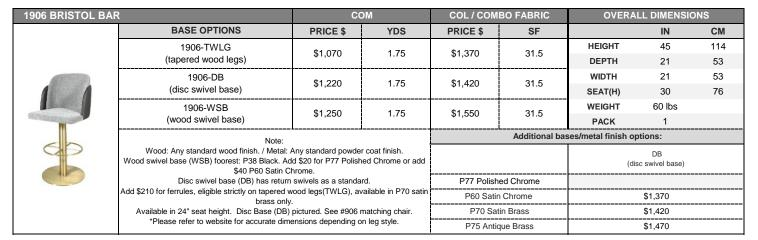
Additional metal fini	finish options:				
P77 Polished Chrome	Add \$50				
P60 Satin Chrome	Add \$60				
P70 Satin Brass	Add \$100				
P75 Antique Brass	Add \$150				

1890 SHITAKE			OVERA	LL DIMENSIC	ONS
	FRAME FINISH	PRICE \$		IN	CM
			HEIGHT	41.5	105
	P77 Polished Chrome	\$890	DEPTH	25	64
177	FTT Folistied Chiloffie	φοσο	WIDTH	23	58
			SEAT	29	74
	Note:		WEIGHT	35 lbs	
1 ,	*View polypropylene shell colours on produ Available in 24" sea		PACK	1	
	Polypropylene shell (POLY) pictured. S				

1891 BLEEKER		COM BA	ACK (UB)	VENEER I	BACK (VB)	OVERA	L DIMENSIONS	
	BASE OPTIONS	PRICE \$	YDS	PRICE \$	YDS		IN	CM
	1891-SMLG (straight metal legs)	\$690	1.75	\$710	1(2)	HEIGHT DEPTH	44 21.5	112 55
45	1891-STLG (slim tapered metal legs)	\$730	1.75	\$750	1(2)	WIDTH SEAT	21 29.5	53 75
	1891-TMLG (tapered metal legs)	\$730	1.75	\$750	1(2)	WEIGHT PACK	30 lbs 1	
///	1891-CNB (cone base)	\$790	1.75	\$810	1(2)			
	1891-TWLG-R (tapered wood legs)	\$930	1.75	\$950	1(2)			
	1891-DB (disc swivel base)	\$1,160	1.75	\$1,180	1(2)			
	1891-WSB (wood swivel base)	\$1,110	1.75	\$1,210	1(2)			
	Note:				Additional ba	ses/metal finish op	tions:	
	Standard with fully uphowood: Any standard wood finish. / Metal: A		r coat finish.				SMLG (straigh	ht metal legs)
	Wood swivel base (WSB) foorest: P38 Black. Ad \$40 P60 Satin C		ned Chrome or add			DB	TMLG (tapere	ed metal legs)
	Disc swivel base (DB) has return		ırd.			(disc swivel base)	STLG (slim tape	ered metal legs)
	Add \$210 for ferrules, eligible strictly on tapered w		vailable in P70 satin				CNB (co	ne base)
	brass only. Cone base (CNE) comes standard with swivel; no		ases seat height by	P77 Polish	ed Chrome		Add \$50	
	1").		•	P60 Satir	n Chrome	\$1,310	Add \$60	
	Available in 24" seat height, exc Upholstered back / Wood Swivel B			P70 Sat	tin Brass	\$1,360	Add S	\$100
	See #891 for match			P75 Antio	que Brass	\$1,410	Add	\$150



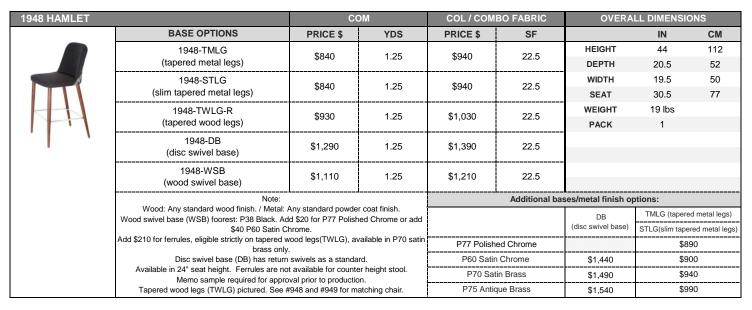
1904 BRANDO		COM BA	ACK (UB)	VENEER I	BACK (VB)	OVERA	LL DIMENSIO	ONS
	BASE OPTIONS	PRICE \$	YDS	PRICE \$	YDS		IN	CM
	1904-SMLG	\$690	2	\$710	1.5(2)	HEIGHT	45.5	116
	(straight metal legs)	ΨΟΟΟ		Ψέτιο	1.5(2)	DEPTH	25	64
	1904-STLG	\$730	2	\$750	1.5(2)	WIDTH	21	53
	(slim tapered metal legs)	Ψ, σσ			1.0(2)	SEAT	31.5	80
771	1904-TMLG	\$730	2	\$750	1.5(2)	WEIGHT	21 lbs	
<i>H</i> -H	(tapered metal legs)	ψ. σσ	_		1.0(2)	PACK	1	
M	1904-CNB (cone base)	\$790	2	\$810	1.5(2)			
1	1904-SWLG (straight wood legs)	\$930	2	\$950	1.5(2)			
	1904-TWLG-R (tapered wood legs)	\$930	2	\$950	1.5(2)			
	1904-DB (disc swivel base)	\$1,160	2	\$1,180	1.5(2)			
	1904-WSB (wood swivel base)	\$1,110	2	\$1,210	1.5(2)			
	Note:		<u> </u>		Additional bas	ses/metal finish op	otions:	
	Standard with fully uphowood: Any standard wood finish. / Metal: A		r coat finish				SMLG (straig	ht metal legs)
	Wood swivel base (WSB) foorest: P38 Black. Ad					DB	TMLG (tapere	d metal legs)
	\$40 P60 Satin C		voilable in D70 actio			(disc swivel base)	STLG (slim tape	ered metal legs)
	Add \$210 for ferrules, eligible strictly on tapered w		valiable in F70 Satiri				CNB (co	ne base)
	Disc swivel base (DB) has return			P77 Polish	ed Chrome		Add	\$50
	Cone base (CNE) comes standard with swivel; no n 1"). See #904 for match		ases seat neight by	P60 Satir	n Chrome	\$1,310	Add \$60	
	Available in 24" seat height, exc			P70 Sat	tin Brass	\$1,360	Add \$100	
	Upholstered back / Wood Swivel E	sase (UB/WSB) pictu	irea.	P75 Antio	que Brass	\$1,410	Add	\$150



1918 CAMDEN	1918 CAMDEN		AT (US)	WOOD SEAT (WS)	OVERALL DIMENSIONS		
	FRAME FINISH	PRICE \$	YDS	PRICE \$		IN	CM
	Any Standard Powder Coat Finish	\$510	1(2)	\$540	HEIGHT	34	86
	P77 Polished Chrome	\$570	1(2)	\$600	DEPTH	20	51
	P60 Satin Chrome	\$580	1(2)	\$610	WIDTH	18	46
	P70 Satin Brass	\$630	1(2)	\$660	SEAT	30	76
1 1 1	P75 Antique Brass	\$700	1(2)	\$730	WEIGHT	22 lbs	
		Note:			PACK	1	
	Jpholstered seat (US)	pholstered seat (US) pictured.					
		Available in 24" seat height.					

1942 ECLIPSE ARM		CC	M	COL / COMI	COL / COMBO FABRIC		OVERALL DIMENS		
	BASE OPTIONS	PRICE \$	YDS	PRICE \$	SF		IN	CM	
	4040 BB					HEIGHT	40	102	
	1942-DB (disc swivel base)	\$1,320	2.25	\$1,420	40.5	DEPTH	21	53	
	(4.65 6.11 5.65 5.65 5.65 5.65 5.65 5.65 5					WIDTH	25	64	
	40.40 WOD					SEAT(H)	30	76	
	1942-WSB (wood wood base)	\$1,290	2.25	\$1,390	40.5	WEIGHT	66 lbs		
						PACK	1		
/ ' '								ons:	
	1	Note: Wood: Any standard wood finish. / Metal: Any standard powder coat finish. Wood swivel base (WSB) foorest: P38 Black. Add \$20 for P77 Polished Chrome or add \$40 P60 Satin Chrome.						DB (disc swivel base)	
	` ,			base (DB) has return swivels as a standard.					
	Memo samo	Available in 24" seat height. Memo sample required for approval prior to production.					P60 Satin Chrome		
	·	Wood Swivel Base (WSB) pictured. See #942 for matching chair.						\$1,520	
						P75 Antiqu	e Brass	\$1,570	

1944 PROTEGE ARM		CO	COM		COL / COMBO FABRIC		OVERALL DIMENSIONS		
	FRAME FINISH	PRICE \$	YDS	PRICE \$	SF		IN	CM	
	Any Standard Powder Coat Finish	\$1,340	2	\$1,440	36	HEIGHT	41	104	
	P60 Satin Chrome	\$1,490	2	\$1,590	36	DEPTH	22	56	
	P70 Satin Brass	\$1,540	2	\$1,640	36	WIDTH	24.5	62	
	P75 Antique Brass	\$1,590	2	\$1,690	36	SEAT(H)	30	76	
		Note:					65 lbs		
		ase (DB) has return swivels as a standard.				PACK	1		
		Available in 24" seat le required for approv		on.					
		See #944 for matchi							

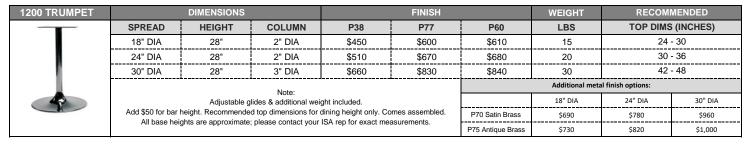


1955-DB GLOW A	1955-DB GLOW ARM		COM		COL / COMBO FABRIC		OVERALL DIMENSIONS		
	FRAME FINISH	PRICE \$	YDS	PRICE \$	SF		IN	CM	
	Any Standard Powder Coat Finish	\$1,370	2.25	\$1,470	40.5	HEIGHT	45	114	
	P60 Satin Chrome	\$1,520	2.25	\$1,620	40.5	DEPTH	24	61	
	P70 Satin Brass	\$1,570	2.25	\$1,670	40.5	WIDTH	23	58	
	P75 Antique Brass	\$1,620	2.25	\$1,720	40.5	SEAT(H)	30	76	
00		Note:				WEIGHT	63 lbs		
				ase (DB) has return swivels as a standard. Available in 24" seat height.			1		
		le required for approv		tion.					
	·	See #955 for matchi	See #955 for matching chair.						

1987 PHANTOM			COM		DL	OVERALL DIMENSIONS		ONS
	FRAME FINISH	PRICE \$	YDS	PRICE \$	SF		IN	CM
	Any Standard Powder Coat Finish	\$490	0.75	\$520	13.5	HEIGHT	30.5	77
1 11 1	P77 Polished Chrome	\$540	0.75	\$570	13.5	DEPTH	16	41
	P60 Satin Chrome	\$550	0.75	\$580	13.5	WIDTH	16	41
	P70 Satin Brass	\$590	0.75	\$620	13.5	SEAT	30.5	77
	P75 Antique Brass	\$640	0.75	\$670	13.5	WEIGHT	20 lbs	
						PACK	1	
		Note: Not available in 24" se	eat height					
		tot avallable in 2 : o	out moight.					

1990 PASADENA	CC	OM	COL / COM	BO FABRIC	OVERALL DIMENSIONS			
	FRAME FINISH	PRICE \$	YDS	PRICE \$	SF		IN	CM
						HEIGHT	42.5	108
	Any Standard Wood Finish	\$930	1.75	\$1,010	31.5	DEPTH	22	56
	Any Standard Wood Finish	\$930	1.75	\$1,010	31.5	WIDTH	21	53
						SEAT	30	76
						WEIGHT	20 lbs	
171		Note: Available in 24" sea	at height			PACK	1	
.		7.174.142.10 11.12.1 000	at noight.					

1996 CUBE	11111		COM		COL		OVERALL DIMENSIONS	
	FRAME FINISH	PRICE \$	YDS	PRICE \$	SF		IN	CM
The same of the sa	Any Standard Powder Coat Finish	\$430	1(2)	\$460	18(2)	HEIGHT	30	76
	P77 Polished Chrome	\$490	1(2)	\$520	18(2)	DEPTH	15.5	39
	P60 Satin Chrome	\$500	1(2)	\$530	18(2)	WIDTH	15.5	39
	P70 Satin Brass	\$550	1(2)	\$580	18(2)	SEAT	30	76
	P75 Antique Brass	\$620	1(2)	\$650	18(2)	WEIGHT	18 lbs	
. [.		Note: Available in 24" sea See #996 for matchi				PACK	1	



1205 ZOOM		DIMENSIONS			FINISH		WEIGHT	RECOMI	MENDED	
	SPREAD	SPREAD HEIGHT COLUMN P38 P77						TOP DIMS	(INCHES)	
	18" DIA 28" 2" DIA \$600 \$760						16	24	- 30	
	24" DIA	28"	2" DIA	\$710	\$980	20	30	- 36		
	30" DIA	28"	3" DIA	\$750	\$1,030	30	42	- 48		
						Additional metal finish options:				
	10" 9 4	24" base contains 15	Note:	se contains 18"dia top	n plata		18" DIA	24" DIA	30" DIA	
	Adjustable glides 8	additional weight inc	cluded. Base become included.	s custom if glides and	P70 Satin Brass	\$890	\$1,100	\$1,170		
				ISA rep for exact me	P75 Antique Brass	\$930	\$1,140	\$1,210		

1900 CITY	DIMENSIONS				FINISH		WEIGHT	RECOMMENDED		
26.000	SPREAD	HEIGHT	COLUMN	P38	P77	P60	LBS	TOP DIMS (INCHES)		
	17" DIA	28.5"	3" DIA	\$210	\$370	\$390	23	18 - 24		
	22" DIA	28.5"	3" DIA	\$250	\$420	\$440	35	24-32		
	30" DIA	28.5"	4" DIA	\$360	\$580	\$600	57	32-54		
		Note: Add \$50 for bar height. For veneer column, add \$220 to dining or \$260 to bar. Add \$290 for flip top mechanism.								

2000 BISTRO		DIMENSIONS		FINISH	WEIGHT	RECOMMENDED		
200	SPREAD	HEIGHT	COLUMN	P38	LBS	TOP DIMS (INCHES)		
	22" x 22"	28"	3" DIA	\$180	18	24 - 30		
III	30" x 30"	28"	4" DIA	\$260	20	36 - 54		
III	22" x 30"	28"	3" DIA	\$230	19	OBLONG		
	33" x 33"	28"	4" DIA	\$300	26	42 - 60		
	22" T	28"	3" DIA	\$160	26	OBLONG		
	Note: T leg is priced per leg.							


Add \$50 for bar height.

For veneer column, add \$220 to dining or \$260 to bar. Add \$290 for flip top mechanism.
proximate; please contact your ISA rep for exact measurements

All base heights are approximate; please contact your ISA rep for exact measurements.

2100 BULLET		DIMENSIONS			FINISH		WEIGHT	RECOMMENDED			
	SPREAD	HEIGHT	COLUMN	P38	P77	P60	LBS	TOP DIMS (INCHES)			
	18" x 18"	28"	3" DIA	\$540	\$840	\$870	17	18 - 24			
	22" x 22"	28"	3" DIA	\$570	\$870	\$880	17	24 - 30			
III.	26" x 26"	28"	3" DIA	\$590	\$880	\$920	17	30 - 36			
(A)	30" x 30"	28"	3" DIA	\$630	\$940	\$970	25	42 - 48			
	36" x 36"	28"	3" DIA	\$700	\$1,040	\$1,070	25	48 - 60			
		Note: Add \$50 for bar height. Add \$100 for flip top mechanism. Ships assembled. All base heights are approximate: please contact your ISA rep for exact measurements									

2200 DUPLEX		DIMENSIONS			FINISH		WEIGHT	RECOMMENDED			
	SPREAD	HEIGHT	COLUMN	P38	P77	P60	LBS	TOP DIMS (INCHES)			
	18" x 18"	28"	2.5" DIA	\$490	\$750	\$780	17	18 - 24			
	22" x 22"	28"	2.5" DIA	\$520	\$780	\$820	20	24 - 30			
N.	26" x 26"	28"	2.5" DIA	\$540	\$840	\$870	22	30 - 36			
N	30" x 30"	28"	2.5" DIA	\$570	\$870	\$890	25	42 - 48			
1	36" x 36"	28"	2.5" DIA	\$640	\$970	\$990	25	48 - 60			
		Note: Add \$50 for bar height. Add \$100 for flip top mechanism. Ships assembled. All base heights are approximate; please contact your ISA rep for exact measurements.									



3000 TORPEDO			SPREAD						
	FINISHES / ADD-ON	18"DIA	24"DIA	30"DIA	BAR HEIGHT(40.5")				
	P38 BLACK	\$1,290	\$1,490	\$2,490	Add \$60 list for bar height				
	P77 POLISHED CHROME	\$1,370	\$1,570	\$2,570	Add \$70 list for bar height				
	P60 BRUSHED CHROME	\$1,380	\$1,580	\$2,580	Add \$80 list for bar height				
	P70 SATIN BRASS	\$1,430	\$1,650	\$2,630	Add \$80 list for bar height				
	P75 ANTIQUE BRASS	\$1,470	\$1,690	\$2,670	Add \$80 list for bar height				
	FOR ACCENT RING IN POWDER COAT	\$1,490	\$1,690	\$2,690					
	FOR ACCENT RING IN PLATTED FINISHES	\$1,550	\$1,750	\$2,750					
10000 ± 30000	COLUMN SIZES	4"DIA	4"DIA	5"DIA					
	HEIGHT	27.5"	27.5"	27.5"					
	WEIGHTS (LBS)	57	89	151					
	RECOMMENDED TOP SIZES	24-30	30-36	42-54					
	Note: Base made in 5 solid welded pieces. Lower column: 4"/ Upper column: 2" For 30" spread only: lower column is 5" diameter, upper is 3" diameter All base heights are approximate: please contact your ISA rep for exact measurements.								

3800 POST LEG	DIMENSIONS				FINISH		WEIGHT	RECOMMENDED		
	SPREAD	HEIGHT	COLUMN	P38	P77	P60	LBS	TOP DIMS (INCHES)		
	N/A	28"	2" DIA	\$205	\$225	\$235	4	OBLONG		
	N/A	28"	3" DIA	\$215	\$250	\$260	5	OBLONG		
	N/A	28"	4" DIA	\$290	\$330	\$345	6	OBLONG		
	N/A	28"	6" DIA	\$460	\$500	\$520	6	OBLONG		
U		Note: Add \$40 for bar height. Post leg is priced per leg. Adjustable glide included. All base heights are approximate; please contact your ISA rep for exact measurements.								

4000 DISC		DIMENSIONS			FINISH		WEIGHT	RECOMMENDED		
FLOOR MOUNTED	SPREAD	HEIGHT	COLUMN	P38	P77	P60	LBS	TOP DIMS (INCHES)		
T	10" DIA	28"	3" DIA	\$330	\$350	\$360	10	OBLONG		
		Note: Add \$100 for bar height. Floor mounting attachment hardware supplied by others. Ships assembled. All base heights are approximate; please contact your ISA rep for exact measurements.								

4100 DISC			SPREAD					
	FINISHES / ADD-ON	18"DIA	24"DIA	30"DIA	BAR HEIGHT (40.5")			
	P38 BLACK	\$490	\$630	\$810	Add \$50 list for bar height			
	P77 POLISHED CHROME	\$570	\$710	\$930	Add \$60 list for bar height			
	P60 BRUSHED CHROME	\$580	\$720	\$940	Add \$70 list for bar height			
	P70 SATIN BRASS	\$630	\$790	\$1,030	Add \$70 list for bar height			
	P75 ANTIQUE BRASS	\$670	\$830	\$1,070	Add \$70 list for bar height			
	FULL OR PARTIAL WOOD VENEER		Add \$22	0 list for dining or \$260	list for bar, base on metal finish			
	FOR 3" DIA TWO-TONE METAL COLUMN	\$830	\$990	\$1,230	Add \$440 list for bar height			
V 	FOR 4" DIA TWO-TONE METAL COLUMN	\$930	\$1,090	\$1,330	Add \$490 list for bar height			
	FOR ACCENT RING IN POWDER COAT	\$690	\$830	\$1,010				
	FOR ACCENT RING IN PLATTED FINISHES	\$750	\$920	\$1,070				
	COLUMN SIZES	3"DIA	3"DIA	4"DIA				
	HEIGHT	27.5"	27.5"	27.5"				
	WEIGHTS (LBS)	46	76	146				
	RECOMMENDED TOP SIZES	24-30	30-36	42-54				
	Note: Add \$290 for flip top mechanism. Two tone or partial veneer: Lower metal portion: 10"H from the floor (on dining, counter or bar height) All base heights are approximate: please contact your ISA rep for exact measurements.							

4300 SUPREME			SPREAD					
	FINISHES / ADD-ON	18"DIA	24"DIA	30"DIA	BAR HEIGHT (40.5")			
	P38 BLACK	\$590	\$720	\$910	Add \$50 list for bar height			
	P77 POLISHED CHROME	\$600	\$740	\$970	Add \$60 list for bar height			
	P60 BRUSHED CHROME	\$610	\$750	\$980	Add \$70 list for bar height			
	P70 SATIN BRASS	\$660	\$820	\$1,070	Add \$70 list for bar height			
	P75 ANTIQUE BRASS	\$700	\$860	\$1,110	Add \$70 list for bar height			
	FULL OR PARTIAL WOOD VENEER		Add \$22	0 list for dining or \$260 list f	or bar, base on metal finish			
•	FOR 3" DIA TWO-TONE METAL COLUMN	\$860	\$1,020	\$1,270	Add \$440 list for bar height			
	FOR 4" DIA TWO-TONE METAL COLUMN	\$960	\$1,120	\$1,370	Add \$490 list for bar height			
	FOR ACCENT RING IN POWDER COAT	\$790	\$920	\$1,110				
	FOR ACCENT RING IN PLATTED FINISHES	\$850	\$980	\$1,170				
	COLUMN SIZES	2.5"DIA	3"DIA	4"DIA				
	HEIGHT	27.5"	27.5"	27.5"				
	WEIGHTS (LBS)	57	89	151				
	RECOMMENDED TOP SIZES	24-30	30-36	42-54				
	Note: Add \$290 for flip top mechanism. Two tone or partial veneer: Lower metal portion: 10"H from the floor (on dining, counter or bar height) All base heights are approximate: please contact your ISA rep for exact measurements.							

4500 SUPREME II	00 SUPREME II DIMENSIONS			FINISH			WEIGHT	RECOMMENDED	
	SPREAD	HEIGHT	COLUMN	*P38	**P77	***P60	LBS	TOP DIMS (INCHES)	
	14" x 23"	27.5"	2" DIA	\$1,310	\$1,640	\$1,670	25	24 x 36	
	14" x 30"	27.5"	2" DIA	\$1,350	\$1,670	\$1,720	45	24 x 42	
	14" x 36"	27.5"	2" DIA	\$1,400	\$1,720	\$1,760	55	24 x 54	
1000 1000 AV	18" x 30"	27.5"	2.5" DIA	\$1,400	\$1,720	\$1,760	55	30 x 48	
	18" x 36"	27.5"	2.5" DIA	\$1,430	\$1,760	\$1,800	60	30 x 54	
	18" x 42"	27.5"	2.5" DIA	\$1,470	\$1,800	\$1,840	70	30 x 66	
	18" x 47"	27.5"	2.5" DIA	\$1,510	\$1,840	\$1,880	80	30 x 72	
	23" x 36"	27.5"	3" DIA	\$1,600	\$1,920	\$1,960	74	36 x 54	
	23" x 47"	27.5"	3" DIA	\$1,960	\$2,280	\$2,370	90	36 x 72	
	30" x 42"	27.5"	3" DIA	\$1,960	\$2,280	\$2,370	90	42 x 60	
	30" x 47"	27.5"	3" DIA	\$2,010	\$2,370	\$2,450	100	42 x 72	
	36" x 42"	27.5"	3" DIA	\$2,010	\$2,370	\$2,450	100	48 x 60	
	36" x 47"	27.5"	3" DIA	\$2,080	\$2,420	\$2,490	110	48 x 72	
	Add for bar height (40.5"): *\$1100 / ** \$120 / *** \$140. For full/ partial veneer column, add \$240 to dining or \$320 to bar. Ships assembled. For 3" DIA two-tone base, add \$400 list to dining or \$600 to bar, on P70 satin brass price. For 4" DIA two-tone base, add \$600 list to dining or \$700 to bar, on P70 satin brass price. Add \$580 for flip top mechanism. Two tone or partial veneer: Lower metal portion: 10"H from the floor (on dining, counter or bar height) All base heights are approximate: please contact your ISA rep for exact measurements.								



		DIMENSIONS			FINISH		WEIGHT	RECOMMENDED
	SPREAD	HEIGHT	COLUMN	P38	P77	P60	LBS	TOP DIMS (INCHES)
	18" DIA	28"	2" DIA	\$1,170	\$1,700	\$1,760	32	18 - 30
ĺ	22" DIA	28"	2.5" DIA	\$1,220	\$1,770	\$1,820	38	30 - 36
ĺ	24" DIA	28"	2.5" DIA	\$1,260	\$1,820	\$1,860	42	34 - 38
ĺ	30" DIA	28"	3" DIA	\$1,490	\$2,160	\$2,240	55	42 - 60
ĺ	36" DIA	28"	4" DIA	\$1,870	\$2,700	\$2,810	75	48 - 60

Note:
Add \$60 for bar height. Ships assembled.
All base heights are approximate; please contact your ISA rep for exact measurements.



	DIMENSIONS			FINISH		WEIGHT	RECOMMENDED
SPREAD	HEIGHT	COLUMN	P38	P77	P60	LBS	TOP DIMS (INCHES)
18" x 18"	28"	2.5" DIA	\$1,210	\$1,770	\$1,940	35	18 - 30
24" x 24"	28"	2.5" DIA	\$1,260	\$1,850	\$2,000	45	30 - 38
30" x 30"	28"	3" DIA	\$1,290	\$1,880	\$2,040	55	42 - 60
36" x 36"	28"	3" DIA	\$1,310	\$1,910	\$2,060	65	60 - 72

Add \$60 for bar height. Ships assembled.

All base heights are approximate; please contact your ISA rep for exact measurements.



SPREAD	HEIGHT	COLUMN	*P38	**P77	***P60	LBS	TOP DIMS	(INCHES)	
18" x 18"	28"	3" DIA	3" DIA \$460 \$620		\$630	15	24	- 30	
24" x 24"	28"	3" DIA	\$530	\$710	\$720	19.5	30	- 36	
30" x 30"	28"	4" DIA	\$630	\$840	\$850	26	42 -54		
		Note:				Additional meta	I finish options:		
For full/ p	Add for ba artial veneer column,	r height: * \$50 / ** \$6		ccomblad		18" DIA	24" DIA	30" DIA	
For 3" DIA tw	vo-tone base, add \$20 vo-tone base, add \$30	00 list to dining or \$30 00 list to dining or \$35	00 to bar, on P70 sation of to bar, on P70 sation	P70 Satin Brass	\$570	\$670	\$800		
	Add \$	290 for flip top mecha	ariisiii.					 	

P75 Antique Brass

\$610

\$710

\$840

6300 DART T	DIMENSIONS			FINISH			WEIGHT	RECOMMENDED
	SPREAD	HEIGHT	COLUMN	*P38	**P77	***P60	LBS	TOP DIMS (INCHES)
	18" T	28"	3" DIA	\$300	\$400	\$410	10	OBLONG
	24" T	28"	3" DIA	\$330	\$450	\$460	12	OBLONG
	30" T	28"	3" DIA	\$360	\$500	\$510	16	OBLONG
			All base hei	Add \$	Note: r height: * \$50 / ** \$6 290 for flip top mecha; ; please contact your		asurements.	

Two tone or partial veneer: Lower metal portion: 10"H from the floor (on dining, counter or bar height)
All base heights are approximate; please contact your ISA rep for exact measurements.

7800 MIKOS		DIMENSIONS		FINISH			WEIGHT	RECOMMENDED
484407	SPREAD	HEIGHT	COLUMN	*P38	**P77	**P60	LBS	TOP DIMS (INCHES)
	18" DIA	27.5"	3" DIA	\$280	\$430	\$450	38	22 - 30
	24" DIA	27.5"	3" DIA	\$400	\$590	\$610	45	30 - 36
				For veneer colur Add \$ Refer to	Note: ar height (40.5"): * \$5 mn, add \$220 to dinin 290 for flip top mecha b #4100 Disc for large	g or \$260 to bar. anism.		

8000 NAPA		DIMENSIONS			FINISH			RECOMMENDED		
-	SPREAD	HEIGHT	COLUMN	*P38	**P77	**P60	LBS	TOP DIMS (INCHES)		
	18" x18"	27.5"	3" DIA	\$400	\$550	\$570	40	22 - 30		
	24" x 24"	27.5"	3" DIA	\$520	\$720	\$740	60	30 - 36		
		Note: Add for bar height (40.5"): * \$50 / ** \$70. For yeaper column, add \$220 to dising or \$260 to bar.								

For veneer column, add \$220 to dining or \$260 to bar.
Add \$290 for flip top mechanism.
Refer to #4300 Supreme for larger sizes.
All base heights are approximate; please contact your ISA rep for exact measurements.

8200 BRAZIL		DIMENSIONS			FINISH		WEIGHT	RECOMMENDED	
	SPREAD	HEIGHT	COLUMN	P38	P77	P60	LBS	TOP DIMS (INCHES)	
	18" DIA	28"	N/A	\$1,650	\$2,180	\$2,190	25	18 - 30	
	22" DIA	28"	N/A	\$1,700	\$2,250	\$2,260	30	32 - 34	
	24" DIA	28"	N/A	\$1,760	\$2,310	\$2,320	35	30 - 36	
	30" DIA	28"	N/A	\$1,950	\$2,600	\$2,610	45	42 - 54	
	36" DIA	28"	N/A	\$2,370	\$3,240	\$3,250	55	60 - 72	
	Note: Add \$200 for bar height. Ships assembled. All base heights are approximate; please contact your ISA rep for exact measurements.								

9106 TERRACE	DIMENSIONS			METAL FINISH	WEIGHT	RECOMMENDED			
	SPREAD	HEIGHT	COLUMN	P38 BLACK POWDER COAT	LBS	TOP DIMS (INCHES)			
	18" DIA	28.5"	3" x 3"	\$660	35	18 - 30			
	24" DIA 28.5" 3" x 3"		\$750	50	30 - 36				
	18" x 18" 28.5" 3" x 3"		3" x 3"	\$730	35	18 - 30			
	24" x 24"	28.5"	3" x 3"	\$830	50	30 - 36			
	Note: Solid wood column in any standard wood finish. Dining height only. All base heights are approximate; please contact your ISA rep for exact measurements.								

9200 YOYO	DIMENSIONS			FINISH			WEIGHT	RECOMMENDED		
	SPREAD	HEIGHT	COLUMN	P38	P77	P60	LBS	TOP DIMS (INCHES)		
	19" DIA	29.5" / 42"	2.5"-3.5" DIA	\$1,550	\$1,550	\$1,290	60	24 - 30		
		Note: Pneumatic gas lift. Top sold seperately. All base heights are approximate; please contact your ISA rep for exact measurements.								

9300 OAKLEY		DIMENSIONS		FINISH			WEIGHT	RECOMMENDED	
	SPREAD	HEIGHT	COLUMN	P38	P77	P60	LBS	TOP DIMS (INCHES)	
	30" DIA	28"	8" DIA	\$1,700	\$2,000	\$2,100	105	48 - 60	
					Additional metal finish options:				
			Note: Dining height only.					30" DIA	
	All base hei	ghts are approximate	; please contact your	ISA rep for exact me	asurements.	P70 Satin Brass	\$2,200		
					P75 Antique Brass	\$2,300			

ODDS & ENDS

808 CHAIR DOLLY				OVE	RALL DIMENSIC	NS
0	FRAME FINISH	PRICE \$	YDS		IN	CM
			0.5	HEIGHT	47	119
	P38 Black Powder Coat \$490	\$400		DEPTH	32	81
		\$ 4 90		WIDTH	23	58
			WEIGHT	20 lbs		
US	Note:		PACK	1		

809 CHAIR CART			OVERALL DIMENSIONS		
	FRAME FINISH	PRICE \$		IN	CM
	P38 Black Powder Coat \$270	\$270	HEIGHT	12	30
			DEPTH	22.5	57
			WIDTH	19.5	50
		WEIGHT	18 lbs		
	Note:		PACK	2	

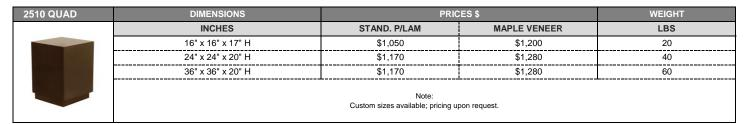
2410 NOMAD			
	DIMENSIONS (INCHES)	PRICE \$	WEIGHT (LBS)
I	15" DIA x 18" H	\$900	20
		Note: Any standard wood finish. Ayous wood species.	

2420 NOMAD			
_	DIMENSIONS (INCHES)	PRICE \$	WEIGHT (LBS)
	15" DIA x 18" H	\$900	20
		Note: Any standard wood finish. Ayous wood species.	

2430 NOMAD			
	DIMENSIONS (INCHES)	PRICE \$	WEIGHT (LBS)
I	15" DIA x 18" H	\$900	20
		Note: Any standard wood finish. Ayous wood species.	

2440 NOMAD			
	DIMENSIONS (INCHES)	PRICE \$	WEIGHT (LBS)
	15" DIA x 18" H	\$900	20
		Note: Finished in any ISA standard wood stain. Ayous wood species.	

ODDS & ENDS



2520 DRUM	DIMENSIONS	PRICES \$		WEIGHT
	INCHES	STAND. P/LAM	MAPLE VENEER	LBS
	16" DIA x 17" H	\$1,370	\$1,450	25
	24" DIA x 20" H	\$1,400	\$1,490	35
	36" DIA x 20" H	\$1,980	\$2,140	55
		Note: Custom sizes available; pricing u	pon request.	

2700 ROUNDABOUT	DIMENSIONS	PRICES \$		WEIGHT
	INCHES	STAND. P/LAM	MAPLE VENEER	LBS
	24" DIA x 17" H	\$1,370	\$1,490	35
	36" DIA x 17" H	\$1,770	\$1,890	55
		Note: Custom sizes available; pricing u	pon request.	

2800 MERIDIAN	DIMENSIONS	PRICES \$		WEIGHT
	INCHES	STAND. P/LAM	MAPLE VENEER	LBS
	18" x 18" x 20" H	\$1,270	\$1,400	30
	24" x 24" x 20" H	\$1,310	\$1,440	45
	18" x 36" x 17" H	\$1,670	\$1,780	60
		Note: Custom sizes available; pricing u	upon request.	